

SECTION 52 BUDGET STATEMENT 2008/09

LAMBETH SCHOOLS FINANCE

	Pages
Part A: Section 52 Budget Statement 2008 - 2011	3 - 125
Part B: Fair Funding: Resource Allocation Formula 2008 - 2011	126- 143
Part C: Section 48 Scheme for Financing Schools 2008 - 2011	144 - 195

PART A



Section 52 Budget Statement 2008/2009

Introduction

1. Introduction

Under Section 52 of the School Standards and Framework Act 1998 all and subsequent regulations, every Local Authority (LA) is required to prepare, before the beginning of each financial year a budget statement for that year. This document is the 2008/2009 Section 52 Budget Statement for Lambeth Children and Young People's Service.

The purpose of the statement is to provide information on the Authority's planned spending for 2008/2009 and illustrates:

- How much the LA intends to spend on the local authority Budget outside the Schools Block;
- How much the LA is proposing to retain centrally within the Schools Block for school services;
- How the local formula is working to produce budget shares for each school in the LA's area.

The presentation of the Section 52 tables for 2008/09 is formatted in accordance with the 2004 Regulations and complies with Department for Education and Skills prescribed regulations and guidance.

From 2008, schools will have multiple year budgets, enabling them to plan further ahead, to take better long term decisions, to use their budgets more efficiently and strategically over a number of financial periods. Therefore, this booklet also contains provisional budget details for 2009/10 and 2010/2011.

2. Format of the Statement

Budget statements must be presented in seven parts for the prescribed period in the order specified:

The Schools Budget Summary Table:

This provides an account of the main sources of funding available to LAs for their schools and any additional funding provided by the LA.

Table 1 - LA level information:

This table provides an overall picture of the funding being allocated direct to schools, the amount being spent on education centrally and the amount being spent on children's services provision.

Early Years Table:

This is a new table which provides details of the LAs planned expenditure of how the free entitlement for early education for 3 & 4 year old funding is allocated.

This table provides a breakdown of the LA's planned expenditure on its Youth Service.

Central Expenditure Limit Annex:

This table is designed to demonstrate that the LA is complying with the limit on increases in central expenditure within the Schools Budget.

Table 2 – School level information summary:

This table is linked to Table 3. It summarises the main formula funding elements and lists the budget share and the per pupil or place share in each school.

<u>Table 3 – Detailed School level information:</u>

This table shows in detail how the LA's formula (described in Table 4) has been applied to each school to calculate its budget share, including all the relevant factors and lump sums, and the numbers of pupils in each school year used to allocate pupil-led funding.

<u>Table 4 – Funding Factors Methodology:</u>

The LA is required to set out the detail of every formula factor. Each school must be able to relate its own budget share back to the items set out in this part. The LA must therefore include a complete list of all the factors and values in their formula and details of the funds allocated across all schools according to each factor.

3. Definitions

The Dedicated Schools Grant will provide for the same items that were previously resourced through the Schools Formula Spending Share within the local government finance system, and covered by the Schools Budgets set by local councils.

The Schools Budget consists of:

- · delegated budgets allocated to individual schools, and
- a budget for other provision for pupils which local authorities fund centrally, such as some Special Educational Needs provision and Pupil Referral Units.

The DSG will therefore provide the funding for the Schools Budget and all of the DSG will need to be spent on the Schools Budget.

4. Contacts

If you require further information relating to this statement, please contact:-

Charlene Braithwaite 020 7926 9733

2008-2011 Section 52 Budget Statement

The Schools Budget Summary Table

Year	2008-09 to 2010-11	LEA Name	Lambeth	LEA No.	208	Email Address	Dkomolafe@lambeth.gov.uk
Contact	D Komolafe	TEL.	020 7926 9732	Version No.	1	Completion Date	02/04/2008

This table provides an account of the main sources of funding available to LEAs to support their Schools Budget, including any additional funding provided by the authority.

	2008-09 (a)	2009-10 (b)	2010-11 (c)
Dedicated Schools Grant - LEA's estimate of pupil numbers	28,789	29,218	29,585
2. Dedicated Schools Grant - Guaranteed Unit of Funding Per Pupil	5,848	6,075	6,337
3.a Estimated Dedicated Schools Grant	168,368,436	177,506,947	187,473,340
3.b Academy :Estimated Recoupment from Dedicated Schools Grant (Please show any recoupment from DSG as a negative)	0	0	0
3.c Dedicated Schools Grant, amount brought forward	4,456,000	3,351,676	2,693,026
4. School Standards Grants - including Personalisation	6,689,239	6,966,980	7,216,033
5. School Development Grant	11,114,624	11,354,787	11,372,355
6. Other Standards Fund Grants	8,746,690	9,348,766	9,652,459
7. LSC funding	5,299,403	5,303,146	5,306,967
8. LEA additional contribution	0	0	0
9. Total funding supporting the Schools Budget (lines 3 to 8)	204,674,391	213,832,302	223,714,181
SBS Table Notes Note that the information you provide in this section will be taken into account when The Authority is carrying forward a balance of DSG in line with prudent accounting principle/deficit of DSG is only confirmed when the final DSG Allocation is confirmed in June.			

2008/2009 Section 52 Budget Statement

Table 1

LA Level Information

TABLE 1: FUNDING PERIOD 1(2008-09)

Children, Schools and Families Financial Data Collection Table 1 - Local Authority Information

Year	2008-09	LEA Name	Lambeth	LEA No.	208	Email Address	dkomolafe@lambeth.gov.ul
Contact	D Komolafe	TEL.	020 7926 9732	Version No.	1	Completion Date	02/04/2008

1 SCHOOLS BUDGET	Nursery (a)	Primary (b)	Secondary (c)	Special (d)	Gross (e)	Income (f)	Net (g)
1.0.1 Individual Schools Budget	3,055,309	90,365,337	48,370,820	8,612,578	150,404,044		150,404,044
1.0.2 School Standards Grant - Maintained Schools	103,193	3,037,844	1,270,470	202,753	4,614,260	4,614,260	0
1.0.3 School Standards Grant - Pupil Referral Units	0	15,132	37,804	0	52,936	52,936	0
1.0.4 School Standards Grant (Personalisation) - Maintained Schools		869,453	1,120,072	27,310	2,016,835	2,016,835	0
1.0.5 School Standards Grant (Personalisation) - Pupil Referral Units		1,736	3,472	0	5,208	5,208	0
1.0.6 School Development Grant	97,964	3,931,397	5,222,260	113,191	9,364,812	9,364,812	0
1.0.7 Other Standards Fund Allocation - Devolved	86,950	2,763,936	849,320	89,826	3,790,032	3,790,032	0
1.0.8 Threshold and Performance Pay - Devolved	0	0	0	0	0		0
1.0.9 Expenditure for Education of Children under 5s in Private, voluntary/ independent settings	3,300,000				3,300,000	0	3,300,000
1.1.1 Support for schools in financial difficulty	0	0	0	0	0	0	
1.1.2 School-specific contingencies	15,151	1,083,636	331,759	19,453	1,450,000	0	1,450,000
				· · · · · ·			
1.2.1 Provision for pupils with SEN (including assigned resources)	0	0	0	1,124,843	1,124,843	0	1,124,843
1.2.2 Provision for pupils with SEN, provision not included in line 1.2.1	0	0	0	0	0	0	0
1.2.3 Support for inclusion	7,510	419,830	173,772	10,930	612,042	125,000	487,042
1.2.4 Fees for pupils at independent special schools & abroad	0	0	0	3,645,156	3,645,156	0	3,645,156
1.2.5 SEN transport	0	0	0	0	0	0	0
1.2.6 Fees to independent schools for pupils without SEN	0	0	0	0	0	0	0
1.2.7 Inter-authority recoupment	0	0	0	4,765,815	4,765,815	1,400,000	3,365,815
1.2.8 Contribution to combined budgets	7,285	400,840	159,521	9,354	577,000	0	577,000

1.3.1	Pupil	Referral	Units
-------	-------	----------	-------

- 1.3.2 Behaviour Support Services
- 1.3.3 Education out of school
- 1.3.4 14 16 More practical learning options
- 1.3.5 Central expenditure on Education of Children under 5s
- 1.4.1 School Meals nursery, primary and special schools
- 1.4.2 Free School Meals eligibility
- 1.4.3 Milk
- 1.4.4 School Kitchens repair and maintenance
- 1.5.1 Insurance
- 1.5.2 Museum and Library Services
- 1.5.3 School admissions
- 1.5.4 Licences/subscriptions
- 1.5.5 Miscellaneous (not more than 0.1% total net SB)
- 1.5.6 Servicing of schools forums
- 1.5.7 Staff costs supply cover (not sickness)
- 1.5.8 Supply cover long term sickness
- 1.5.9 Termination of Employment Costs
- 1.6.1 School Development Grant Non-Devolved
- 1.6.2 Other Standards Fund Allocation Non-Devolved
- 1.6.3 Other Specific Grants
- 1.6.4 Performance Reward Grant
- 1.7.1 Capital Expenditure from Revenue (CERA) (Schools)
- 1.7.2 Prudential borrowing costs

1.8.1 TOTAL SCHOOLS BUDGET

2 OTHER EDUCATION AND COMMUNITY BUDGET

SPECIAL EDUCATION

- 2.0.1 Educational Psychology Service
- 2.0.2 SEN administration, assessment and co-ordination
- 2.0.3 Therapies and other Health Related Services
- 2.0.4 Parent partnership, guidance and information
- 2.0.5 Monitoring of SEN provision
- 2.0.6 Total Special Education

0	1,114,226	3,682,872	0	4,797,098	0	4,797,098
9,499	0	226,265	14,236	250,000	0	250,000
0	0	0	0	0	0	0
		0	0	0	0	0
16,519,734				16,519,734	12,619,734	3,900,000
92,217	4,111,851		105,145	4,309,213	3,237,043	1,072,170
0	0	0	0	0	0	0
4,554	86,535		0	91,089	80,219	10,870
3,888	173,345		4,433	181,666	0	181,666
0	0	0	0	0	0	0
0	0	0	0	0	0	0
2,655	138,478	61,455	3,871	206,459	0	206,459
0	0	0	0	0	0	0
0	0	0	0	0	0	0
0	0	0	0	0	0	0
0	0	0	0	0	0	0
0	0	0	0	0	0	0
0	0	0	0	0	0	0
22,093	1,215,589	483,764	28,366	1,749,812	1,749,812	0
62,583	3,443,375	1,370,348	80,351	4,956,658	4,956,658	0
4,792	194,977	117,043	12,245	329,058	329,058	0
0	0	0	0	0		0
		0				
0	0	0	0	0	0	0
0	U	0	0	U	0	0
23 395 378	113,367,519	63,481,017	18 869 856	219,113,770	44 341 607	174,772,163
20,090,070	110,007,019	00,401,017	10,009,000	213,113,770	77,041,007	174,772,103

1,107,862	454,992	652,870
128,930	0	128,930
82,545	0	82,545
48,332	0	48,332
340,510	0	340,510
1,708,179	454,992	1,253,187

2.1.1	Excluded	sligug

2.1.2 Pupil suppo

- 2.1.3 Home to school transport: SEN transport expenditure
- 2.1.4 Home to school transport: other home to school transport expenditure
- 2.1.5 Home to college transport: SEN transport expenditure
- 2.1.6 Home to college transport: other home to college transport expenditure
- 2.1.7 Education Welfare Service
- 2.1.8 School improvement
- 2.1.9 Total Learner Support

ACCESS

- 2.2.1 Asset management education
- 2.2.2 Supply of school places
- 2.2.3 Music Services (not Standards Fund supported)
- 2.2.4 Visual and Performing Arts (other than music)
- 2.3.1 Outdoor Education including Environmental and Field Studies (not sports)
- 2.3.2 Total Access

3 YOUTH AND COMMUNITY

- 3.0.1 Youth Service
- 3.0.2 Adult and Community learning
- 3.0.3 Connexions
- 3.0.4 Discretionary Awards
- 3.0.5 Student Support under new Arrangements and Mandatory Awards
- 3.0.6 Capital Expenditure from Revenue (CERA) (Youth & Community)
- 3.0.7 Total Youth and Community

4 YOUTH JUSTICE

- 4.0.1 Secure Accomodation (youth justice)
- 4.0.2 Youth Offender Teams
- 4.0.3 Other Youth Justice Services
- 4.0.4 Total Youth Justice

	188,904	88,904	100,000
0 0 0 0	0	0	0
0 0 0 3,235,828	3,235,828	0	3,235,828
0 0 0 0	0	0	0
	0	0	0
	71,750	0	71,750
	294,938	0	294,938
	3,134,479	560,120	2,574,359
	6,925,899	649,024	6,276,875
•			
	746,707	75,528	671,179
	34,621	0	34,621
	0	0	0
	0	0	0
	0	0	0
	781,328	75,528	705,800
	2,655,278	0	2,655,278
	0	0	0
	2,439,164	2,439,164	0
	0	0	0
	0	0	0
	440,103	47,799	392,304
	5,534,545	2,486,963	3,047,582
1	131,200	131,200	0
	131,200	131,200	U

1,275,650

1,275,650

1,897,937

2,029,137

3,173,587

3,304,787

5 CHILDREN'S AND YOUNG PEOPLE'S SERVICES

Children Looked After

_	\sim	4 1	:	-1 -	4	: - 1		
							l ca	

- 5.0.2 Fostering services
- 5.0.3 Other children looked after services
- 5.0.4 Secure accommodation (welfare)
- 5.0.5 Short breaks (respite) for looked after disabled children
- 5.0.6 Children placed with family and friends
- 5.0.7 Advocacy services for children looked after
- 5.0.8 Education of looked after children
- 5.0.9 Leaving care support services

5.0.10 Total Children Looked After

Children and Young People's Safety

- 5.1.1 Child death review processes
- 5.1.2 Preventative services (formerly the children's fund)
- 5.1.3 LA functions in relation to child protection
- 5.1.4 Local safeguarding childrens board

5.1.5 Total Children and Young People's Safety

Family Support Services

- 5.2.1 Direct payments
- 5.2.2 Short breaks (respite) for disabled children
- 5.2.3 Home care services
- 5.2.4 Equipment and adaptations
- 5.2.5 Other family support services
- 5.2.6 Substance misuse services (Drugs, Alcohol and Volatile substances)
- 5.2.7 Contribution to health care of individual children
- 5.2.8 Teenage pregnancy services
- 5.2.9 Total Family Support Services

Asylum seekers

- 5.3.1 Asylum seeker services children
- 5.3.2 Unaccompanied asylum children
- 5.3.3 Accommodation
- 5.3.4 Assessment and care management

5.3.5 Total Asylum Seekers

	11,027,895	836,810	10,191,085
	17,005,745	1,179,516	15,826,229
	662,471	0	662,471
	616,095	0	616,095
	278,656	0	278,656
	939,245	420,151	519,094
	0	0	0
758 41,682 16,587 973	60,000	60,000	0
	1,104,035	0	1,104,035
	31,694,142	2,496,477	29,197,665

94,000	94,000	0
1,547,303	1,026,000	521,303
1,727,967	0	1,727,967
63,000	63,000	0
3,432,270	1,183,000	2,249,270

326,663	0	326,663
295,172	0	295,172
581,175	0	581,175
175,000	0	175,000
1,193,127	0	1,193,127
43,000	0	43,000
1,219,000	1,219,000	0
337,000	337,000	0
4,170,137	1,556,000	2,614,137

0	0	0
0	0	0
1,095,438	790,000	305,438
1,049,358	0	1,049,358
2,144,796	790,000	1,354,796

Other Children's and Families Services			
5.4.1 Adoption services	1,520,035	392,689	1,127,346
5.4.2 Special guardianship support	306,000	101,000	205,000
5.4.3 Other children's and families services	2,487,056	326,364	2,160,692
5.4.4 Total Other Children's and Families Services	4,313,091	820,053	3,493,038
Children's Services Strategy	0	0	0
5.5.1 Children's and young people's plan	36,547	0	36,547
5.5.2 Children's workforce development strategy	323,893	0	323,893
5.5.3 Partnership costs	929,173	729,173	200,000
5.5.4 Central commissioning function	412,415	0	412,415
5.5.5 Commissioning and social work	6,416,329	1,019,876	5,396,453
5.5.6 Total Children's Services Strategy	8,118,357	1,749,049	6,369,308
5.6.1 Capital Expenditure from Revenue (CERA) (Children's and young people's services)	0	0	0
6 LOCAL AUTHORITY EDUCATION FUNCTIONS			
6.0.1 Statutory /Regulatory Duties	2,952,047	989,191	1,962,856
6.0.2 Premature Retirement Costs / Redundancy Costs	508,625	0	508,625
6.0.3 Existing Early Retirement Costs (commitments entered into by 31/3/99)	1,227,390	0	1,227,390
6.0.4 Residual Pension Liability (eg FE, Careers Service, etc.)	0	0	0
6.0.5 Joint use arrangements	0	0	0
6.0.6 Insurance	250,000	0	250,000
6.0.7 Monitoring national curriculum Assessment	147,935	8,600	139,335
6.0.8 Total Local Authority Education Functions	5,085,997	997,791	4,088,206
SPECIFIC GRANTS AND SPECIFIC FORMULA GRANTS			
6.1.1 School Development Grant - non-devolved	372,498	372,498	0
6.1.2 Other Standards Fund Allocation - non-devolved	0	0	0
6.1.3 Other Specific Grant	0	0	0
6.1.4 Total Specific Grants	372,498	372,498	0
6.2.1 Capital Expenditure from Revenue (CERA) (LA Education Functions)	0	0	0

7.1.1 Total Schools Budget, Special Education, Learner Support, Access and Youth and Commu (Lines 1.8.1 + 2.0.6 + 2.1.9 + 2.3.2 + 3.0.7)	ınity Budget (Inc	uding CERA)			234,063,721	48,008,114	186,055,607
7.1.2 Total Youth Justice, Children and Young People's Services Budget (including CERA) (lines + 5.3.5 + 5.4.4 + 5.5.6 + 5.6.1)	s 4.0.4 + 5.0.10 +	5.1.5 + 5.2.9			57,177,580	10,623,716	46,553,864
7.1.3 Total LA Education Functions Budget (Including CERA) plus (Lines 6.0.8 + 6.1.4 + 6.2.1)					5,458,495	1,370,289	4,088,206
8 TOTAL EDUCATION, COMMUNITY, YOUTH JUSTICE, CHILDREN AND YOUNG PEOPLE'S S AUTHORITY EDUCATION FUNCTIONS BUDGET (lines 7.1.1 + 7.1.2 + 7.1.3)	ERVICES AND L	OCAL			296,699,796	60,002,119	236,697,677
9 Capital Expenditure (excl.CERA)	103,048	1,505,826	537,965	178,306	2,325,145	2,325,145	0
MEMORANDUM ITEMS 10 Expenditure covered by LSC Grant - Include below the part of the expenditure recorded in is supported by the Learning and Skills Council.	individual lines i	n the Schools k	oudget that				
10a.1 SIXTH FORM - Allocation from LSC for 16+ funding for secondary schools (included in expenditu	re 1.0.1 column (c))	4,479,833		4,479,833	4,479,833	0
10a.2 SIXTH FORM - Allocation from LSC for 16+ funding for special schools (included in expenditure (d))	.0.1 column	L	,,,,	0	0	0	0
10b.1 Sixth form element included at 1.2.1 above for pupils with SEN (including assigned resources)		ſ	0	641,331	641,331	641,331	
10b.2 Sixth form element included at 1.2.2 above for pupils with SEN, provision not included in line 1.2.1		-	0	041,331	041,551	041,331	
10b.3 Sixth form element included at 1.2.4 above for pupils at independent special schools and abroad		-	0	0	0	0	0
10b.4 Sixth form element included at 1.2.6 above for pupils at independent schools (without SEN)		-	0	0	0	0	0
		L	0	0	0	0	0
10c.1 LSC Threshold and Performance Pay Costs (included in expenditure at 1.0.1 columns c and d)			178,239	0	178,239	178,239	0
10c.2 LSC Threshold and Performance Pay Costs (Devolved) (included in expenditure at 1.0.8 columns	c and d)		0	0	0	0	0

TABLE 1 NOTES

Note that the information you provide in this section will be taken into account when returned to DCSF.

Based on curremt estimates and prudent accounting principles Schools Block Table 1 comprises as below:

LSC Schools £4,658,072 LSC CRI £641,331 Total LSC £5,299,403

DSG Schools £147,195,972
DSG CRI £22,276,788
DSG Total £169,472,760

Total Schools Block

Table 1 £174,772,163

EARLY YEARS ANNEX: FUNDING PERIOD 1 (2008-09)

Children, Schools and Families Financial Data Collection Annex to Table 1: Early Years Expenditure

Year	2008-09	LEA Name	Lambeth	LEA No.	208	E-Mail Address	dkomolafe@lambe th.gov.uk
Contact	D Komolafe	Tel No.	020 7926 9732	Version No.	1	Completion Date	25/3/08

EARLY YEARS EXPENDITURE ON THE FREE ENTITLEMENT

_^	penantare on ti	ic nice children	in acicgatea to	curry yeur.	o provider
EY1.1 Ma	aintained nursery	/ schools			

- EY1.2 Maintained nursery classes in primary schools
- EY1.3 Private, Voluntary and Independent Providers
- EY1.4 Total 2008-09 expenditure on the free entitlement delegated to early years providers

Method of counting children for funding the free entitlement

- EY2.1 Maintained nursery schools
- EY2.2 Maintained nursery classes in primary schools
- EY2.3 Private, Voluntary and Independent Providers

Hourly rate at which the Local Authority funds providers for the free entitlement

- EY3.1 Maintained nursery schools
- EY3.2 Maintained nursery classes in primary schools
- EY3.3.1 Private, Voluntary and Independent Providers (average rate)
- EY3.3.2 Private, Voluntary and Independent Providers (minimum rate)
- EY3.3.3 Private, Voluntary and Independent Providers (maximum rate)

Central Expenditure in respect of the free entitlement to early years

- EY4.1 Maintained nursery schools
- EY4.2 Maintained nursery classes in primary schools
- EY4.3 Private, Voluntary and Independent Providers
- EY4.4 Total 2008-09 central expenditure in respect of early years education

January 2008 pupil count: children accessing the free entitlement (PTE)

- EY5.1 Maintained nursery schools
- EY5.2 Maintained nursery classes in primary schools
- EY5.3 Private, Voluntary and Independent Providers
- EY5.4 Total 2008-09 children accessing the free entitlement (PTE)

£3,055,309 £6,812,996

- £3,307,515
- £13,175,820

Places Places Sessional

£13.15	
£8.78	
£3.48	
£3.48	
f3 48	

£1,613,725
£7,071,598
£7,834,411

357.50
1646.00
1823.00
3,826.50

YOUTH SERVICE ANNEX: FUNDING PERIOD 1 2008-09

Children, Schools and Families Financial Data Collection Annex to Table 1: Youth Service

YEAR	2008-09	LEA Name	Lambeth	LEA No.	208	E-Mail Address:	Dkomolafe@lambeth.go
CONTACT	D Komolafe	TEL.	020 7926 9732	Version No.	1	Completion Date:	25/3/2008

YOUTH SERVICE (NET)	LEA Direct Spend	Contracted with Voluntary Organisations	Contracted with Other Organisations	Voluntary Organisations Grant Aid	TOTAL
Management					
Full Time	220,409	0	0		220,409
Part Time	0	0	0		0
Youth Workers					
Full Time	582,204	0	0		582,204
Part Time	313,321	200,000	0		513,321
Support Staff					
Full Time	201,185	0	0		201,185
Part Time	0	0	0		0
Staff Training	33,513	0	0		33,513
Non-Staff Costs	1,104,645	0	0		1,104,645
Total Running Costs (Table 1, Line 3.0.1, Net)	2,455,277	200,000	0	0	2,655,277
Capital (Table 1, Line 3.0.6, Net, Youth Service element)	0	0	0	0	0
YOUTH SERVICE TOTAL	2,455,277	200,000	0	0	2,655,277

CENTRAL EXPENDITURE LIMIT ANNEX: FUNDING PERIODS 1, 2 & 3 (2008-09 TO 2010-11)

Children, S	Schools and Fam	ilies Financial	Data Collection				Annex to Table	1: Central Expenditure Limit
Year	2008-09 to 2010-11	LEA Name	Lambeth		LEA No.	208	E-Mail Address	Dkomolafe@lambeth.gov.uk
Contact	D Komolafe	Tel No.	020 7926	9732	Version No.	1	Completion Date	02/04/2008
	Centra	l Expenditure Limit	= (A+B)/(0	C+D)	must be greater than or equal to	E/F		Schools Budget = DSG + LSC + LA Contributions
					2008-09		2009-10	2010-11
Post 16 funding	pols Budget (pre 16) g from the LSC delegate contribution (delegated vard (delegated to schoo	to schools)	or negative)	i) ii) iii) iv)	141,289,972 4,658,072 0 4,456,000		150,170,758 4,661,815 0 3,351,676	159,565,494 4,665,636 0 2,693,026
Sum of i) ii) iii) Private, Volunt	and iv) ary and Independent Pro	oviders		A B A+B	150,404,044 3,300,000 153,704,044		158,184,248 3,680,000 161,864,248	166,924,156 4,000,000 170,924,156
Local Authority DSG carry forv	retained budgets (excluing Contribution (as part of ward (not delegated to so OSED SCHOOLS BUDGET)	the centrally retaine hools) (may be posi	d budget)	v) vi) vii) E	21,068,119 0 0 174,772,163		21,604,494 0 0 183,468,742	22,690,492 0 0 193,614,648
Post 16 funding Local Authority	pols Budget (pre 16) g from the LSC delegate or Contribution (delegated vard (delegated to schoo	to schools)	or negative)	viii) ix) x) xi)	2007-08 137,951,535 4,126,054 0		2008-09 141,289,972 4,658,072 0 4,456,000	2009-10 150,170,758 4,661,815 0 3,351,676
Sum of viii) ix) Private, Volunt	x) and xi) ary and Independent Pro	oviders		C D C+D	142,077,589 2,700,000 144,777,589	 	150,404,044 3,300,000	158,184,248 3,680,000 161,864,248
Local Authority	retained budgets (excluing Contribution (as part of ward (not delegated to so OLS BUDGET	the centrally retaine	d budget)	xii) xiii) xiv) F	18,791,026 0 0 163,568,615		21,068,119 0 0 174,772,163	21,604,494 0 0 183,468,742
	crease in ISB and PVI [(/			xv) xvi)	6.2% 6.8%		5.3% 5.0%	5.6% 5.5%
Has the Centr	al Expenditure Limit be	een breached?		xvii)	Yes		No	No
	ch is shown, has this b ute of meeting	een agreed with the	e Schools Forum	xviii) xix)	YES 6pm, 11 March 200	08	NO BREACH 6pm, 11 March 2008	NO BREACH 6pm, 11 March 2008

2008/2009 Section 52 Budget Statement

Table 2

School level information summary

TARLE 2: FUNDING PERIOD 1 2008-09

Children,	Schools ar	nd Families Financial Data Collection								Table 2	- School leve	Information							
Year		2008-09	LEA Name	Lambeth			LEA No.	208	Email Addres	ss	Tbrandle@lan	nbeth.gov.uk							
Contact	T Brandle		TEL.	020 7926 972			Version No.	1	Completion I	Date	26 March 200	8							
oomaar							10.0.0.	'	Joenn Pleasen	1	Lo maiori 200	<u> </u>			1				1
	Sort	Nursery / Primary / Secondary schools Sort	Sort	(3) Total age- weighted funding	(4) Total Additional Pupil Led Funding	(5) Total LSC Funding	(6) Total AEN- Learning needs associated with EAL	(7) Total AEN - Identified Special Educational Needs (pupil- Ied)	(8) Total Identified Special Educational Needs (non pupil-led)	(9) Total AEN - Other learning needs	(10) Total AEN - Social Need	(11) Total Site- specific factors (Including pupil- led)	(12) Total School- specific factors (including pupil-led)	(13) Total budget adjustments	(14) Minimum funding guarantee	(15) TC	DTAL BUDGET (SHARE	(18) MFG VARIATION APPLIED?
	Sorting column for Authorities own use	(1) School name	(2) DCSF Number	£	£	£	£	£	£	£	£	£	£	£	£	£	(16) January 2008 Pupil Count (FTE registered pupils)	(17) £ per pupil	IF A VARIATION HAS BEEN APPLIED FOR ANY OF YOUR SCHOOLS CAN YOU PLEASE PROVIDE MORE INFORMATION IN THE NOTES AREA TO THIS TABLE
Pupil-Led		Effra Nursery School and Early Years Centre	1043	437276.3988	165963.1839		0	11,982	28,920		0 16,222	11,420	52,260	0	(724,042	92	7,870	No Variation Applied
Pupil-Led		Ethelred Nursery School	1049	263791.7406	113259.9391		0	11,982	28,920		0 15,388	10,527	55,946	0	(499,815	5 56	9,006	No Variation Applied
Pupil-Led		Holmewood Nursery School	1058	430146.8923	185299.9692		0	19,763	28,920		0 22,167	11,719	59,617	0	(757,633	91	8,372	No Variation Applied
Pupil-Led		Maytree Nursery School	1055	285180.2601	123497.1945		0	43,107	28,920		0 17,985	8,065	52,298	0	(559,053	60	9,318	No Variation Applied
Pupil-Led		Triangle Nursery School	1027	282803.7579	123443.0171		0	11,982	28,920		0 14,136	6,500	46,982	0	(514,766	60	8,652	No Variation Applied
		Primary Schools Allen Edwards Primary School	2808	1,432,005	49,978		0	112,614	0	1 (0 152,107	45,040	94,731	0		1,886,474	1 411	4,590	No Variation Applied
		Archbishop Sumner Church of England Primary School	3307	813,184	28,110		0	104,747	0		0 61,921	9,412	55,036	0	(1,072,41	1 233	4,603	No Variation Applied
		Ashmole Primary School	2022	785,377	27,307		0	69,753	0		0 66,171	24,262	60,240	0	(1,033,111	1 226		No Variation Applied
		Bonneville Primary School	2897	.,,	49,365		0	116,446	0		0 103,183	48,149	0.0,=0.	0	(1,815,015			No Variation Applied
		Christ Church (Brixton) Church of England Primary School	3324	583,989	21,412		0	85,231	0	1	0 62,997	37,692	75,638	0	(866,959	172		No Variation Applied
		Christ Church (Streatham) Church of England Primary School	3329	704,328	26,274		0	46,346	0	1	0 41,411	8,386	58,503	0	(885,249	207		No Variation Applied
		Clapham Manor Primary School Corpus Christi Catholic Primary School	2115 5202	1,517,512 1,281,453	54,463 44.976		0	109,255 34,478	0		0 101,623 0 40,569	88,412	147,391 108.810	0		2,018,656	5 440 7 369		No Variation Applied
	-	Crown Lane Primary School	2783	1,281,453	50,020		0	153,220	0		0 40,569	15,400 30,676	108,810	0	,	1,525,68	369		No Variation Applied No Variation Applied
		Durand Primary School	5207	2,897,719	99,450		0	121,660	0		0 165,397	42,160	229,756	0		3,556,142			No Variation Applied
		Elm Wood School	2794	762,701	26,281		Ö	84,752	0		0 58.942	25.740	49,123	0		1.007.539	218		No Variation Applied
		Fenstanton Primary School	2785	1,783,688	63,067		0	247,475	0		0 221,464	44,387	114,212	0	(2,474,292	513	4,828	No Variation Applied
		Glenbrook Primary School	2836	1,345,920	46,409		0	154,981	0	1	0 139,855	53,615	104,083	0	(1,844,863	390	4,730	No Variation Applied
		Granton Primary School	2265	1,456,701	52,530		0	124,203	0		0 117,326	31,863	82,885	0	(1,865,509	423	4,410	No Variation Applied
		Heathbrook Primary School	2292	1,326,773	46,636		0	76,864	0	1	0 88,321	48,129	94,259	0	(1,680,983			No Variation Applied
		Henry Cavendish Primary School	2295	1,441,082	48,882		0	105,433	0	1	0 60,850	47,001	71,971	0	(1,775,219	411		No Variation Applied
		Henry Fawcett Primary School	2901	1,221,284	42,663		0	123,228	0	1	0 125,550	47,187	79,074	0	(1,638,985	352		No Variation Applied
		Herbert Morrison Primary School	2868	665,070	22,838		0	37,059	0	1	0 60,166	21,731	103,643	0	(910,508			No Variation Applied
		Hill Mead Primary School Hitherfield Primary School	2898 2900	1,602,827 1,484,060	54,159 51,129		0	135,275 171,371	0	1	0 171,870 0 135,360	52,137 71,296	119,750 84,694	0	(2,136,017	7 456 0 425		No Variation Applied No Variation Applied
	-	Holy Trinity Church of England Primary School	3621	1,484,060	51,129		0	171,371 88.361	0	1	0 135,360	23,904	63,006	0		1,718,076	425		No Variation Applied No Variation Applied
		Immanuel and St Andrew Church of England Primary School	5205	807,443	28,009		0	91,409	0		0 51,176	9,783	56,787	0		1,718,070	7 232		No Variation Applied No Variation Applied
		Jessop Primary School	2331	767.320	24,401		0	49.857	0		0 55.876	38,500	63.027	0		998.980			No Variation Applied
		Johanna Primary School	2332	637,359	20,938		0	55,881	0		0 63,907	26,563	96,708	0		901,356			No Variation Applied
		Jubilee Primary School	3000	1,339,955	50,453		0	692,197	0		0 125,695	74,731	93,606	0	77,294		388		No Variation Applied
		Julian's School	5209	820,433	28,473		0	48,377	0		0 33,078	14,763	45,629	0	(990,754			No Variation Applied
		Kings Avenue School	2903	1,968,333	67,477		0	479,067	0		0 191,933	60,607	135,621	0		2,903,038	567		No Variation Applied
		Kingswood Primary School	2359	1,505,966	50,416		0	138,282	0		0 128,042	44,744	93,416	0	(1,960,865	426		No Variation Applied
		Lark Hall Primary School (Including Lark Hall Centre for Pupils with Autism)	2371	1,328,697	48,864		0	969,258	0		0 157,978	55,048	123,118	0	(2,682,963	384		No Variation Applied
		Loughborough Primary School	2905	1,627,267	55,766		0	146,638	0		0 155,690	53,279	99,501	0	(2,138,14	1 465		No Variation Applied
	1	Macaulay Church of England Primary School	3375	743,938	25,951		0	86,457	0	1 .	0 22,245	10,816	42,591	0		931,999	214	4,365	No Variation Applied

STANDARD				I .												
Namely Printerly Secondary shoulds 10 20 20 20 20 20 20 20										Memorano	dum Items					
Number Philippy Secondary schools 1986 19						()		Grants	(22)			(2.2)	1	Other	1	
Market M			Nursery / Primary / Secondary schools		SCHOOL STANDARDS	SCHOOL STANDARDS GRANT (PERSONALIS	SCHOOL DEVELOPME NT GRANT -	SCHOOL DEVELOPME NT GRANT -	SCHOOL DEVELOPME NT GRANT - OTHER 2008-	OTHER STANDARDS FUND	THRESHOLD AND PERFORMAN	SUPPORT FOR SCHOOLS IN FINANCIAL	NOTIONAL	LSC Pupils	SCHOOL OPENING /	(30) DATE OPENING / CLOSING
Princip School 100		for Authorities	(1) School name		£	£	£	£	£	£	£	£	£		C OR O	dd mmm yy
Princip School 100																
Second Solitone Namey School 1008 2,786 17,727 18,009 2,795 18,000 0 70,805 18,000 1	upil-Led		Effra Nursery School and Early Years Centre	1043	23,373		18,686	19,721	2,392	17,000	0	0	57,124			
All-set Moynew Rusery Schools 1928 15,677 17,758 2,291 17,000 0 9,0013	ıpil-Led		Ethelred Nursery School	1049	18,823		13,751	14,168	1,778	17,000	0	0	56,290			
Triangle Numery Schools	pil-Led		Holmewood Nursery School	1058	22,786		17,727	18,099	2,793	18,950	0	0	70,850			
Trough Namery Schools	pil-Led			1055	19,236			17,785	2,291	17,000	0	0	90,013			
Primary Schools	pil-Led									17,000	0	0	55,037			
Primary Schools			<u> </u>				•	•	•			•	•	•	•	•
Primary Schools			(31) Total/average Nursery Schools		103,193		82,497	86,497	11,467	86,950	0	0	329,314		1	
Aber Edwards Frimary School			(,,,,,,,,,,,,,,,,,,,,,,,,,,,,,,,,,,,,,,	L										II	1	
Aber Edwards Frimary School			Primary Schools													
Archibitipo Sunner Church of England Primary School 0202 33072 11,051 13,731 24,250 194,719 30,073 0 0 196,869 Administer Primary School 0202 33672 8,888 2378 42,880 40,382 33847 96,519 42,228 0 0 219,829 Administer Primary School 03324 33,800 40,88 19,851 42,239 0 0 219,829 Administer Primary School 03324 33,800 40,88 19,851 42,239 0 0 0 219,829 Administer Primary School 0324 33,800 40,88 19,851 42,239 1 0 0 0 148,229 Administer Primary School 0324 33,800 40,88 19,851 42,239 1 0 0 0 148,229 Administer Primary School 0324 33,800 40,88 19,851 42,239 1 0 0 0 148,229 Administer Primary School 02,230 40,88 19,851 42,239 1 0 0 0 148,229 Administer Primary School 02,230 40,88 19,851 42,48 1 0 0 0 127,758 Administer Primary School 02,230 40,88 19,851 40,851				2808	60.302	24.189	37.789	38.028	16.723	76,000	0	0	264.720			
Ashronic Primary School 2022 39.372 8.848 23.784 24.890 4.408 30,454 0 0 155.625					,						- 0	0				
Bonnelile Piniany School 2297 59,096 18,683 40,392 39,437 59,519 42,128 0 0 219,628											0	0				
Christ Church (Bristonal Church of England Primary School 3326 33.20 33.20 10.9 4.85 10.545 21.319 3.380 27.149 0 0 148.228 Christ Church (Erealtan) Church of England Primary School 3326 8.227 6.134 21.666 27.204 4.117 23.886 0 0 27.576 Caphan Maror Primary School 2115 63.52 25.010 3.884 37.132 75.933 51.884 0 0 21.0876 Caphan Maror Primary School 5202 55.400 8.140 32.260 32.207 12.447 25.865 0 0 75.048 Cornet Level Primary School 5207 108.265 37.727 30.005 38.841 39.006 66.415 62.707 0 0 226.708 Cornet Level Primary School 5207 108.265 37.727 30.005 38.841 39.006 66.415 62.707 0 0 226.705 Cornet Level Primary School 5207 108.265 37.727 30.005 38.841 39.006 66.415 62.707 0 0 226.705 Em Wood School 27.736 77.7315 11.203 27.206 39.00 30.109 0 143.609 Em Wood School 27.736 77.700 30.306 38.431 39.006 67.447 39.007 0 0 226.705 Em Wood School 27.736 77.700 30.306 38.431 39.006 67.447 39.007 0 0 126.705 Em Wood School 27.736 77.700 30.306 38.307 11.208 30.007 0 0 126.705 Em Wood School 27.736 77.700 30.306 38.307 11.208 30.007 0 0 126.705 Em Wood School 27.737 30.306 30.307 15.031 67.843 0 0 488,399 Em Wood School 27.737 30.306 30.307 15.031 67.843 0 0 226.705 Em Wood School 27.737 30.306 31.307 15.031 67.843 0 0 226.705 Em Wood School 27.737 30.306 31.307 15.031 67.843 Em Wood School 27.737 30.306 31.306 32.106 77.785 40.000 0 224.536 Em Wood School 27.737 30.306 31.306 32.106 77.785 40.000 0 0 224.536 Em Wood School 27.737 30.306 31.306 32.106 77.785 40.000 0 0 224.536 Em Wood School 27.737 30.306 31.306 32.106 77.785 40.000 0 0 224.536 Em Wood School 27.737 30.306 31.306 32.106 77.785 40.000 0 0 224.536 Em Wood School 27.737 30.306 31.306 32.106 77.785 40.000 0 0 224.536 Em Wood School 27.737 30.306 32.106 77.785 40.000 0 0 224.536 Em Wood School 27.737 30.306 32.106 77.785 40.000 0 0 224.536 Em Wood School 27.737 30.306 32.106 77.785 40.000 0 0 224.536 Em Wood School 27.737 30.306 32.106 77.785 40.000 0 0 224.536 Em Wood School 27.737 30.306 32.106 77.785 40.000											0	0				
Chief Church (Streamann) Church of England Primary School 3230 38,287 6,134 21,686 22,046 4,117 23,881 0 0 87,786 Claphan Manager Primary School 2115 63,527 20,110 36,884 37,132 75,933 51,884 0 0 21,0876 Claphan Manager Primary School 5200 55,480 8,140 32,932 32,907 12,447 25,076 0 75,048 Claphan Manager Primary School 5200 56,480 8,140 32,932 32,907 12,447 25,076 0 75,048 Claphan Manager Primary School 5200 56,480 8,140 32,932 32,907 12,447 25,076 0 75,048 Claphan Manager Primary School 5200 56,480 8,140 32,932 32,907 12,447 25,076 0 75,048 Claphan Manager Primary School 5200 56,480 8,140 32,932 32,907 12,447 25,076 0 0 255,126 Claphan Manager Primary School 5200 56,480 8,140 12,032 24,147 23,368 9,980 30,189 0 0 143,989 Claphan Manager Primary School 5200 56,480 12,277 27,270 36,361 51,220 52,447 23,368 9,980 30,189 0 0 143,989 Claphan Manager Primary School 5200 56,480 51,220 53,072 15,031 87,484 0 0 488,399 Clark Primary School 5200 56,480 52,481 54,497 16,483 31,590 52,148 74,244 66,548 0 0 244,838 Clark Primary School 5200 56,480 52,481 76,483 31,590 52,148 74,244 52,308 9,500 1 224,1330 Clark Primary School 5200 56,480 52,590 56,											0	0				
Capham Manor Primary School 2115 83.521 20.110 36.864 37.132 75.933 51.864 0 0 210.378											0	0				
Compute Christic Carbolic Primary School 5.020 5.5.480 8.140 32.02 32.007 12.447 25.075 0 75.048											0	0				
Crown Lane Primary School 2785 59.702 30.050 38.941 39.086 88.415 82.707 0 0 255.126											0	0				
Durand Primary School 5207 108,655 31,670 64,015 62,390 14,437 93,070 0 287,057											0	0				
Em Wood School 2794 37,516 11,203 24,147 23,388 9,890 30,189 0 143,683 Fenstanton Primary School 2786 72,706 80,680 12,717 49,572 43,727 15,031 87,843 0 0 469,399 Gierbrowch Primary School 2836 66,080 22,717 49,572 43,727 17,348 66,348 0 0 294,836 Granton Primary School 2226 61,487 16,483 31,506 32,168 7,786 49,009 0 0 241,530 Heathbrowch Primary School 2222 65,688 15,157 35,735 34,458 92,511 37,524 0 0 165,186 Henry Cawendish Primary School 2229 60,007 10,587 34,681 34,051 76,621 33,187 0 0 166,283 Henry Fawcett Primary School 2296 60,017 10,587 34,681 34,051 76,621 33,187 0 0 166,283 Henry Fawcett Primary School 2298 60,007 10,587 34,681 34,051 76,621 33,187 0 0 166,283 Henry Fawcett Primary School 2286 34,277 8,627 24,451 23,006 30,407 0 0 97,225 Hill Mead Primary School 2286 65,356 25,597 44,144 46,764 24,474 81,128 0 0 0 307,145 Hill Mead Primary School 3821 60,019 18,349 31,348 34,888 7,247 38,762 0 0 169,961 Hill Mead Primary School 3821 60,019 18,349 31,348 34,888 7,247 38,762 0 0 169,961 Hill Mead Primary School 3821 60,019 18,349 31,348 34,888 7,247 38,762 0 0 169,961 Hill Mead Primary School 3821 60,019 18,349 31,348 34,888 7,247 38,762 0 0 169,961 Hill Mead Primary School 2331 38,997 10,608 25,002 28,056 41,137 22,673 0 0 165,733 Johanna Primary School 2332 34,238 9,004 24,425 26,251 9,761 29,879 0 0 115,733 Johanna Primary School 2332 34,238 9,004 24,425 26,251 9,761 29,879 0 0 115,738 Julian's School 5209 41,762 40,300 20,776 24,142 45,285 18,083 0 0 1142,585 Hill Mead Primary School 5209 41,762 40,300 20,776 24,142 45,285 18,083 0 0 1142,585 Lassop Primary School 5209 61,762 43,463 47,488 44,448 45,444 66,670 0 0 1266,324 Lark Hall Primary School (including Lark Hall Centre for Pupils with Aulism) 2250 66,619 27,148 43,576 44,586 44,584 46,544 66,670 0 0 1,272,286 Loughbrowdp Primary School (including Lark Hall Centre for Pupils with Aulism) 2250 66,619 27,148 43,576 44,586 44,588 46,344 66,670 0 0 1,272,286			·								0	0				
Fenstanton Primary School 2785 72,706 36,361 51,220 53,072 15,031 87,843 0 0 468,838			,					. ,			0	0	- ,			
Glenbrook Primary School 2886 56,080 22,777 49,572 47,271 74,348 66,948 0 0 294,836 Granton Primary School 2285 61,487 16,483 31,506 32,168 7,785 49,009 0 0 241,530 1 165,186 1											0	0				
Granton Primary School 2265 61,487 16,483 31,506 32,168 7,785 49,009 0 0 241,530 Healthbrook Primary School 2292 56,988 15,157 35,735 34,458 92,511 37,524 0 0 166,283 Henry Cavendish Primary School 2901 53,275 25,888 41,319 34,691 33,187 0 0 248,777 Herbert Morrison Primary School 2808 34,271 8,627 24,451 23,026 3,546 30,407 0 0 97,225 Hill Mead Primary School 2898 65,355 25,597 44,144 46,764 24,474 81,128 0 0 307,145 Hill Mead Primary School 2900 61,575 19,553 40,505 39,274 81,028 0 0 307,145 Hill Mead Primary School 2900 61,575 19,553 40,505 39,274 81,028 0 0 306,731 Holy Trinity Church of England Primary School			·								0	0				
Heathbrook Primary School 2292 56,968 15,157 35,735 34,458 92,511 37,524 0 0 165,186											0	0				
Henry Cavendish Primary School 2295 60,017 10,587 34,691 34,051 76,621 33,187 0 166,283											0	0				
Henry Fawcett Primary School 2901 53,275 25,688 41,319 38,692 12,073 66,764 0 0 248,777 Herbert Morrison Primary School 2868 34,271 8,627 24,451 23,026 3,546 30,407 0 0 97,225 HIII Mead Primary School 2888 65,355 25,597 44,144 46,764 24,474 81,128 0 0 307,145 HIII Medifield Primary School 2900 61,575 19,553 44,050 39,274 95,359 64,056 0 0 306,731 Holy Trinity Church of England Primary School 3621 60,619 18,349 31,348 34,886 7,247 38,762 0 0 169,961 Immanuel and St Andrew Church of England Primary School 5205 39,468 9,473 25,219 23,843 40,661 28,198 0 0 142,585 Jessop Primary School 2331 38,997 10,608 25,062 28,066 4,137 22,673 0 0 159,733 Johanna Primary School 2332 34,236 9,004 24,425 26,251 22,425 26,251 18,083 0 0 119,788 Jubilee Primary School 59,076 17,249 38,861 34,406 8,342 88,294 0 0 817,892 Julian's School 2903 76,741 36,215 45,489 43,405 15,460 101,827 0 0 671,000 Kingswood Primary School 2339 42,869 47,880 49,483 44,346 86,70 0 0 1,127,236 Loughborough Primary School 2905 66,194 27,148 43,572 42,303 14,349 89,013 0 0 302,328			·								0	0	,			
Herbert Morrison Primary School 2868 34,271 8,627 24,451 23,026 3,546 30,407 0 0 97,225 Hill Mead Primary School 2898 65,555 25,597 44,144 46,764 24,474 81,128 0 0 307,145 Hitherfield Primary School 2900 61,575 19,553 40,505 39,274 95,359 64,066 0 0 306,731 Holy Trinity Church of England Primary School 3621 60,619 18,349 31,348 34,886 7,247 38,762 0 0 189,961 Immanuel and St Andrew Church of England Primary School 5205 39,468 9,473 25,219 23,843 40,661 28,198 0 0 142,585 Jessop Primary School 2331 38,997 10,608 25,062 28,056 4,137 22,673 0 0 105,733 Johanna Primary School 3232 34,236 9,004 24,425 26,251 9,761 29,879 0 0 1197,88 Jubilee Primary School 3000 59,676 17,249 38,861 38,460 8,342 88,294 0 0 1817,892 Julian's School 5209 41,762 4,030 20,776 24,142 45,285 18,083 0 0 81,456 Kings Avenue School 2903 76,741 36,215 45,489 43,405 15,460 101,827 0 0 671,000 Kingswood Primary School 101,014/ing Lark Hall Centre for Pupils with Autism) 2371 59,333 27,690 47,880 49,438 46,344 86,670 0 0 1,27,236 Loughborough Primary School 0 0 1,27,236 Loughborough Primary School 0 0 300,328											0	0				
Hill Mead Primary School 2898 65,355 25,597 44,144 46,764 24,474 81,128 0 0 307,145 Hitherfield Primary School 2900 61,575 19,553 40,505 39,274 95,359 64,056 0 0 306,731 Holy Trinity Church of England Primary School 3621 60,619 18,349 31,348 34,886 7,247 38,762 0 0 169,961 Primary School 169,963 Primary School 169,963 Primary School 169,963 Primary School 169,961 P											0	0				
Hitherfield Primary School			·								0					
Holy Trinity Church of England Primary School 3621 60,619 18,349 31,348 34,886 7,247 38,762 0 0 169,961											0	0				
Immanuel and St Andrew Church of England Primary School 5205 39,468 9,473 25,219 23,843 40,661 28,198 0 0 142,585 49,500 41,600 40,600												0				
Jessop Primary School 2331 38,997 10,608 25,062 28,056 4,137 22,673 0 0 105,733 10,608 105,733 10,608 25,062 28,056 4,137 22,673 0 0 105,733 10,608 10,608 24,425 26,251 9,761 29,879 0 0 119,788 10,608 119,788 10,608 10,608 10,608 24,425 26,251 9,761 29,879 0 0 119,788 10,608											0	0		<u> </u>	 	
Johanna Primary School 2332 34,236 9,004 24,425 26,251 9,761 29,879 0 0 119,788												0				
Jubilee Primary School 3000 59,676 17,249 38,861 38,460 8,342 88,294 0 0 817,892 Julian's School 5209 41,762 4,030 20,776 24,142 45,285 18,083 0 0 81,456 Kings Avenue School 2903 76,741 36,215 45,489 43,405 15,460 101,827 0 0 671,000 671,000 Kings Avenue School 2905 66,600 21,733 41,782 43,447 35,311 49,149 0 0 66,324 Lark Hall Primary School (Including Lark Hall Centre for Pupils with Autism) 2371 59,333 27,690 47,880 49,438 46,344 86,870 0 0 1,127,236 1 Loughborough Primary School 2905 66,194 27,148 43,572 42,303 14,349 89,013 0 0 302,328											0	0		<u> </u>	 	
Julian's School 5209 41,762 4,030 20,776 24,142 45,285 18,083 0 0 81,456 Kings Avenue School 2903 76,741 36,215 45,489 43,405 15,460 101,827 0 0 671,000 0 Kingswood Primary School 2359 62,600 21,733 41,782 43,447 35,311 49,149 0 0 266,324 Lark Hall Primary School (Including Lark Hall Centre for Pupils with Autism) 2371 59,333 27,690 47,880 49,438 46,344 86,870 0 0 1,127,236 Loughborough Primary School 2905 66,194 27,148 43,572 42,303 14,349 89,013 0 0 302,328											0	2		 	 	
Kings Avenue School 2903 76,741 36,215 45,489 43,405 15,460 101,827 0 0 671,000 Kingswood Primary School (Including Lark Hall Centre for Pupils with Autism) 2371 59,333 27,690 47,880 49,438 46,344 86,870 0 0 1,127,236 Loughborough Primary School 2905 66,194 27,148 43,572 42,303 14,349 89,013 0 0 302,328											0	0			 	
Kingswood Primary School 2359 62,600 21,733 41,782 43,447 35,311 49,149 0 0 266,324 Lark Hall Primary School (Including Lark Hall Centre for Pupils with Autism) 2371 59,333 27,690 47,880 49,438 46,344 86,870 0 0 1,127,236 Loughborough Primary School 2905 66,194 27,148 43,572 42,303 14,349 89,013 0 0 302,328											0	0		<u> </u>	 	
Lark Hall Primary School (Including Lark Hall Centre for Pupils with Autism) 2371 59,333 27,690 47,880 49,438 46,344 86,870 0 0 1,127,236 Loughborough Primary School 2905 66,194 27,148 43,572 42,303 14,349 89,013 0 0 302,328											0	0		 	 	
Loughborough Primary School 2905 66,194 27,148 43,572 42,303 14,349 89,013 0 0 302,328											0	0		 	 	
					,			-,			0	0		 	 	
			Macaulay Church of England Primary School	3375	37,131	4,964		22,027		17,000	- 0	0	108,703			

Sort	Nursery / Primary / Secondary schools Sort	Sort	(3) Total age- weighted funding	(4) Total Additional Pupil Led Funding	(5) Total LSC Funding	(6) Total AEN- Learning needs associated with EAL	(7) Total AEN - Identified Special Educational Needs (pupil- led)	(8) Total Identified Special Educational Needs (non pupil-led)	(9) Total AEN - Other learning needs	(10) Total AEN - Social Need	(11) Total Site- specific factors (Including pupil- led)	(12) Total School- specific factors (including pupil-led)	(13) Total budget adjustments	(14) Minimum funding guarantee	(15) TO	TAL BUDGET S	SHARE	(18) MFG VARIATION APPLIED?
Sorting column for Authorities own use	(1) School name	(2) DCSF Number	£	£	£	£	£	£	£	£	£	£	£	£	£	(16) January 2008 Pupil Count (FTE registered pupils)	(17) £ per pupil	IF A VARIATION HAS BEEN APPLIED FOR ANY OF YOUR SCHOOLS CAN YOU PLEASE PROVIDE MORE INFORMATION IN THE NOTES AREA TO THIS TABLE
	Orchard School	3642	515,224	18,869		0	26,513	0	0	74,311	23,005	98,508	0	0	756,429	150	5,043	No Variation Applied
	Paxton Primary School	2459	796,859	27,666		0	66,527	0	0	44,484	23,707	47,959	0	0	1,007,202	229		No Variation Applied
	Richard Atkins Primary School	2504	1,332,931	45,945		0	86,365	0	0	130,757	47,934	99,033	0	0	1,742,965	387	4,510	No Variation Applied
	Rosendale Primary School	2899	2,227,004	81,220		0	109,156	0	0	90,737	74,662	59,954	0	0	2,642,733	650	4,069	No Variation Applied
	St Andrew's Catholic Primary School	5204	1,547,533	55,226		0	64,096	0	0	75,841	18,895	96,213	0	0	1,857,803	448		No Variation Applied
	St Andrew's Church of England Primary School	3403	668,149	24,775		0	28,497	0	0	41,455	8,639	42,372	0	0	813,887	196		No Variation Applied
	St Anne's Catholic Primary School	5201	1,406,346	50,468		0	127,255	0	0	132,059	15,731	77,165	0	0	1,809,024	408		No Variation Applied
	St Bede's Catholic Infant School	5203	739,640	21,671		0	40,071	0	0	53,378		95,396	0	0	959,149	198		No Variation Applied
	St Bernadette Catholic Junior School	5200	721,647	30,345		0	82,647	0	0	37,117		70,614	0	0	952,507	225		No Variation Applied
	St Helen's Catholic School	3641	1,023,488	35,967		0	55,265	0	0	106,943	13,309	81,557	0	0	1,316,530	295		No Variation Applied
	St John The Divine Church of England Primary School	3457	815,943	28,316		0	33,082	0	0	67,250	21,543	58,382	0	0	1,024,516	234		No Variation Applied
	St John's Angell Town Church of England Primary School	3466	792,657	27,279		0	83,392	0	0	84,864	9,096	68,118	0	0	1,065,407	227	4,693	No Variation Applied
	St Jude's Church of England Primary School	3491	702,981	26,250		0	44,710	0	0	37,970	11,061	44,725	0	0	867,696	207		No Variation Applied
	St Leonard's Church of England Primary School	3493	674,115	25,037		0	56,637	0	0	20,992	8,142	30,505	0	0	815,428	198		No Variation Applied
	St Luke's Church of England Primary School	3499	667,251	24,838		0	73,644	0	0	28,432	8,008	46,448	0	0	848,621	196	4,330	No Variation Applied
	St Mark's Church of England Primary School	3502	645,249	23,823		0	55,581	0	0	43,425	18,839	43,968	0	0	830,885	189	4,396	No Variation Applied
	St Mary's Roman Catholic Primary School	5208	1,154,251	41,562		0	42,536	0	0	74,968	16,204	88,378	0	0	1,417,900	335	4,233	No Variation Applied
	St Saviour's Church of England Primary School	3589	710,742	26,544		0	46,630	0	0	29,966	19,928	36,602	0	0	870,413	209	4,165	No Variation Applied
	St Stephen's Church of England Primary School	3596	723,443	24,492		0	62,081	0	0	61,765	10,729	68,829	0	0	951,340	206	4,618	No Variation Applied
	Stockwell Primary School	2902	1,570,433	54,217		0	111,323	0	0	134,113	52,369	100,727	0	0	2,023,182	450	4,496	No Variation Applied
	Streatham Wells Primary School	2895	814,018	28,439		0	61,152	0	0	46,037	23,315	57,662	0	0	1,030,623	234	4,404	No Variation Applied
	Sudbourne Primary School	2575	1,160,088	41,116		0	79,082	0	0	58,437	35,380	56,907	0	0	1,431,010	335	4,272	No Variation Applied
	Sunnyhill Primary School	2578	1,357,659	47,101		0	168,130	0	0	135,013	71,118	85,837	0	0	1,864,858	390	4,782	No Variation Applied
	Telferscot Primary School	2591	791,791	27,656		0	37,030	0	0	41,940	25,534	42,670	0	0	966,621	228	4,249	No Variation Applied
	The Reay Primary School	5206	813,858	28,279		0	79,492	0	0	40,737	13,754	47,133	0	0	1,023,252	234	4,382	No Variation Applied
	Vauxhall Primary School	2617	723,219	24,645		0	86,773	0	0	106,273	42,852	91,930	0	0	1,075,692	207	5,209	No Variation Applied
	Walnut Tree Walk Primary School	2626	879,865	30,695		0	72,914	0	0	82,039	50,349	61,957	0	0	1,177,819	253	4,665	No Variation Applied
	Woodmansterne Primary School	2657	1,630,923	56,693		0	106,218	0	0	122,307	53,494	47,779	0	0	2,017,413	468	4,311	No Variation Applied
	Wyvil Primary School	2664	1,703,569	59,263		0	466,607	0	0	170,543	50,924	150,873	0	0	2,601,780	482	5,403	No Variation Applied
	Middle Deemed Primary Schools	l .	0	0		0	0	0	0	0	0	0	0		0	0	0	
	(32) Total/average Primary Schools		68,197,215	2,397,642		0	7,513,580	0	0	5,358,364	1,993,065	4,828,176	0	77,294	90,365,337	19,649	4,599	
						·	·	•	•	•			•					•
	Secondary Schools																	
	Archbishop Tenison's School	5403	2,119,206	125,322	228,314	0	144,147	0	0	69,314	45,885	214,687	0	0	2,946,876	536	5,498	No Variation Applied
	Bishop Thomas Grant Catholic Secondary School	5401	4,045,491	235,610		0	201,281	0	0	117,320	97,453	144,103	0	0	4,841,258	933		No Variation Applied
	Charles Edward Brooke School	4509	3,273,489	184,654	519,818	0	201,726	0	0	199,817	82,185	329,913	0	0	4,791,602	823		No Variation Applied
	Dunraven School	5402	4,250,663	244,046	1,349,105		247,236	0		141,739	100,978	321,436	0	0	6,655,202	1,196		No Variation Applied
	La Retraite Roman Catholic Girls' School	5400	3,124,188	181,161	902,054	0	113,467	0	0	101,727	72,593	159,519	0	0	4,654,709	888		No Variation Applied
	Lilian Baylis Technology School	4321	2,708,519	156,747		0	322,080	0	0	255,252	208,821	251,756	0	0	3,903,176	624	6,255	No Variation Applied
	London Nautical School	5405	2,466,591	143,862	495,227	0	153,270	0	0	65,591	78,488	140,254	0	0	3,543,283	660		No Variation Applied
	Norwood School	4223	3,096,284	180,196	171,180	0	283,323	0	0	172,946	143,354	188,796	0	0	4,236,080	714	5,933	No Variation Applied
	St Martin in the Fields High School for Girls	5404	3,100,967	181,863	992,374	. 0	234,561	0	0	89,353	108,083	161,711	0	0	4,868,913	885		No Variation Applied
	Stockwell Park School	4322	4,213,041	247,426	C	0	419,969	0	0	390,019	170,202	305,681	0	0	5,746,338	973		No Variation Applied
	The Elmgreen School	4731	1,489,480	111,729	C	0	111,061	0	0	77,574	68,112	158,287	0	0	2,016,242	360		No Variation Applied
						•	•		•		•							
	Middle Deemed Secondary Schools																	
			0	0	(0	0	0	0	0	0	0	0		0	0	0	
	(33) Total/average Secondary Schools		33,887,918	1,992,616	4,658,072	0	2,432,124	0	0	1,680,651	1,176,154	2,376,143	0	0	48,203,677	8,592	5,610	

								Memorano	dum Items					
						Grants						Other		
	Nursery / Primary / Secondary schools		(19) SCHOOL STANDARDS GRANT	(20) SCHOOL STANDARDS GRANT (PERSONALIS ATION)	(21) SCHOOL DEVELOPME NT GRANT - MAIN 2007-08	(22) SCHOOL DEVELOPME NT GRANT - MAIN 2008-09	(23) SCHOOL DEVELOPME NT GRANT - OTHER 2008- 09	(24) OTHER STANDARDS FUND ALLOCATION	(25) THRESHOLD AND PERFORMAN CE PAY	(26) SUPPORT FOR SCHOOLS IN FINANCIAL DIFFICULTY	(27) NOTIONAL SEN BUDGET	(28) LSC Pupils (January 2008)	(29) SCHOOL OPENING / CLOSING	(3 DA OPEN CLOS
mn	(1) School name	(2) DCSF Number	£	£	£	£	£	£	£	£	£		C OR O	dd mn
0	rchard School	3642	32,280	8,102	0	48,993	0	28,826	0	0	100,824		 	
_	axton Primary School	2459	38,984		25,444	24,631	10,001	20,752	0	0	111,011			
_	ichard Atkins Primary School	2504	55,681	21,732	38,710	37,960	7,128	66,450	0	0	217,122			
_	osendale Primary School	2899	87,812	17,806	47,821	46,911	97,663	27,690	0	0	199,893			
_	t Andrew's Catholic Primary School	5204	64,507	10,131	35,607	34,727	66,818	48,505	0	0	139,937			1
	t Andrew's Church of England Primary School	3403	36,229	5,685	20,568	22,995	20,320	24,662	0	0	69,952			
_	t Anne's Catholic Primary School	5201	59,816	16,758	34,792	34,426	7,540	78,823	0	0	259,314			
_	t Bede's Catholic Infant School	5203	34,330	3,982	21,923	19,198	3,792	31,528	n	n	93,448			
_	t Bernadette Catholic Junior School	5200	38,495	9,761	24,746		73,718	22,963	0	n	119,764			
_	t Helen's Catholic School	3641	46,489	12,142	30,644	28,794	5,076	74,389	0	0	162,208			
	t John The Divine Church of England Primary School	3457		6,111	23,039	25,522	16,179	45,850	0	0	100,332			
_	t John's Angell Town Church of England Primary School	3466	38,409	11,368	25,387	24,114	4,382	53,360	0	0	168,256		1	
	t Jude's Church of England Primary School	3491			20,919	21,461	23,409	24,715	0	0	82,679			
_	t Leonard's Church of England Primary School	3493	35,551	5,517	20,924	21,804	9,448	17,000	0	0	77,629			
_	t Luke's Church of England Primary School	3499	35,065	7,084	21,371	21,820	9,453	17,000	0	0	102,077		1	
	t Mark's Church of England Primary School	3502	34,448	6,722	20,406		3,724	31,389	0	0	99,006			
_	t Mary's Roman Catholic Primary School	5208	51,373	8,488	31,913	30,748	11,802	46,031	0	0	117,504			
_	t Saviour's Church of England Primary School	3589			21,405		4,087	17,000	0	0	76,596			
	t Stephen's Church of England Primary School	3596	36,660	12,654	20,234	21,385	34,468	32,378	0	0	123,846			
_	tockwell Primary School	2902	64,965	17,153	38,039	41,411	63,160	75,265	0	0	245,436			
S	treatham Wells Primary School	2895	39,488	8,088	26,784	24,803	41,042	25,086	0	0	107,189	·		
S	udbourne Primary School	2575	51,171	10,161	26,638	32,527	57,723	30,719	0	0	137,519			
S	unnyhill Primary School	2578	58,035	19,497	40,103	40,022	12,342	61,762	0	0	303,142			
Т	elferscot Primary School	2591	38,732	6,467	21,583	23,123	20,718	17,000	0	0	78,970			
Т	he Reay Primary School	5206	39,300	6,797	24,595	23,454	29,349	22,099	0	0	120,229			
V	auxhall Primary School	2617	36,686	11,713	24,390	24,962	9,688	46,139	0	0	193,046			
W	/alnut Tree Walk Primary School	2626	41,290	10,496	27,807	24,978	9,773	44,177	0	0	154,953			
	/oodmansterne Primary School	2657	67,329	21,148	38,803	41,294	107,447	59,433	0	0	228,525			
V	/yvil Primary School	2664	70,770	25,341	44,843	47,444	75,388	93,225	0	0	637,151			
(:	32) Total/average Primary Schools		3,037,844	869,453	1,872,825	1,948,115	1,983,282	2,763,936	0	0	12,871,945			
S	econdary Schools													
	rchbishop Tenison's School	5403	92,010	44,627	40,457	166,853	161,469	55,577	0	0	213,461	46		
В	ishop Thomas Grant Catholic Secondary School	5401	127,909	89,150	49,015	176,635	394,532	77,390	0	0	318,601	0		
С	harles Edward Brooke School	4509	114,052	133,848	52,589	175,159	342,998	123,167	0	0	401,543	72		
D	unraven School	5402	160,304	107,356	56,565	181,943	347,600	73,181	0	0	388,975	218		
L	a Retraite Roman Catholic Girls' School	5400	122,459	64,634	47,909	175,922	325,950	87,979	0	0	215,194	168		
L	ilian Baylis Technology School	4321	107,652	153,746	50,830	173,272	422,093	94,769	0	0	577,332	0		
	ondon Nautical School	5405	113,433	47,158	41,835	168,438	202,368	17,000	0	0	218,861	91		
L	lorwood School	4223	103,946	124,164	49,087	175,389	356,396	76,938	0	0	456,269	0		
_			127,073	74,461	46,563	174,382	348,317	85,142	0	0	323,914	169		
N	t Martin in the Fields High School for Girls	5404	121,010											
N	t Martin in the Fields High School for Girls tockwell Park School	5404 4322	132,652	238,666	59,594	185,179	455,958	141,177	0	0	809,988	0		
S					59,594 8,062		455,958 90,064	141,177 17,000	0	0	809,988 188,634	0		

Special schools		(3) Total place-led funding	(4) Total Pupil-led Funding	(6) Total AEN- Learning need associated with EAL			(10) Total AEN - Social Need	(11) Total Site- specific factors (Including pupil- led)	(12) Total School- specific factors (including pupil-led)	(13) Total budget adjustments	(14) Minimum funding guarantee	(15) To	DTAL BUDGET S	SHARE
(1) School name	(2) DCSF number	£	£	£			£	£	£	£	£	£	(16) January 2008 Pupil Count (FTE registered pupils)	(17) £ per pupil
					-								_	
Elm Court School	7115	1,084,984	162,365		0		23,804	122,144	126,906	0	0	1,520,20		15,202
Lansdowne School The Livity School	7001 7194	1,415,878 1,262,843	218,217 93,477		<u>)</u>		33,825 31,402	54,368 76,718	74,468 86,154	0	0	1,796,750 1,550,593		13,309 19,382
The Michael Tippett School	7194		129,500		2		24,031	80,949	71,281	0	0	1,568,60		19,562
Turney Primary and Secondary Special School	5950		220,167		2		47.825	70,832	93,481	0	0	2,176,42		13,190
Turney Filmary and Goodingary operations	0000	., ,	220,107		2		11,020	70,002	00,101	Ü		2,170,12	100	10,100
(34) Total/average Special Schools]	6,770,668	823,725				160,886	405,009	452,290	0	0	8,612,578	560	15,380
(35) Total All Schools]	110,555,000	5,925,446	4,658,072	10,044,519	144,600	7,285,800	3,622,458	7,923,711	0	77,294	150,236,90	1 29,159	5,152
Memorandum items														
(36) Academy Funding for SEN pupils that would normally be delegated					167,143									
(37)Total ISB												150,404,04	4	
(38) Academy Specific Grants														
(39) Unallocated Specific Grants														
(40) Total Specific Grants														

(41) Unallocated Threshold and Performance Pay
(42) Total Threshold and Performance Pay

(44) Total funding for schools in financial difficulty

TABLE 2 Notes

(43) Unallocated funding to support schools in financial difficulties

Note that the information you provide in this section will be taken into account when returned to DCSF

							Memoran	dum Items				
					Grants					Other		
Special schools		(19) SCHOOL STANDARDS GRANT	(20) SCHOOL STANDARDS GRANT (PERSONALIS ATION)	DEVELOPINE	DEVELOPME	(23) SCHOOL DEVELOPME NT GRANT - OTHER 2008- 09	(24) OTHER STANDARDS FUND ALLOCATION	PERFORMAN	(26) SUPPORT FOR SCHOOLS IN FINANCIAL DIFFICULTY		(29) SCHOOL OPENING / CLOSING	(30) DATE OPENING / CLOSING
(1) School name	£	£	£	£	£	£	£	£		C OR O	dd mm yy	
Elm Court School	7115	41,664	5,105	17,386	19,117	4,064	17,000	0	0			
Lansdowne School	7001	42,108	5,768	26,262	26,120	4,345	17,000	0	0			
The Livity School	7194	36,540	5,105	19,109	18,637	2,799	17,000	0	0			
The Michael Tippett School	7195	38,013	5,105	9,169	14,815	1,487	17,000	0	0			
Turney Primary and Secondary Special School	5950	44,428	6,227	16,409	16,753	5,054	21,826	0	0			

2,016,835

2,546,162

4,614,260

202,753 27,310 88,335 95,441 17,750 89,826 0 0

3,904,569

(35) Total All Schools

Memorandum items

(36) Academy Funding for SEN pupils that would normally be delegated

(37)Total ISB

- (38) Academy Specific Grants
- (39) Unallocated Specific Grants
- (40) Total Specific Grants
- (41) Unallocated Threshold and Performance Pay
- (42) Total Threshold and Performance Pay
- (43) Unallocated funding to support schools in financial difficulties
- (44) Total funding for schools in financial difficulty

0	0	0
0	0	0

5,460,243

3,790,032

764

17,314,033

2008/2009 Section 52 Budget Statement

Table 3

Detailed School level information

Add School

TABLE 3a: FUNDING PERIOD 1 (2008-09)

TABLE 3a: FUNDING PERIOD 1 (2008-09)													e de	a c							
Children,	Schools a	and Families Financial Data C	ollection							Та	ble 3a - Scl	nool level i	nformation							Do not delete this column	Do not delete this column
Year Contact	T Brandle		LEA Name	Lambeth 020 7926 97	721		LEA No.	208	Email Addr		Tbrandle@	lambeth.go	ov.uk							Do n this	Do n this
Oomacc	1 Dianaic		101110	020 1020 01			version ivo.		Completion	Dute	20 March 2	000									
		Table 3a		Pupils funde	ed by year/ag	je groups - a	ge-weighted fu	nding													
							Year 1	Year 2	Year 3	Year 4	Year 5	Year 6	Year 7	Year 8	Year 9	Year 10	Year 11				
		Nursery / Primary / Secondar	y schools	nursery 3 yr olds	nursery 4 yr olds	Reception	Key St	age 1		Key S	Stage 2			Key Stage 3		Key S	itage 4	Retakes (Year 12+)	(28) LSC Pupils (Jan 2008)	(16) Total January	
		Unit	value Nursery (£)	4753.00434	4753.00434															2008 Pupil	(3)
		Unit	value Primary (£)	4169.51806	4169.51806	3656.34661	3656.346609	3656.34661	3207.32159	3207.32159	3207.32159	3207.32159	3207.32159							Count(FTE registered	Total age- weighted
Place-Led or	Sorting column for	Unit va	lue Secondary (£)									4137.44485	4137.44485	4137.44485	4650.6163	4650.6163	3		pupils)	funding
Pupil-Led Funding	Authorities own use	(1) School name	(2) DCSF number	Pupils	Pupils	Pupils	Pupils	Pupils	Pupils	Pupils	Pupils	Pupils	Pupils	Pupils	Pupils	Pupils	Pupils	Pupils	Pupils		£
		Nursery					-														
Pupil-Led		Effra Nursery School and Early Years	1043		0															92	437,276
Pupil-Led		Ethelred Nursery School	1049		0															56	, -
Pupil-Led		Holmewood Nursery School	1058		0															91	430,147
Pupil-Led Pupil-Led		Maytree Nursery School Triangle Nursery School	1055 1027		2															60 60	
T upii Ecu		Nursery Total	102.	356	2															358	1,699,199
		Primary																			
		Allen Edwards Primary School	2808		0	57	56					46	0							411	1,432,005
		Archbishop Sumner Church of Englar	3307		0	31	30													233	813,184
		Ashmole Primary School Bonneville Primary School	2022 2897		0	30 60	30 55													226 410	785,377 1,417,668
		Christ Church (Brixton) Church of Eng	3324		0	30	17													172	
		Christ Church (Streatham) Church of	3329		0	30	30						0							207	704,328
		Clapham Manor Primary School	2115		0	60	61						0							440	
		Corpus Christi Catholic Primary Scho	5202		0	54	47					45	0							369	1,281,453
		Crown Lane Primary School	2783		0	59	56													407	1,407,629
		Durand Primary School	5207		0	132	111						0							830	
		Elm Wood School	2794 2785		0	30 69	30 81						0							218 513	762,701 1,783,688
		Fenstanton Primary School Glenbrook Primary School	2836		0	57	51						10							390	1,783,688
		Granton Primary School	2265		0	54	60													423	1,456,701
		Heathbrook Primary School	2292		0	60	53													383	
		Henry Cavendish Primary School	2295		0	60	55						0							411	1,441,082
		Henry Fawcett Primary School	2901		0	57	46						0							352	1,221,284
		Herbert Morrison Primary School	2868		0	27	26													190	
		Hill Mead Primary School	2898		4	59	56													456	1,602,827
		Hitherfield Primary School	2900		0	57 60	58					54	0							425	1,484,060
		Holy Trinity Church of England Prima	3621	0	0	60	60	60	60	60	55	59	0	l	l		l			414	1,408,656

E	RRORS	WARNINGS ARE PRESI	ENT	Add Sci	hool														
TABLE 3	a: FUND	ING PERIOD 1 (2008-09))										ο_				0 _		Θ_
		-		-									Do not delete this column				Do not delete this column		Do not delete this column
Children, S	schools a	nd Families Financial Data C	ollection										P 등				9 g		A S
				1									n o his				n o his		n o
Year		2008-09	LEA Name																_ -
Contact	T Brandle		Tel No																
	1																	AEN-Learn	ing peeds
		Table 3a		Additional P	upil Led Funding									LSC Fundir	ng			associated	
				Pre-School Pupil Led	Pre-School Place	KS1 Alterna Rou	tive Funding utes	Teachers Pay Grant				Other Place		LSC Grant	LSC Teachers	LSC Teachers]		
		Nursery / Primary / Secondar	y schools	Funding (Nursery Classes 3 & 4	Led Funding (Nursery Classes	Class Based	Ghost-	50% Allocated on Pupil	Personalised Learning	Practical Learning Options	LEA "Top- up" for Sixth Form Pupils	led Funding (treated as Pupil Led)		Allocation Funding Sixth Form	Pay Grant 50% allocated on	Pay Grant 50% allocated on		EAL incl in (10)	
				year olds)	o a Tyour oldo,	Olass Dasca	Funding	Numbers				1 up.: 20u)	(4)	Pupils	Pupil Numbers	Actuals			(6) Total AEN
			value Nursery (£)										Total Additional				(5)		Learning needs
Place-Led or	Sorting		value Primary (£)										Pupil Led				Total LSC		associated
Pupil-Led	column for Authorities	Unit va	, , , ,								1		Funding				Funding	-	with EAL
Funding	own use	(1) School name	(2) DCSF number	£	£	£	£	£	£	£	£	£	£	£	£	£	£	£	£
		Nurserv																	
Pupil-Led		Effra Nursery School and Early Years	1043		155,995			9,969					165,963						0
Pupil-Led		Ethelred Nursery School	1049		107,246			6,014					113,260						0
Pupil-Led Pupil-Led		Holmewood Nursery School Maytree Nursery School	1058 1055		175,494 116,996			9,806 6,501					185,300 123,497						0
Pupil-Led Pupil-Led		Triangle Nursery School	1035		116,996			6,447					123,497						0
		,																NI.	
		Nursery Total		0	672,726	0	0	38,737	0	C)	0	711,463					(0
ı		Primary Allen Edwards Primary School	2808		1			25,187	24,791			1	49,978					8	
		Archbishop Sumner Church of Englar	3307					14,303	13,808				28,110						0
		Ashmole Primary School	2022					13,814	13,494				27,307						0
		Bonneville Primary School	2897					24,652	24,713				49,365						0
		Christ Church (Brixton) Church of Eng	3324					10,271	11,140				21,412						0
		Christ Church (Streatham) Church of	3329					12,388	13,886				26,274						0
		Clapham Manor Primary School	2115 5202					26,691 22,539	27,772 22,438				54,463 44,976						0
		Corpus Christi Catholic Primary Scho Crown Lane Primary School	2783		-			22,539	25,262				50,020						0
		Durand Primary School	5207					50,966	48,484				99,450						0
		Elm Wood School	2794					13,415	12,866				26,281						0
		Fenstanton Primary School	2785					31,372	31,695				63,067						0
		Glenbrook Primary School	2836					23,108	23,301				46,409						0
		Granton Primary School	2265					25,621	26,909				52,530						0
		Heathbrook Primary School	2292		1			23,336	23,301				46,636						0
		Henry Cavendish Primary School	2295 2901	1	 			25,346 21,480	23,536 21,182				48,882 42,663						0
		Henry Fawcett Primary School Herbert Morrison Primary School	2901		-			21,480 11,698	21,182 11,140				42,663 22,838						0
		Hill Mead Primary School	2898		t			28,191	25,968				54,159						0
		Hitherfield Primary School	2900		1			26,102	25,026				51,129						0
		Holy Trinity Church of England Prima	3621					24,776	27,772				52,548						0

E	RRORS/	WARNINGS ARE PRES	ENT	Add Sc	hool													
TABLE 3	a: FUND	ING PERIOD 1 (2008-09	9)							ω_			ω_			Φ_		ω _
		-								Do not delete this column			Do not delete this column			Do not delete this column		Do not delete this column
Children,	schools ar	nd Families Financial Data C	ollection							t d			ot d			S 4 G		o t d
			I	1						o iti			o iii			Do n		o iii si s
Year		2008-09	LEA Name							0 +			_ +			<u> </u>		_ +
Contact	T Brandle		Tel No															
	ſ										(8) Total AEN	identified C	annial.					
		Table 3a		AEN - ident	fied Special	educational r	needs (pupil l	ed)			educational n			AEN - Other	learning need	ds	AEN -Socia	al Need
	ŀ			5 7 77		Pupils with	or without	Pupils with	or without	1			i			1		1
					statements il-led)	statements (statements										
				4 -1	1	pupi	I-led)	Named pupil	pupil-led)	-							AEN based or EAL. Mobility	ח
		Nursery / Primary / Secondar	ry schools	Named pupil individually		Direct (SA+	Proxy (Prior Attainment)	indiv			Outreach						and FSM	
				assigned	Other	/Mobility) 50%	50% /Other	assigned resources	Other								(pupil-led)	
				resources		30%	100%	(Sp Units)		(7) Total AEN Identified			(8) Total AEN identified					
	ŀ	Unit	value Nursery (£)							Special			Special					i
		Unit	t value Primary (£)							Educational Needs (pupil-			educational needs (non-			(9) Total AEN - Other	1	(10) Total AEN -Social
Place-Led or	Sorting column for	Unit va	alue Secondary (£)							led)			pupil led)			learning need	s	Need
Pupil-Led Funding	Authorities		(2) DCSF							1								1
1 unung	own use	(1) School name	number	£	£	£	£	£	£	£	£	£	£	£	£	£	£	£
													1			1		1
		Nursery																
Pupil-Led		Effra Nursery School and Early Years	1043	0			11,982			11,982	28,920		28,920			(16,222	16,222
Pupil-Led Pupil-Led		Ethelred Nursery School Holmewood Nursery School	1049 1058	7,781			11,982 11,982			11,982 19,763	28,920 28,920		28,920 28,920			(15,388	15,388
Pupil-Led		Maytree Nursery School	1055	31,126			11,982			43,107	28,920		28,920				17,985	17,985
Pupil-Led		Triangle Nursery School	1027	0			11,982			11,982	28,920		28,920			(
		Nursery Total		38,907	C	0	59,908	0	(98,815	144,600	(144,600	(0	0 (85,898	85,898
		Drimon																
		Primary Allen Edwards Primary School	2808	31,126		36,786	44,702			112,614			0		1		152,107	152,107
		Archbishop Sumner Church of Englar	3307	54,470		27,854	22,423			104,747			0					61,921
		Ashmole Primary School	2022	31,126		14,828	23,800			69,753			C			(66,171	66,171
		Bonneville Primary School	2897	62,252		22,928	31,267			116,446		,	0			(
		Christ Church (Brixton) Church of Eng	3324	46,689		15,439	23,103			85,231			0				62,997	62,997
		Christ Church (Streatham) Church of Clapham Manor Primary School	3329 2115	15,563 46,689		19,567 32,651	11,217 29,915			46,346 109,255			0			(41,411	41,411
		Corpus Christi Catholic Primary Scho	5202	15,563		11,740	7,176			34,478			0		 			
		Crown Lane Primary School	2783	62,252		44,906	46,062			153,220			C			(141,907	141,907
		Durand Primary School	5207	23,344		26,964	71,351			121,660			C			(165,397	165,397
		Elm Wood School	2794	46,689		20,086	17,977			84,752			0			(58,942
		Fenstanton Primary School	2785	116,722		58,502	72,252			247,475			0			(221,464	
		Glenbrook Primary School Granton Primary School	2836 2265	70,033 31,126	-	41,509 53,762	43,439 39,315			154,981 124,203			0		-	(100,000	139,855
		Heathbrook Primary School	2292	23,344	1	28,112	25,408			76,864			0		 		_	88,321
		Henry Cavendish Primary School	2295	62,252	1	21,122	22,060			105,433			0			(60,850
		Henry Fawcett Primary School	2901	46,689		32,813	43,726			123,228			C			(125,550	125,550
		Herbert Morrison Primary School	2868	15,563		6,787	14,709			37,059			0			(00,100	
		Hill Mead Primary School	2898	23,344		65,674	46,257			135,275			C			(171,870	171,870
		Hitherfield Primary School	2900	85,596		43,063	42,713			171,371			0			(100,000	135,360
		Holy Trinity Church of England Prima	3621	46,689		13,444	28,228			88,361			0		1	(81,600	81

E	RRORS/	WARNINGS ARE PRESI	ENT	Add Sch	ool														
TABLE 3	a: FUND	ING PERIOD 1 (2008-09)				ø.							ø			60		ø
		•	-	_			Do not delete this column							Do not delete this column			Do not delete this column	Do not delete this column	Do not delete this column
Children,	Schools a	nd Families Financial Data C	ollection	_			ot d colt							ot d colt			ot q colt	ot d	ot d
	I			1			n og							n og this			o n this	n og this	o n this
Year		2008-09	LEA Name				<u> </u>							<u> </u>			<u> </u>	<u> </u>	ш-
0	T D		Tel No	4															
Contact	T Brandle		I EI NO	J															
		T.I. 0		o: :: :															1
		Table 3a		Site-specific f	actors(includi	ng pupil led)		School-spe	cific factors(ir	icluding pup	il led)				Budget adj	ustments			
		Nursery / Primary / Secondar	y schools	Premises Floor Area	NNDR	Capital Management Support	(11) Total Site-	Lump Sum	Small School Protection and Curriculum Protection	Split Site	Free School Meals Taken	Delegation of Paid Meals Subsidy	Dfes Teachers Pay Grant 50% Allocated on Actual	(12) Total School-	Transitional provision	Abatement of Secondary Funding	f		
		Unit	value Nursery (£))			specific							specific				(14)	(15)
		Unit	value Primary (£))			factors (including							factors (including			(13) Total budget	Minimum Funding	TOTAL BUDGET
Place-Led or	Sorting column for	Unit val	lue Secondary (£))			pupil led)							pupil led)			adjustments	Guarantee	SHARE
Pupil-Led Funding	Authorities own use	(1) School name	(2) DCSF number	£	£	£	£	£	£	£	£	£	£	£	£	£	£	£	£
														•					
Pupil-Led		Nursery Effra Nursery School and Early Years	1043	6,832	4,588	0	11,420	40,481	0		4,989		6,790	52,260		1	1 (0 724,042
Pupil-Led		Ethelred Nursery School	1049		2,772	0	10,527	40,481	6,896		4,606		3,963	55,946			((0 499,815
Pupil-Led		Holmewood Nursery School	1058		5,550	0	11,719	40,481	0		8,060		11,076	59,617			((0 757,633
Pupil-Led Pupil-Led		Maytree Nursery School Triangle Nursery School	1055 1027		4,420 3,700	0	8,065 6,500	40,481 40,481	766		5,757 3,838		6,060 1,897	52,298 46,982			((0 559,053 0 514,766
r upii-Leu		Thangle Nuisery School	1027	2,001	3,700	0	0,300	40,401	700		3,030		1,037	40,302					314,700
		Nursery Total		27,202	21,029	0	48,231	202,403	7,663	0	27,250	0	29,787	267,102	(0	((0 3,055,309
	П	Primary Allen Edwards Primary School	2808	21,940	23,100	0	45,040	9,872		0	67,549	0	17,311	94,731					0 1,886,474
		Archbishop Sumner Church of Englar	3307		23,100	0		19,744	0	0	34.542	0							0 1,072,411
	_	Ashmole Primary School	2022		11,781	0	24,262	19,744		0		0							0 1,033,111
		Bonneville Primary School	2897		22,754	0	,	9,872	0	0	52,197	0	-,	80,204			C	(0 1,815,015
		Christ Church (Brixton) Church of Eng	3324		0	30,000	37,692	19,744	27,585	0	24,947	0	3,362	75,638			C	(0 866,959
		Christ Church (Streatham) Church of	3329 2115		27,170	30,000	8,386 88,412	19,744 9,872	0	19,330	26,098 48,359	25,095	12,661 44,735	58,503 147,391		 	((0 885,249 0 2,018,656
		Clapham Manor Primary School Corpus Christi Catholic Primary Scho	5202 5202		21,170	30,000	88,412 15,400	19,744	0	19,330	48,359 16,503	25,095	23,790						0 2,018,656
		Crown Lane Primary School	2783		10,164	0		9,872	0		64,095	23,442	28,999						
		Durand Primary School	5207		0	0	42,160	9,872		57,989	124,351	37,544		229,756			((0 3,556,142
		Elm Wood School	2794	12,804	12,936	0	25,740	19,744	0	0	24,179	0	5,200	49,123			((0 1,007,539
		Fenstanton Primary School	2785		13,398	0	44,387	9,872	0	0	84,052	0	20,288	114,212			((0 2,474,292
		Glenbrook Primary School	2836		18,942	0	53,615	9,872	0	0	69,084	0	25,127				C	(0 1,844,863
		Granton Primary School	2265		16,045	0	0.,000	9,872	0	0	59,873	0	13,140		1		0		0 1,865,509
	\vdash	Heathbrook Primary School Henry Cavendish Primary School	2292 2295		21,945 23,562	0	48,129 47,001	9,872 9,872	0	0	39,915 28,785	0	44,472 33,314	94,259			-	(0 1,680,983 0 1,775,219
		Henry Fawcett Primary School	2295		23,562	0	47,001	9,872	0	0	46,440	0	22,762	71,971			-		0 1,775,219
		Herbert Morrison Primary School	2868		12,012	0	21,731	19,744	32,183	0	33,774	0	17,942						0 910,508
		Hill Mead Primary School	2898		26,450	0	52,137	9,872	0	0	91,344	12,152	6,381	119,750			C		0 2,136,017
		Hitherfield Primary School	2900		21,021	30,000		9,872	0	0	49,510	0	25,312	84,694			C	(0 1,997,910
			3621	23,904			23,904				39,915								1,718,076

Children, Schools and Families Financial Data Collection
--

Year	2008-09	LEA Name	Lambeth	LEA No.	208	Email Address	Tbrandle@lambeth.gov.uk
Contact	T Brandle	Tel No	020 7926 9721	Version No.	1	Completion Date	26 March 2008

		Table 3a		Pupils funde	ed by year/ag	e groups - ag	e-weighted fur	nding													
							Year 1	Year 2	Year 3	Year 4	Year 5	Year 6	Year 7	Year 8	Year 9	Year 10	Year 11				
		Nursery / Primary / Secondary	y schools	nursery 3 yr olds	nursery 4 yr olds	Reception	Key Sta	age 1		Key S	Stage 2			Key Stage 3	•	Key S	Stage 4	Retakes (Year 12+)	(28) LSC Pupils (Jan 2008)	(16) Total January	
	i	Unit	value Nursery (£)	4753.00434	4753.00434															2008 Pupil	(3)
		Unit	value Primary (£)	4169.51806	4169.51806	3656.34661	3656.346609	3656.34661	3207.32159	3207.32159	3207.32159	3207.32159	3207.32159							Count(FTE	Total age-
Place-Led or	Sorting	Unit val	lue Secondary (£)										4137,44485	4137.44485	4137,44485	4650,6163	3 4650.6163	3		 registered pupils) 	weighted funding
Pupil-Led Funding	Authorities own use	(1) School name	(2) DCSF number	Pupils	Pupils	Pupils	Pupils	Pupils	Pupils	Pupils	Pupils	Pupils	Pupils	Pupils	Pupils	Pupils	Pupils	Pupils	Pupils	pupils)	£
		Immanuel and St Andrew Church of B	5205	25	1	30	30	30	28	29	30	29	0							232	807.443
		Jessop Primary School	2331	35		42	26					24								216	767.320
		Johanna Primary School	2332	24		30	24		18			26								180	637.359
•		Jubilee Primary School	3000	26		55	49		55			57								388	1,339,955
İ		Julian's School	5209	0	0	60	30	30	30	30	30	29	0							239	820,433
		Kings Avenue School	2903	46	0	85	78	72	75	69	74	58	10							567	1,968,333
		Kingswood Primary School	2359	61	2	58	58	60	60	53	39	35								426	1,505,966
İ		Lark Hall Primary School (Including L	2371	34	0	58	49	41	53	52	48	49	0			1	1			384	1,328,697
		Loughborough Primary School	2905	59	1	59	55	60	60	56	58	57	0							465	1,627,267
		Macaulay Church of England Primary	3375	20	0	30	32	28	29	30	28	17	0							214	743,938
		Orchard School	3642	0	0	25	27	24	27	22	19	6	0							150	515,224
		Paxton Primary School	2459	25	0	30	30	30	30	27	27	30	0							229	796,859
		Richard Atkins Primary School	2504	27	0	56	51	44	47	40	55	57	10							387	1,332,931
		Rosendale Primary School	2899	24	0	90	90	90	90	90	90	86	0							650	2,227,004
		St Andrew's Catholic Primary School	5204	31	0	60	60	60	59	60	58	60	0							448	1,547,533
		St Andrew's Church of England Prima	3403	0	0	30	30		31			27								196	668,149
		St Anne's Catholic Primary School	5201	26		54	54		55	55	55	55	0							408	1,406,346
ļ.		St Bede's Catholic Infant School	5203	21	18	40	57	57	0	0	- v	C	5							198	739,640
		St Bernadette Catholic Junior School	5200	0	0	0	0	0	59			57								225	721,647
		St Helen's Catholic School	3641	27		39	40					33								295	1,023,488
		St John The Divine Church of Englan	3457	26		30	30		30			29								234	815,943
ļ		St John's Angell Town Church of Eng	3466	27	0	30	27		29		_	29								227	792,657
		St Jude's Church of England Primary	3491	0	0	30	27		30			30								207	702,981
		St Leonard's Church of England Prim	3493	0	0	30	28		28		_	28								198	674,115
		St Luke's Church of England Primary	3499	0	0	29	28		30			22					1			196	
,		St Mark's Church of England Primary	3502	0	0	30	30		29			24			1	 	1			189	645,249
ŀ		St Mary's Roman Catholic Primary St	5208	19	0	45	48					44					1			335	
ŀ		St Saviour's Church of England Prima St Stephen's Church of England Prim	3589 3596	26	0	30 30	30 28		30 30			23			-	 	 			209	710,742 723,443
ŀ					0												-				
ŀ		Stockwell Primary School	2902 2895	50	0	61 30	56 30		53 30			55				 	 			450 234	1,570,433
ŀ		Streatham Wells Primary School	2895 2575	24	0	30 45	30 46					30				 	 			335	. , , .
		Sudbourne Primary School Sunnyhill Primary School	2575 2578	39	0	45 53	46 51		_			57								335	, ,

this column

ERRORS/WARNINGS ARE PRESENT

TABLE 3a: FUNDING PERIOD 1 (2008-09)

Children, Schools and Families Financial Data Collection

Year	2008-09
Contact	T Brandle

Contact	T Brandle		1															
		Table 3a	Additional P	upil Led Funding									LSC Fundin	g			AEN-Learnii associated v	
			Pre-School Pupil Led	Pre-School Place	KS1 Alternat		Teachers Pay Grant				Other Place		LSC Grant	LSC Teachers	LSC Teachers			
		Nursery / Primary / Secondary schools	Funding (Nursery	Led Funding (Nursery Classes 3 & 4 year olds)	Class -Based	Ghost- Funding	50% Allocated on Pupil Numbers	Personalised Learning	Practical Learning Options	LEA "Top- up" for Sixth Form Pupils	led Funding (treated as Pupil Led)	(4)	Allocation Funding Sixth Form Pupils	Pay Grant 50% allocated on Pupil Numbers	Pay Grant 50% allocated on Actuals		EAL incl in (10)	(6) Total AEN
		Unit value Nursery (£)										Total						Learning
		Unit value Primary (£)										Additional Pupil Led				(5) Total LSC		needs associated
Place-Led or	Sorting column for	Unit value Secondary (£)										Funding				Funding		with EAL
Pupil-Led Funding	Authorities own use	(1) School name	£	£	£	£	£	£	£	£	£	£	£	£	£	£	£	£
		Immanuel and St Andrew Church of England Primary School					14,202	13,808				28,009						0
		Jessop Primary School					13,496	10,905				24,401						0
		Johanna Primary School					11,210	9,728				20,938						0
		Jubilee Primary School					24,955	25,497				50,453						0
		Julian's School					14,430	14.043				28,473						0
		Kings Avenue School					34.056	33,421				67,477						0
		Kingswood Primary School					26,488	23,928				50,416						0
		Lark Hall Primary School (Including Lark Hall Centre for Pupils with Autism)					24,465	24,399				48,864						0
		Loughborough Primary School					28,621	27,145				55,766						0
		Macaulay Church of England Primary School					13,085	12,866				25,951						0
		Orchard School					9,062	9,807				18,869						0
		Paxton Primary School					14,015	13,651				27,666						0
		Richard Atkins Primary School					22,880	23,065				45,945						0
		Rosendale Primary School					39,169	42,051				81,220						0
		St Andrew's Catholic Primary School					27,219	28,008				55,226						0
		St Andrew's Church of England Primary School					11,752	13,023				24,775						0
		St Anne's Catholic Primary School					24,735	25,733				50,468						0
		St Bede's Catholic Infant School					12,727	8,944				21,671						0
		St Bernadette Catholic Junior School					12,693	17,652				30,345						0
		St Helen's Catholic School					18,002	17,966				35,967						0
		St John The Divine Church of England Primary School					14,351	13,965				28,316						0
		St John's Angell Town Church of England Primary School					13,942	13,337				27,279						0
		St Jude's Church of England Primary School					12,364	13,886				26,250						0
		St Leonard's Church of England Primary School					11,857	13,180				25,037						0
		St Luke's Church of England Primary School					11,736	13,102				24,838						0
		St Mark's Church of England Primary School					11,349	12,474				23,823						0
		St Mary's Roman Catholic Primary School		1			20,301	21,261				41,562						0
		St Saviour's Church of England Primary School		1			12,501	14,043				26,544						0
		St Stephen's Church of England Primary School		-			12,724	11,768				24,492						0
		Stockwell Primary School		1			27,621	26,596				54,217						0
		Streatham Wells Primary School		-			14,317 20,404	14,122				28,439 41,116					-	0
		Sudbourne Primary School Sunnyhill Primary School		-			20,404	20,712			-	41,116 47,101					-	0
		Journymin Primary Scribor					23,879	23,222			l	47,101						

ERRORS/WARNINGS ARE PRESENT TABLE 3a: FUNDING PERIOD 1 (2008-09) Children, Schools and Families Financial Data Collection 2008-09 Year Contact T Brandle (8) Total AEN - identified Special AEN - Other learning needs (pupil AEN - Other learning needs Table 3a AEN - identified Special educational needs (pupil led) AEN -Social Need educational needs (non-pupil led) dependent) Pupils with or without Pupils with or without Pupils with statements statements (place-led and statements (place-led (pupil-led) pupil-led) treated as pupil-led) AEN based or EAL, Mobility amed pur (9) Total Nursery / Primary / Secondary schools Outreach Named pup Proxy (Prio Direct (SA and FSM indiv AEN - Other individually Attainment Other /Mobility) assigned (pupil-led) 50% /Other assigned learning 50% (7) Total AFN (8) Total AFN needs (pupil (Sp Units) Identified identified dependent Unit value Nursery (f Educationa educational 9) Total AE (10) Total Unit value Primary (f leeds (pupil needs (non-- Other AFN -Socia Sortina Place-Led o Unit value Secondary (£ pupil led) Need column for led) arnina nee Pupil-Led Authorities Funding (1) School name £ £ £ £ £ £ £ own use Immanuel and St Andrew Church of England Primary School 62.25 12.051 17.10 91.409 51.17 51.176 Jessop Primary School 7.78 17,042 25,03 49,857 55,87 55,876 Johanna Primary School 23,344 15,090 17,44 55,881 63,90 63,907 54 470 47 276 550 47 125 694 125 695 Juhilee Primary School 39 97 692 197 Julian's School 23,344 13,857 11,176 48,377 33,078 33,078 70,033 63,579 278,597 479,067 191,933 191,933 66.859 Kings Avenue School Kingswood Primary School 46.689 47.791 43,803 138,282 128.042 128.042 Lark Hall Primary School (Including Lark Hall Centre for Pupils with Autism) 46,689 49,951 48,27 824,34 969,258 157,97 157,978 155,690 Loughborough Primary School 62,252 44,698 39,689 146,638 155,69 22,24 Macaulay Church of England Primary School 62.25 15.128 9.07 86.457 22,24 Orchard School 7,124 19,389 26,513 74,31 74,311 31,126 21,502 13,900 66,527 44,484 44,484 Paxton Primary School Richard Atkins Primary School 23,344 24,600 38,421 86,365 130.75 130,757 46,689 25,291 37,176 109,156 90,737 90,737 Rosendale Primary School 38,907 9.751 15,438 64,096 75,84 75,841 St Andrew's Catholic Primary School St Andrew's Church of England Primary School 15,181 13,31 28,497 41,45 41,455 St Anne's Catholic Primary School 46,689 50,407 30,159 127,255 132,05 132,059 15,563 13.386 53.378 53.378 St Bede's Catholic Infant School 11.122 40.071 St Bernadette Catholic Junior School 54.470 12,608 15 560 82.647 37,11 37,117 St Helen's Catholic School 15,563 19,341 20,361 55,265 106,943 106,943 St John The Divine Church of England Primary School 15 563 5.623 11 896 33.082 67.25 67 250 St John's Angell Town Church of England Primary School 23,344 37,863 22,185 83,392 84,86 84,864 St Jude's Church of England Primary School 23,344 11,579 9,786 44,710 37,97 37,970 St Leonard's Church of England Primary School 38.907 8.020 9.710 56.637 20.99 20.992 St Luke's Church of England Primary School 38,907 20,253 14,484 73,644 28,43 28,432 55,581 43,425 43,425 St Mark's Church of England Primary School 23,344 22,778 9,459 42 536 74 968 74 968 St Mary's Roman Catholic Primary School 7 781 21 427 13 327 St Saviour's Church of England Primary School 15,563 17,626 13,44 46,630 29,96 29,966 St Stephen's Church of England Primary School 31.126 14.570 16.385 62.081 61.76 61.765 46.68 30,899 134.11 134.113 Stockwell Primary School 33.735 111.323 Streatham Wells Primary School 38,90 9,531 12,71 61,152 46,03 46,03

79,082

168,130

17,165

55.748

15,228

42.349

46,689

70.033

Sudbourne Primary School

Sunnyhill Primary School

58,437

135.013

58,437

135,013

		ERRORS/WARNINGS ARE PRESENT				Add Scho	201														
		ERRORS/WARRINGS ARE FRESENT				Aud Sch															
TABLE :	3a: FUNI	DING PERIOD 1 (2008-09)			Φ_				Φ_							Φ_			Φ_	Φ_	Φ_
		, ,	_		Do not delete this column				Do not delete this column							Oo not delete this column			Oo not delete this column	o not delete this column	o not delete his column
Children,	Schools a	and Families Financial Data Collection	_		ot d				co d							ot d			ot d colt	ot d	co d
	1		1		n or				o di							o n			n of his	n of side	n o
Year		2008-09																		<u> </u>	
Contact	T Brandle		_																		
		Table 3a	AEN -Social Nee	ed (not pupil	dependent)	Site-specific fa	actors(includi	ng pupil led)		School-spec	ific factors(in	cluding pupi	I led)				Budget adju	stments			
			1 1						1												
											Small School				Dfes						
		Nursery / Primary / Secondary schools			(12 Total	Premises	NNDR	Capital Management		Lump Sum	Protection and	Split Site	Free School	Delegation of Paid Meals	Teachers Pay Grant		Transitional	Abatement of Secondary			
		Nuisery / Primary / Secondary schools		<u> </u>	AEN -Social	Floor Area	NNDR	Support		Lump Sum	Curriculum	Split Site	Meals Taken	Subsidy	50% Allocated on		provision	Funding			
					Need (not				(11)		Protection				Actual	(12)					
					<u>pupil</u> dependent)				Total Site-							Total School-					
		Unit value Nursery (£)		аоронаон,				specific factors							specific factors			(13)	(14) Minimum	(15) TOTAL
	Sorting	Unit value Primary (£)						(including							(including			Total budget	Funding	BUDGET
Place-Led or Pupil-Led	column for	Unit value Secondary (£)						pupil led)							pupil led)			adjustments	Guarantee	SHARE
Funding	Authorities own use	(1) School name			£	£	£	£	£	£	£	£	£	£	£	£	£	£	£	£	£
		Immanuel and St Andrew Church of England Primary School				9,783	0	0	9,783	19,744	0	0	18,422	4,742	13,878	56,787			0	0	1,044,607
		Jessop Primary School				22,792	15,708	0	38,500	9,872	13,793	0	30,320	0	9,042	63,027			0	0	998,980
		Johanna Primary School				15,013	11,550	0	26,563	19,744	40,000	0	27,250	0	9,714	96,708			0	0	901,356
		Jubilee Primary School				21,601	53,130	0	74,731	19,744	0	0	28,785	0	45,077	93,606			0	77,294	2,453,930
		Julian's School Kings Avenue School				11,968 34,042	2,795 26,565	0	14,763 60,607	19,744 19,744	0	19,330	13,049 81,749	0	12,836 14,798	45,629 135,621			0	0	990,754 2,903,038
		Kingswood Primary School				23,723	21,021	0	44,744	9,872	0	19,330	70,235	0	13,309	93,416			0	0	1,960,865
		Lark Hall Primary School (Including Lark Hall Centre for Pupils with Autism)				26,981	28,067	0	55,048	19,744	0	0	63,327	0	40,047	123,118			0	0	2,682,963
		Loughborough Primary School				29,024	24,255	0	53,279	9,872	0	0	65,630	0	24,000	99,501			0	0	2,138,141
		Macaulay Church of England Primary School				10,816	0	0	10,816	19,744	0	0	12,282	0	10,565	42,591			0	0	931,999
		Orchard School				23,005	0	0	23,005	19,744	40,000	0	38,764	0	0	98,508			0	0	756,429
		Paxton Primary School				10,540	13,167	0	23,707	19,744	0	0	20,725	0	7,490	47,959			0	0	1,007,202
		Richard Atkins Primary School Rosendale Primary School				25,758 37,702	22,176 36,960	0	47,934 74.662	9,872 9,872	0	0	63,327 34,158	10,572	15,263 15,924	99,033 59,954			0	0	1,742,965 2,642,733
		St Andrew's Catholic Primary School	 			18,895	0de,ac	0	18.895	9,872	0	0	20,725	21,934	15,924 43,682	96,213			0	0	1,857,803
		St Andrew's Church of England Primary School				8,639	0	0	8,639	19,744	0	0	17,655	2.,354	4,973	42,372			0	0	813,887
		St Anne's Catholic Primary School				15,731	0	0	15,731	9,872	0	0	42,602	18,772	5,919	77,165			0	0	1,809,024
		St Bede's Catholic Infant School				8,994	0	0	8,994	19,744	40,000	0	17,271	10,374	8,007	95,396			0	0	959,149
		St Bernadette Catholic Junior School				10,138	0	0	10,138	19,744	0	0	20,341	10,967	19,562	70,614			0	0	952,507
		St Helen's Catholic School				13,309	0	0	13,309	19,744	0	0	33,391	0	28,423	81,557			0	0	1,316,530
		St John The Divine Church of England Primary School	 			20,007	1,536	0	21,543	19,744	0	0	29,169	0	9,469	58,382			0	0	1,024,516
		St John's Angell Town Church of England Primary School St Jude's Church of England Primary School	 	-		9,096 11,061	0	0	9,096 11,061	19,744 19,744	0	0	32,623 21,109	0	15,751 3,872	68,118 44,725			0	0	1,065,407 867,696
	-	St Leonard's Church of England Primary School	 			8,142	0	0	8,142	19,744	0	0	6,908	0	3,853	30,505			0	0	815,428
		St Luke's Church of England Primary School	† †			8,008	0	0	8,008	19,744	0	0	17,271	0	9,433	46,448			0	0	848,621
		St Mark's Church of England Primary School				18,839	0	0	18,839	19,744	1,533	0	16,887	0	5,805	43,968			0	0	830,885
		St Mary's Roman Catholic Primary School				16,204	0	0	16,204	19,744	0	0	22,260	22,823	23,551	88,378			0	0	1,417,900
		St Saviour's Church of England Primary School				19,928	0	0	19,928	19,744	0	0	11,514	0	5,345	36,602			0	0	870,413
		St Stephen's Church of England Primary School				10,729	0	0	10,729	19,744	15,325	0	30,320	0	3,440	68,829			0	0	951,340
		Stockwell Primary School				25,111	27,258	0	52,369	9,872	0	0	56,035	13,338	21,482	100,727			0	0	2,023,182
	-	Streatham Wells Primary School Sudbourne Primary School	+ +			9,917 17,593	13,398 17,787	0	23,315 35,380	19,744 19,744	0	0	19,190 29,169	0	18,728 7,995	57,662 56,907			0	0	1,030,623
		Sunnyhill Primary School	 	 -		17,593	23,447	30,000		9,872	0	0	57,570	n	18,395	85,837			0	0	1,864,858
		yy Johoo				11,512	20,777	55,000	,110	0,012	v	U	0.,010		10,000	00,001			V	U	.,001,000

runding for Serv Secondary pupils with Serv in receipt of individually assigned resources in Academies

Children, Schools and Families Financial Data Collection

Year		2008-09	LEA Name	Lambeth			LEA No.	208	Email Addre	ess	Tbrandle@	lambeth.gov	<u>cuk</u>
Contact	T Brandle		Tel No	020 7926 972	21		Version No.	1	Completion	Date	26 March 20	800	
		Table 3a		Pupils funded	d by year/age	groups - ag	e-weighted fur	nding					

		Table 3a		Pupils funde	ed by year/a	ge groups - a	ge-weighted fu	nding													
							Year 1	Year 2	Year 3	Year 4	Year 5	Year 6	Year 7	Year 8	Year 9	Year 10	Year 11				
		Nursery / Primary / Secondary schools		nursery 3 yr olds	nursery 4 yr olds	Reception	Key St	age 1		Key S	Stage 2			Key Stage 3		Key S	Stage 4	Retakes (Year 12+)	(28) LSC Pupils (Jan 2008)	(16) Total January	
		Unit	t value Nursery (£)	4753.00434	4753.00434															2008 Pupil	(3)
			t value Primary (£)	4169.51806	4169.51806	3656.34661	3656.346609	3656.34661	3207.32159	3207.32159	3207.32159	3207.32159	3207.32159						1	Count(FTE	Total age
Place-Led or	Sorting		lue Secondary (£)										4137.44485	4137.44485	4137.44485	4650.6163	4650.6163	3		registered pupils)	weighted funding
Pupil-Led Funding	column for Authorities own use	(1) School name	(2) DCSF number	Pupils	Pupils	Pupils	Pupils	Pupils	Pupils	Pupils	Pupils	Pupils	Pupils	Pupils	Pupils	Pupils	Pupils	Pupils	Pupils	F=F)	£
		Telferscot Primary School	2591		(29	29	30		29		28	0							228	791,7
		The Reay Primary School	5206		(30	30	30		30		28								234	813,8
		Vauxhall Primary School	2617			29	23			24		29	0							207	723,2
		Walnut Tree Walk Primary School	2626			31	37	29		39		27	0							253	879,
		Woodmansterne Primary School	2657		(60	60			60		60								468	
		Wyvil Primary School	2664	78	4	60	60	60	62	51	54	53	0							482	1,703,
		Primary Total (excluding middle deemed)		1,600	34	2,776	2,637	2,614	2,587	2,491	2,450	2,420	40	0	0	0) (1		19,649	68,197,
		Primary Middle Deemed																			
		Frimary Middle Deemed			1						l	1				1	1			0	
			•		l .	ı	•					l .				l .					
		Middle Deemed Primary Total		0	C	0	0	0	0	C	0	0	0	0	0	0) (0	
		Primary Total		1,600	34	2,776	2,637	2,614	2,587	2,491	2,450	2,420	40	0	0	0) ()		19,649	68,197,2
		runung tot ben primary pupils with ben in receipt of individually assign Academies	ea resources in																		
		Secondary																			
		Archbishop Tenison's School	5403										96	116	99				46	536	
		Bishop Thomas Grant Catholic Secondary School	5401										201	198					0	933	4,045,
		Charles Edward Brooke School	4509										136	146					72	823	3,273,
		Dunraven School	5402								<u> </u>		212	188	180				218	1,196	4,250,
		La Retraite Roman Catholic Girls' School	5400								<u> </u>		143	148					168	888	
	—	Lilian Baylis Technology School	4321										126	124	127				0	624	2,708,
		London Nautical School	5405								1	l	118	117	115 144				91	660	
		Norwood School St Martin in the Fields High School for Girls	4223 5404								_		155 150	138 157	144				169	714 885	3,096,
	—	St Martin in the Fields High School for Girls Stockwell Park School	4322								1	1	150 203	157	139				169	973	4,213,
		The Elmgreen School	4731								 		180	180	201 n	1/8	100	1	1 0	360	
		Secondary Total (excluding middle deemed)	4701						0	(0	0	1,720	1,716	1,469	1,442	1,481		0 764	8,592	
		Secondary Middle Deemed	1														1	1			
			L								1	l				l	1	1	<u> </u>	0	<u> </u>
		Middle Deemed Secondary Total							0	(0	0	0	0	0	0	0		0 0	0	
									0			0	1,720	1.716	1,469	1,442	2 1,481		0 764	8,592	33,887,9

		ERRORS/WARNINGS ARE PRESENT																	
BLE 3	a: FUNI	DING PERIOD 1 (2008-09)		_									0 -				0 -		
		and Families Financial Data Collection		_									Do not delete this column				Do not delete this column		
iaren, a	schools a	and Families Financial Data Collection		-									o to				0 101 0		
ar		2008-09	LEA Name										B E				S #		
ntact	T Brandle		Tel No	1															
				-															
		Table 3a		Additional P	upil Led Funding									LSC Fundir	ng		,	AEN-Learn associated	
				Pre-School		KS1 Alterna Ro		Teachers							LSC	LSC			
				Pupil Led	Pre-School Place	- Ku	nes	Pay Grant			LEA "Top-	Other Place		LSC Grant Allocation	Teachers Pay Grant	Teachers			
		Nursery / Primary / Secondary schools		Funding (Nursery	Led Funding (Nursery Classes			50% Allocated on	Personalised Learning	Practical Learning Options	up" for Sixth	led Funding (treated as		Funding	50%	Pay Grant 50%		EAL incl in (10)	ı
				Classes 3 & 4	3 & 4 year olds)	Class -Based	Ghost- Funding	Pupil	Louining		Form Pupils	Pupil Led)		Sixth Form Pupils	allocated on Pupil	allocated on		(10)	ı
				year olds)			runuing	Numbers						Fupiis	Numbers	Actuals			
													(4) Total				4		4
			Jnit value Nursery (£ Jnit value Primary (£		-								Additional	-		1	(5)	-	
e-Led or	Sorting		t value Secondary (£										Pupil Led Funding			<u> </u>	 Total LSC Funding 		1
pil-Led	column for Authorities	Oil		1									Funding				Funding		1
unding	own use	(1) School name	(2) DCSF number	£	£	£	£	£	£	£	£	£	£	£	£	£	£	£	
		Telferscot Primary School	259					13.926	13.729				27.656						╀
		The Reay Primary School	520		1			13,926	13,729				28,279	1					╁
		Vauxhall Primary School	2617	7	1			12,720	11,925				24,645	5					٠
		Walnut Tree Walk Primary School	2620	6				15,475	15,220				30,695	5					T
		Woodmansterne Primary School	2657	7				28,685	28,008				56,693	3					
		Wyvil Primary School	2664	4				31,098	28,165				59,263	3					
Į.																			
,		Primary Total (excluding middle deemed)		()	0	(1,200,842	1,196,800	0		0	2,397,642	2					0
		Primary Total (excluding middle deemed) Primary Middle Deemed		(0	C	1,200,842	1,196,800	0		0	2,397,642						0
ļ			1	((0	C	1,200,842	1,196,800	0		0	2,397,642)					0
						0	C	1,200,842	1,196,800	0		0	2,397,642						0
ı		Primary Middle Deemed				0	C	1,200,842	1,196,800	0		0	2,397,642						0
ı		Primary Middle Deemed					C	0	q	0			C						0
		Primary Middle Deemed				0	C	1,200,842	1,196,800	0		0	2,397,642						0
ı		Primary Middle Deemed Middle Deemed Primary Total Primary Total Primary Total Primary Total Primary Total Primary Total Primary Total Primary Total	igneo resources im			0	C	0	q	0		0	C						0
1		Primary Middle Deemed Middle Deemed Primary Total Primary Total	іднеа тезошсез III			0	C	0	q	0			C						0
		Primary Middle Deemed Middle Deemed Primary Total Primary Total				0	C	1,200,842	q	0		0	2,397,642	2	5.366	12.900	228.31	4	0
· · · · · · · · · · · · · · · · · · ·		Primary Middle Deemed Middle Deemed Primary Total Primary Total Primary Total Primary Total Primary Total Primary Total Primary Total Primary Total Primary Total Primary Total Primary Total Primary Total Primary Total Primary Total Primary Total Primary Total Primary Middle Deemed Primary Middle Deemed	5403 540	3		0	C	1,200,842 36,337 69,365	74,458 136,946	0 0 14,527 29,288		0	2,397,642 2,397,642 125,322 235,610	2 210,045) () ()	0	0
'		Primary Middle Deemed Middle Deemed Primary Total Primary Total Primary Total Primary Total Primary Total Primary Total Primary Total Primary Total Primary Total Primary Total Primary Total Primary Total Primary Total Primary Total Primary Total Primary Middle Deemed Primary Total Primary Middle Deemed Primary Total Primary Middle Deemed Primary Total Primary Tot	5403 540 4509	3		0	C	1,200,842 1,200,842 36,337 69,365 56,128	74,458 136,946	29,298 26,295		0	2,397,642 2,397,642 125,322 235,610 184,654	2 210,048 0 (0	8,399	16,240	519,81	0	0
'		Primary Middle Deemed Middle Deemed Primary Total Primary Total Primary Total Primary Total Primary Total Primary Total Primary Total Primary Total Primary Total Primary Total Primary Total Primary Total Primary Total Primary Total Primary Total Primary Middle Deemed Primary Total Primary Middle Deemed Primary Total Primary Middle Deemed Primary Total Primary Total Primary Middle Deemed Primary Total 540: 540: 4509 5400	3		0	C	36,337 69,365 67,283	74,458 136,946 102,231 138,862	29,298 26,295 32,301		0	2,397,642 2,397,642 125,322 235,610 184,654 244,046	2 210,048 (1 495,178 1 1,301,801	8,399 25,429	16,240 21,87	519,81 1,349,10	0	0	
		Primary Middle Deemed Middle Deemed Primary Total Primary Total Primary Total Primary Total Primary Total Primary Total Primary Total Primary Total Primary Total Primary Total Primary Total Primary Total Primary Total Primary Total Primary Total Primary Middle Deemed Primary Total Primary Middle Deemed Primary Total Primary Middle Deemed Primary Total Primary Middle Deemed Primary Total Primary Tot	540; 540; 450; 540; 540;	3 1 3 2 2		0	C	36,337 69,365 56,128 72,883	74,458 136,946 102,231 138,862 104,625	29,298 26,295 32,301 22,968		0	2,397,642 125,322 235,610 184,654 244,046 181,161	2 210,048 0 (0	8,399	16,240	519,81	0	0
		Primary Middle Deemed Middle Deemed Primary Total Middle Deemed Primary Total Primary Total	540° 540° 4509 540° 5400 432°	3 1 3 3 2 2 2 2 3 1		0	C	1,200,842 1,200,842 36,337 69,365 56,128 72,883 72,883 46,441	1,196,800 74,458 136,946 102,231 138,862 104,625 90,260	29,298 26,295 32,301 22,968 20,046		0	2,397,642 2,397,642 125,322 235,610 184,654 244,046 1156,741	2 210,049 2 2 210,049 3 495,175 5 1,301,801 867,404	8,399 25,429 19,597	16,240 9 21,874 15,053	519,81 1,349,10 902,05	0	0
		Primary Middle Deemed Middle Deemed Primary Total Primary Total	5403 5403 4503 54003 54004 4323 5404	3 1 3 2 2 5		0	C	1,200,842 36,337 69,365 56,128 72,883 53,568 46,441 42,293	74,458 136,946 102,231 138,862 104,625 90,260	29,298 26,295 32,301 22,968 20,046 17,774		0	2,397,642 125,322 236,610 184,654 244,046 181,161 143,165,747	2 210,048 0 (4 4495,176 1,301,807 867,404 2 473,212	8,399 25,429	16,240 21,87	519,81 1,349,10 902,05 495,22	0 8 5 4 0 7	0
		Primary Middle Deemed Middle Deemed Primary Total Middle Deemed Primary Total Primary Total	540° 540° 4509 540° 5400 432°	3 1 3 3 2 2 0 0		0	C	1,200,842 1,200,842 36,337 69,365 56,128 72,883 72,883 46,441	1,196,800 74,458 136,946 102,231 138,862 104,625 90,260	29,298 26,295 32,301 22,968 20,046		0	2,397,642 2,397,642 125,322 235,610 184,654 244,046 1156,741	2 210,048 0 (1 495,178 867,400,801 1 71,188 1 71,188	8,399 25,429 19,597	16,240 9 21,874 15,053	519,81 1,349,10 902,05	0 8 5 5 4 0 0 7 0 0 0 0 0 0 0 0 0 0 0 0 0 0 0 0	0
1		Primary Middle Deemed Middle Deemed Primary Total Middle Deemed Primary Total Primary Total	5400 5400 4509 5400 5400 4322 5400 4223	3 3 3 3 3 3 4		0	C	1,200,842 1,200,842 36,337 69,365 56,128 72,883 53,568 46,441 42,293 53,090	74,458 136,946 102,231 138,862 104,625 90,260 83,796	29,298 26,295 32,301 22,968 20,046 17,774 22,481		0	2,397,642 235,610 184,854,046 181,161 156,747 183,862	2 210,048 0 (1 495,178 867,400,801 1 71,188 1 71,188	8,399 25,429 19,597 0 (10,615	16,24(21,874 15,053 11,398	519,81 1,349,10 902,05 0 495,22 171,18	0 8 5 5 4 0 0 7 0 0 0 0 0 0 0 0 0 0 0 0 0 0 0 0	0
		Primary Middle Deemed Middle Deemed Primary Total Primary Total	540: 540: 450: 540: 540: 432: 5400: 422: 540:	3 3 3 4 2 2 3 3 4 4 2 2		0	C	36,337 99,365 55,128 72,883 53,568 46,441 42,233 53,090 53,170	74,458 136,946 102,231 138,862 104,625 90,260 13,796 104,625	29,298 26,295 32,301 22,968 20,046 17,774 22,481 21,913		0	2,397,642 125,322 235,610 184,654 244,046 155,747 143,862 181,863	2 210,048 2 210,049 2 495,178 495,178 5 1,301,801 867,404 (2 473,213 5 171,18(8) 961,006 6 6	8,399 25,429 19,597 0 (10,615	16,24(21,874 15,053 11,398	519,81 1,349,10 902,05 0 495,22 171,18	0 8 5 5 4 0 0 7 0 0 0 0 0 0 0 0 0 0 0 0 0 0 0 0	0
		Primary Middle Deemed Middle Deemed Primary Total Primary Total	5400 5401 4509 5400 4321 5400 4221 5402 4221 5402	3 3 3 4 2 2 3 3 4 4 2 2		0		1,200,842 1,200,842 36,337 69,365 56,128 46,441 42,293 53,090 53,170 72,238 25,539	1,196,800 1,196,800 74,458 136,946 102,231 138,862 104,625 90,260 104,625 106,780 145,565 86,190	29,298 26,295 32,301 22,968 20,046 17,774 22,481 21,913 29,623		0	2,397,642 125,322 236,610 184,654 244,046 181,161 143,862 181,962 181,1962 181,1962 181,1962	2 210,048	(6) 8,399 25,429 19,597 (7) 10,615 (7) 19,714 (7) (7)) (0) 16,24() 21,87() 15,05:) (11,398() (11,658() (0	519,81 1,349,10 902,05 495,22 171,18 992,37	0 8 5 4 4 0 0 7 0 0 4 4 0	0
		Primary Middle Deemed Middle Deemed Primary Total Primary Total Primary Total Prunuing on Serv primary pupils with Serv in receipt or individually assistant and a conformation of the primary Secondary Architecture (Secondary School Bishop Thomas Grant Catholic Secondary School Charles Edward Brooke School Dunraven School La Retraite Roman Catholic Girls School Luillan Baylis Technology School London Nautical School Norwood School St Martin in the Fields High School for Girls Stockwell Park School The Elmgreen School Secondary Total (excluding middle deemed)	5400 5401 4509 5400 4321 5400 4221 5402 4221 5402	3 3 3 4 2 2 3 3 4 4 2 2		0	c	1,200,842 1,200,842 36,337 69,365 56,128 72,883 53,568 46,441 42,233 53,060 63,170 72,238	74,458 138,946 102,231 138,862 104,625 90,260 104,625 106,780	29,298 26,295 32,301 22,968 20,046 17,774 22,481 21,913	C	0	2,397,642 125,322 235,610 184,654 244,046 181,161 156,747 143,865 180,196	2 210,048	(6) 8,399 25,429 19,597 (7) 10,615 (7) 19,714 (7) (7)) (0) 16,24() 21,87() 15,05:) (11,398() (11,658() (0	519,81 1,349,10 902,05 495,22 171,18 992,37	0 8 5 4 4 0 0 7 0 0 4 4 0	0
		Primary Middle Deemed Middle Deemed Primary Total Primary Total	5400 5401 4509 5400 4321 5400 4221 5402 4221 5402	3 3 3 4 2 2 3 3 4 4 2 2		0	C	1,200,842 1,200,842 36,337 69,365 56,128 46,441 42,293 53,090 53,170 72,238 25,539	1,196,800 1,196,800 74,458 136,946 102,231 138,862 104,625 90,260 104,625 106,780 145,565 86,190	29,298 26,295 32,301 22,968 20,046 17,774 22,481 21,913 29,623	C	0	2,397,642 125,322 236,610 184,654 244,046 181,161 143,862 181,962 181,1962 181,1962 181,1962	2 210,048	(6) 8,399 25,429 19,597 (7) 10,615 (7) 19,714 (7) (7)) (0) 16,24() 21,87() 15,05:) (11,398() (11,658() (0	519,81 1,349,10 902,05 495,22 171,18 992,37	0 8 5 4 4 0 0 7 0 0 4 4 0	
		Primary Middle Deemed Middle Deemed Primary Total Primary Total	5400 5401 4509 5400 4321 5400 4221 5402 4221 5402	3 3 3 4 2 2 3 3 4 4 2 2		0	C	1,200,842 1,200,842 36,337 69,365 56,128 46,441 42,293 53,090 53,170 72,238 25,539	1,196,800 1,196,800 74,458 136,946 102,231 138,862 104,625 90,260 104,625 106,780 145,565 86,190	29,298 26,295 32,301 22,968 20,046 17,774 22,481 21,913 29,623	C	0	2,397,642 125,322 236,610 184,654 244,046 181,161 143,862 181,962 181,1962 181,1962 181,1962	2 210,048	(6) 8,399 25,429 19,597 (7) 10,615 (7) 19,714 (7) (7)) (0) 16,24() 21,87() 15,05:) (11,398() (11,658() (0	519,81 1,349,10 902,05 495,22 171,18 992,37	0 8 5 4 4 0 7 0 0 4 4 0	
		Primary Middle Deemed Middle Deemed Primary Total Primary Total Primary Total Prunuing on Serv primary pupils with Serv in receipt or individually assistant and a conformation of the primary Secondary Architecture (Secondary School Bishop Thomas Grant Catholic Secondary School Charles Edward Brooke School Dunraven School La Retraite Roman Catholic Girls School Luillan Baylis Technology School London Nautical School Norwood School St Martin in the Fields High School for Girls Stockwell Park School The Elmgreen School Secondary Total (excluding middle deemed)	5400 5401 4509 5400 4321 5400 4221 5402 4221 5402	3 3 3 4 2 2 3 3 4 4 2 2		0	C	1,200,842 1,200,842 36,337 69,365 56,128 46,441 42,293 53,090 53,170 72,238 25,539	1,196,800 1,196,800 74,458 136,946 102,231 138,862 104,625 90,260 104,625 106,780 145,565 86,190	29,298 26,295 32,301 22,968 20,046 17,774 22,481 21,913 29,623	C		2,397,642 125,322 236,610 184,654 244,046 181,161 143,862 181,962 181,1962 181,1962 181,1962	2 210,048	(6) 8,399 25,429 19,597 (7) 10,615 (7) 19,714 (7) (7)) (0) 16,24() 21,87() 15,05:) (11,398() (11,658() (0	519,81 1,349,10 902,05 495,22 171,18 992,37	0 8 5 4 4 0 7 0 0 4 4 0	
		Primary Middle Deemed Middle Deemed Primary Total Primary Total	5400 5401 4509 5400 4321 5400 4221 5404 4221 5404	3 3 4 2 2 3 3 4 2 2 3 3 4 4 2 2 3 3 4 4 2 2 3 3 4 4 2 2 3 3 4 4 2 2 3 3 3 4 4 5 2 3 3 3 4 4 5 2 3 3 3 4 4 5 2 3 3 3 4 5 2 3 3 3 4 5 2 3 3 3 4 5 2 3 3 3 4 5 2 3 3 3 4 5 2 3 3 3 4 5 2 3 3 3 4 5 2 3 3 3 3 4 5 2 3 3 3 3 4 5 2 3 3 3 3 4 5 2 3 3 3 3 4 5 2 3 3 3 3 4 5 2 3 3 3 3 4 5 2 3 3 3 3 4 5 2 3 3 3 3 4 5 2 3 3 3 3 4 5 2 3 3 3 3 4 5 2 3 3 3 3 4 5 2 3 3 3 3 4 5 2 3 3 3 3 4 5 2 3 3 3 3 4 5 2 3 3 3 3 4 5 2 3 3 3 3 4 5 2 3 3 3 3 4 5 3 3 3 3 3 4 5 3 3 3 3 3 4 5 3 3 3 3		0		1,200,842 1,200,842 36,337 69,365 56,128 46,441 42,293 53,090 53,170 72,238 25,539	1,196,800 1,196,800 74,458 136,946 102,231 138,862 104,625 90,260 104,625 106,780 145,565 86,190	29,298 26,295 32,301 22,968 20,046 17,774 22,481 21,913 29,623	C	0	2,397,642 125,322 236,610 184,654 244,046 181,161 143,862 181,962 181,1962 181,1962 181,1962	2 210,048	(6) 8,399 25,429 19,597 (7) 10,615 (7) 19,714 (7) (7)) (0) 16,24() 21,87() 15,05:) (11,398() (11,658() (0	519,81 1,349,10 902,05 495,22 171,18 992,37	0 8 5 4 4 0 7 0 0 4 4 0	
		Primary Middle Deemed Middle Deemed Primary Total Primary Total	5400 5401 4509 5400 4321 5400 4221 5404 4221 5404	3 3 4 2 2 3 3 4 2 2 3 3 4 4 2 2 3 3 4 4 2 2 3 3 4 4 2 2 3 3 4 4 2 2 3 3 3 4 4 5 2 3 3 3 4 4 5 2 3 3 3 4 4 5 2 3 3 3 4 5 2 3 3 3 4 5 2 3 3 3 4 5 2 3 3 3 4 5 2 3 3 3 4 5 2 3 3 3 4 5 2 3 3 3 4 5 2 3 3 3 3 4 5 2 3 3 3 3 4 5 2 3 3 3 3 4 5 2 3 3 3 3 4 5 2 3 3 3 3 4 5 2 3 3 3 3 4 5 2 3 3 3 3 4 5 2 3 3 3 3 4 5 2 3 3 3 3 4 5 2 3 3 3 3 4 5 2 3 3 3 3 4 5 2 3 3 3 3 4 5 2 3 3 3 3 4 5 2 3 3 3 3 4 5 2 3 3 3 3 4 5 2 3 3 3 3 4 5 2 3 3 3 3 4 5 3 3 3 3 3 4 5 3 3 3 3 3 4 5 3 3 3 3		0		1,200,842 1,200,842 36,337 69,365 56,128 46,441 42,293 53,090 53,170 72,238 25,539	1,196,800 1,196,800 74,458 136,946 102,231 138,862 104,625 90,260 104,625 106,780 145,565 86,190	29,298 26,295 32,301 22,968 20,046 17,774 22,481 21,913 29,623	C	0	2,397,642 125,322 236,610 184,654 244,046 181,161 143,862 181,962 181,1962 181,1962 181,1962	2 210,048	(6) 8,399 25,429 19,597 (7) 10,615 (7) 19,714 (7) (7)) (0) 16,24() 21,87() 15,05:) (11,398() (11,658() (0	519,81 1,349,10 902,05 495,22 171,18 992,37	0 8 5 4 4 0 7 0 0 4 4 0	

		ERRORS/WARNINGS ARE PRESENT																				
TABLE :	a: FUN	IDING PERIOD 1 (2008-09)								a e			ate u			e u			ete nr			e e
Children,	Schools	and Families Financial Data Collection		-						Do not delete this column			Do not delete this column			Do not delete this column			Do not delete this column			Do not delete this column
Year		2008-09	LEA Name	Ī						Dor			Do r this			Dor			Dor			Dor
Contact	T Brandle	9	Tel No	1																		
		Table 3a		AEN - identi	fied Special	educational r	needs (pupil l	ed)			(8) Total AEN educational r	N - identified S needs (non-pu	pecial pil led)	AEN - Ot	her learning no		AEN - Other	learning need	ds	AEN -Social	Need	
					statements il-led)	statements (or without place-led and I-led)	Pupils with statements treated as	(place-led]							AEN based on		
		Nursery / Primary / Secondary schools		Named pupil individually assigned resources	Other	Direct (SA+ /Mobility) 50%	Proxy (Prior Attainment) 50% /Other 100%	Named pupil indiv assigned resources (Sp Units)	Other	(7) Total AEN	Outreach		(8) Total AEN -			(9) Total AEN - Other learning needs (pupil dependent)	<u> </u>			EAL, Mobility and FSM (pupil-led)		
			nit value Nursery (£))						Special Educational			Special educational			dopondoni			(9) Total AEN			(10) Total
Place-Led or	Sorting		nit value Primary (£) value Secondary (£))						Needs (pupil- led)			needs (non- pupil led)			1			- Other learning need:			AEN -Social Need
Pupil-Led Funding	column for Authorities own use	s (1) School name	(2) DCSF number	£	£	£	£	£	£	£	£	£	£			£	£	£	£	£	£	£
		Telferscot Primary School The Reay Primary School	2591 5206	7,781 46,689		16,511 20,859	12,737 11,945			37,030 79,492			0		-				(41,940 40,737		41,940 40,737
		Vauxhall Primary School	2617			22,911	24,955			86,773			0						,	106,273		106,273
		Walnut Tree Walk Primary School	2626			21,368	20,420			72,914			0							82,039		82,039
		Woodmansterne Primary School Wyvil Primary School	2657 2664			38,634 51,006	28,677 44,733	285,272		106,218 466,607			0			1	1			122,307 170,543		122,307 170,543
		Primary Total (excluding middle deemed)		2,357,776	(1,608,559	1,608,559	1,938,686	(7,513,580	0	(0	C	() () (0 0		5,358,364	C	5,358,364
		Primary Middle Deemed	1	1	1	1				1 0						ı	1	1	1 ,			T 0
			ı										ı y		l .	I.	I.			1		
		Middle Deemed Primary Total		0	(0	0	0		0	0		0			C	0			0	C	0
		Primary Total		2,357,776	(1,608,559	1,608,559	1,938,686	(7,513,580	O	(0			C	0	0 0	0	5,358,364	C	5,358,364
		runding for bein primary pupils with bein in receipt or individually assign Academies	neu resources in							0												
		Secondary																				
		Archbishop Tenison's School	5403			32,638	39,332			144,147			0			()		(69,314		69,314
	 	Bishop Thomas Grant Catholic Secondary School Charles Edward Brooke School	5401 4509			38,607 82,313	57,217 95,431			201,281 201,726		-	0		-	0		-	0	117,320 199,817		117,320 199,817
		Dunraven School	5402	132,366		42,799	72,071			247,236			0)			141,739		141,739
		La Retraite Roman Catholic Girls' School	5400			49,466	41,582			113,467			0			C			(101,727		101,727
		Lilian Baylis Technology School London Nautical School	4321 5405			139,820 20,367	113,565 35,124			322,080 153,270			0			- 0		 	- 0	255,252 65,591		255,252 65,591
		Norwood School	4223	55,597		133,514	94,212			283,323			0)		(172,946		172,946
		St Martin in the Fields High School for Girls Stockwell Park School	5404 4322			52,271 164,707	52,027 180.016	76,156		234,561 419,969			0			C			(89,353 390,019		89,353 390,019
		The Elmgreen School	4731			32,434	48.886			111,061			0							77,574		77,574
		Secondary Total (excluding middle deemed)		737,568	(788,936		76,156		0 2,432,124	0	(0	C) () (0 0		1,680,651	C	1,680,651
		Secondary Middle Deemed																				
						1				0			0		l	((0
		Middle Deemed Secondary Total		0	(0	0	0	(0 0	0	(0		<u> </u>	C	0 0	0 0		0	C	0
		Secondary Total		737,568	(788,936	829,463	76,156	(2,432,124	0		0			C	0	0	0	1,680,651	C	1,680,651
		runding for Serv Secondary pupils with Serv in receipt of individually ass in Academies	signea resources	167,143						167,143												

		ERRORS/WARNINGS ARE PRESENT					Add Scho	pol														
TABLE 3	a: FUN	DING PERIOD 1 (2008-09)				n n				ete n n							ete nn			nn nn	n n	n n
Children,	Schools a	and Families Financial Data Collection		•		Do not delete this column				Do not delete this column							Do not delete this column			Do not delete this column	Do not delete this column	to not delet
Year		2008-09	LEA Name		i	e ‡				8 #							8 =			B B	e t	S #
Contact	T Brandle	3	Tel No]																		
		Table 3a		AEN -Social Nee	ed (not pupil dep	pendent)	Site-specific fa	actors(includi	ng pupil led)		School-spec	ific factors(in	cluding pupi	I led)				Budget adj	ustments			
		Nursery / Primary / Secondary schools	nit value Nursery (£)		AEN Ne	2 Total N -Social eed (not pupil pendent)	Premises Floor Area	NNDR	Capital Management Support	(11) Total Site- specific	Lump Sum	Small School Protection and Curriculum Protection	Split Site	Free School Meals Taken	Delegation of Paid Meals Subsidy	Dfes Teachers Pay Grant 50% Allocated on Actual	(12) Total School specific	Transitional provision	Abatement o Secondary Funding		(14)	(15)
			nit value Nursery (£) nit value Primary (£)							factors							factors			(13)	Minimum	TOTAL BUDGET
Place-Led or Pupil-Led	Sorting column for		value Secondary (£)							(including pupil led)							(including pupil led)			Total budget adjustments	Funding Guarantee	SHARE
Funding	Authorities own use	(1) School name	(2) DCSF number			£	£	£	£	£	£	£	£	£	£	£	£	£	£	£	£	£
		Telferscot Primary School The Reay Primary School	2591 5206				11,905 13,754	13,629	0	25,534 13,754	19,744 19,744	0	0	17,271 15,352	11,658	5,655	42,670	3			0	966,621 1,023,252
		Vauxhall Primary School	2617				25,758	17,094	0	42,852	19,744	13,793	0	47,591	0	10,802	91,930)		(0	1,075,692
		Walnut Tree Walk Primary School Woodmansterne Primary School	2626 2657				33,024 22,771	17,325 30,723	0	50,349 53,494	19,744 9,872	0	0	31,472 28,017	0	10,741	61,95			(0	1,177,819 2,017,413
		Wyvil Primary School Wyvil Primary School	2657				25,861	25,064	0	50,924	19,744	0	0	72,154	0	58,975					0	2,601,780
		Primary Total (excluding middle deemed)		0	0	0	1,147,995	725,070	120,000	1,993,065	947,701	224,211	115,979	2,338,493	229,414	972,379	4,828,176	6	0 0	(77,294	90,365,337
		Primary Middle Deemed								0						1		ol	1		1	0
			*		-														1		1	
		Middle Deemed Primary Total					O	0	0	0	0	0	0	0	0	C) (0	0
		Primary Total					1,147,995	725,070	120,000	1,993,065	947,701	224,211	115,979	2,338,493	229,414	972,379	4,828,176	6	0 0	(77,294	90,365,337
		running for Serv primary pupils with Serv in receipt or individually assign	nea resources in																			
		Academies Secondary																				
		Archbishop Tenison's School	5403			0	45,885	0	0	45,885	29,616	75,000	0	28,869		81,203	214,68			(0	2,946,876
		Bishop Thomas Grant Catholic Secondary School Charles Edward Brooke School	5401 4509			0	97,453 82,185	0	0	97,453 82,185	9,872 9,872	0	96,649	56,924 121,167		77,307 102,226	144,103		1		0	4,841,258 4,791,602
		Dunraven School	5402			0	100,978	0	0	100,978	9,872	0	57,989	115,881		137,694	321,43	3		,	0	6,655,202
		La Retraite Roman Catholic Girls' School	5400			0	72,593	0	0	72,593	9,872	0	0	54,891		94,756					0	4,654,709
		Lilian Baylis Technology School London Nautical School	4321 5405			0	66,525 78,488	142,296	0	208,821 78,488	19,744 19,744	1,595	0	171,585 47,166		60,427 71,750	251,756		 		0	3,903,176 3,543,283
		Norwood School	4223			0	83,294	60,060	0	143,354	9,872	0	0	94,331		84,593	188,79	3		(0	4,236,080
		St Martin in the Fields High School for Girls Stockwell Park School	5404 4322			0	78,083 124,633	15.569	30,000 30,000	108,083 170,202	9,872 9,872	0	0	78,474 260,224		73,366 35,585	161,71°				0	4,868,913 5,746,338
	<u> </u>	The Elmgreen School	4322 4731			0	124,633 20,556	15,569	30,000	170,202 68,112	9,872 29,616	75,000	0	260,224 53,671		35,585	158,28		!		0	2,016,242
		Secondary Total (excluding middle deemed)		0	0	0	850,673	235,481	90,000		167,822	151,595	154,638	1,083,182	0	818,906	2,376,143	3 (0 0	(0	48,203,677
		Secondary Middle Deemed		1	- 1	21						1						d .	1			
		1		<u> </u>		0				0					l	L	<u> </u>	4	<u> </u>		1	. 0
		Middle Deemed Secondary Total					0	0	0	0	0	0	0	q	0	C)			(0	0
		Secondary Total					850,673	235,481	90,000	1,176,154	167,822	151,595	154,638	1,083,182	0	818,906	2,376,143	3	0	(0	48,203,677
		Funding for SEN secondary pupils with SEN in receipt of individually ass in Academies	signeu resources																			

NO ERRORS/WARNINGS

Add School

TABLE 3b: FUNDING PERIOD 1 (2008-09)

	ABLE 3b: FUNDING PERIOD 1 (2008-09) ildren, Schools and Families Financial Data Collection Table 3b - School level information													Do not delete this column
Year	2008-09	LEA Name	Lambeth			LEA No.	208	Email Addr	ess	Tbrandle@	lambeth.gov.	uk	Do not delete this column	₫ ₽
Contact	T Brandle	TEL.	020 7926 972	.1		Version No.	1	Completion	n Date	26 March 2	800		j	
	Table 3b		Place-led fund	ding										
	Special schools		Band 1	Band 2	Band 3	Outreach							(16) Total	(3) Total Place-led
Sorting column for		Unit value (£)	17352.03518	12532.0254	9640.01955	4820.009773							places	funding
Authorities own use	(1) School name	(2) DCSF number	Places	Places	Places	Places	Places	Places	Places	Places	Places	Places		£
	Elm Count Colored	7445	I 0	50	20	40	ı	1	1		ı	1	400	4 004 004
	Elm Court School Lansdowne School	7115 7001		59 56		10		 					100 135	
	The Livity School	7001			09	10		+	-	 	 		80	
	The Michael Tippett School	7194	_		0	10							80	
	Turney Primary and Secondary Special Sc				85	10							165	
	Special Total		140	185	186	50		0 0			0		560	6,770,668

NO ERRORS/WARNINGS

Add School

TABLE 3b: FUNDING PERIOD 1 (2008-09)

Children, Schools and Families Financial Data Collect

Year	2008-09	LEA Name
Contact	T Brandle	TEL.

	Table 3b		Pupil-led Fu	unding								
Sorting	Special schools		Nursery	KS1	KS2	KS3	KS4	Sixth Form	Teachers Pay Grant 50% Allocated on Pupil Numbers	Personalised Learning	Practical Learning Options	(4) Total Pupil-led
column for		Unit value (£)										funding
Authorities own use	(1) School name (2) DCSF number		£	£	£	£	£	£	£	£	£	£
	Elm Court School	7115	0	0	0	65,178	60,521	0	22,568	11,013	3,084	162,365
	Lansdowne School	7001	0	0	0	93,517	74,855	0	30,229	15,801	3,814	218,217
	The Livity School	7194	7,140	21,287	47,231	0	0	0	13,583	4,236	0	93,477
	The Michael Tippett School	7195	0	0	0	35,423	20,705	47,692	18,640	5,985	1,055	129,500
	Turney Primary and Secondary Special Sc	5950	0	33,808	52,723	49,592	30,261	7,337	31,190	13,714	1,542	220,167
		F										
	Special Total	7,140	55,095	99,953	243,710	186,341	55,029	116,211	50,751	9,496	823,725	

	NO ERRORS/WARNINGS		Add Sch	nool											
	Bb: FUNDING PERIOD 1 (20)		į	Do not delete this column		Do not delete this column				Do not delete this column					Do not delete this column
Year	2008-09	LEA Name		ŏ ≠		ŏ ≠				ŏ ≠					ă ≑
Contact	T Brandle	TEL.													
	Table 3b		AEN -Learnii associated w	•	AEN -Social	Need	Site-specific	c factors (i	ncluding pup	il-led)	School-spe	ecific factors	s (including	pupil led)	
	Special schools		EAL incl in (10)	(6) Total AEN - Learning needs associated	AEN based on EAL, Mobility and FSM (pupil- led)	(10) Total AEN -Social Need	Premises Floor Area	NNDR	Capital Management Support	(11) Total Site-specific factors (including	Lump Sum	Split Site	Free School Meals Taken	Teachers Pay Grant 50% Allocated on Actual	(12) Total School- specific factors (including
Sorting column for		Unit value (£)		with EAL						pupil-led)					pupil led)
Authorities own use	(1) School name	(2) DCSF number	£	£	£	£	£	£	£	£	£	£	£	£	£
			1						1	1	1		1		1
	Elm Court School	7115		0	23,804	23,804	92,144	0	30,000		60,303	0	20,707	45,867	126,906
	Lansdowne School	7001 7194		0	33,825	33,825	54,368 76,718	0	0	54,368 76,718	30,151 60,303	0	10,110		74,468
	The Livity School The Michael Tippett School	7194		0	31,402 24,031	31,402 24,031	80,949	0	0	80,949			16,503 10,978	9,348	86,154 71,281
	Turney Primary and Secondary Special So			0	47,825	47,825		0	0			0		·	93,481
	Special Total		0	0	160,886	160,886	375,009	0	30,000	405,009	241,211	C	95,308	115,771	452,290

	NO ERRORS/WARNINGS		Add Sc	hool		
	Bb: FUNDING PERIOD 1 (200 Schools and Families Financial D			Do not delete this column	Do not delete this column	Do not delete this column
Year	2008-09	LEA Name		8 €	9 €	9 €
Contact	T Brandle	TEL.				
	Table 3b		Budget adj	ustments		
	Special schools		Transitional provision	(13) Total budget	(14) Minimum Funding	(15) TOTAL BUDGET
Sorting column for		Unit value (£)		adjustments	Guarantee	SHARE
Authorities own use	(1) School name	(2) DCSF number	£	£	£	£
	Is. 0 .01 .	7445			٥	4 500 000
	Elm Court School	7115		0	0	1,520,202
	Lansdowne School The Livity School	7001 7194		0	0	1,796,756 1,550,593
	The Michael Tippett School	7194		0	0	1,568,603
	Turney Primary and Secondary Special So			0	0	2,176,425
	Special Total		0	0	0	8,612,578

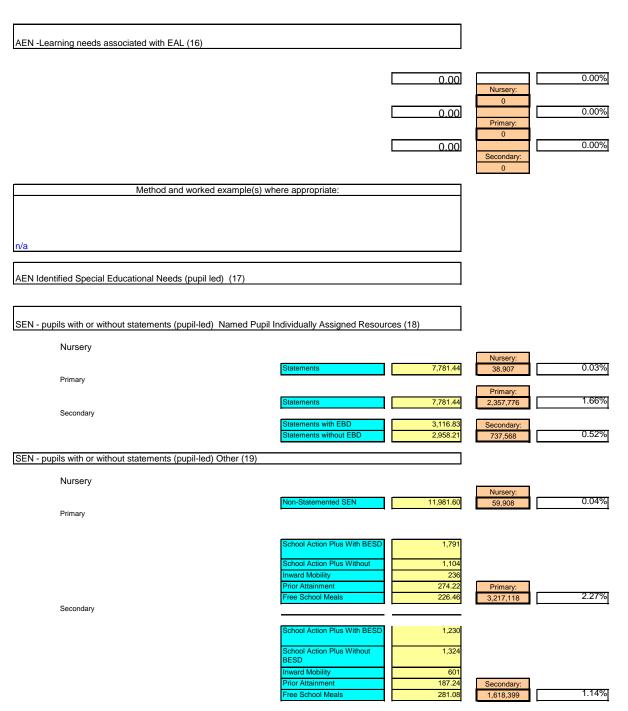
2008/2009 Section 52 Budget Statement

Table 4

Funding Factors Methodology

	chools and Far	nilies Financi	al Data Colle	ection				T	able 4: Funding Fac
	20	08-09	LEA Name	Lambeth		LEA No	208	Email Address	Tbrandle@lambeth
tact	T Brandle		Tel.	020 7926 9721		Version No.	1	Completion Date	26/03/2008
		ry, Primary		ndary Schoo	ols	•		·	
PLIPIL (COUNT ARRAN			-					
				t dates and work	ed example(s) where appropria	ate:			
					(3) Band, Range or Level	(4) Unit Value £	(5) Total allocated through factor	(6) % of Nursery, Primary & Secondary budgets	
AGE-W	EIGHTED FUND	DING (7)	1		Weighting Ratios (8)				
	Key Stage	School Year		pupils' ages as at ugust 2008)					Pupil numbers (
	-	Nursery		I in Nurseries	n/a	4,753.00	Nursery		
	-	Nursery Reception	2-4 yr old	I in Primaries	1.3 1.14	4,169.52 3,656.35	1,699,199.05	1.20%	1,6
	1	1		5	1.14	3,656.35 3,656.35			2, ¹
	-	3		7	1.14	3,207.32			2,0
	2	4 5		8 9	1	3,207.32 3,207.32			2,4
		6		10	1	3,207.32			2,4
	3	7 8		11 12	1.29 1.29	4,137.44 4,137.44	Primary:	1	1,7
	-	9 10		13 14	1.29 1.45	4,137.44 4,650.62	68,197,214.75 Secondary:	48.15%	1,4
	4	11		15	1.45	4,650.62	33,887,918.42	23.93%	1,4
year.	•	al pupil numbe	ers from the I	OfES PLASC/SI	ere appropriate: _ASC to calculate the fundir e protected with additional p				
PRE-SC	CHOOL Pupil-Le	d Funding (Nu	rsery Classes	s) (10)					
			ry 3 year olds ry 4 year olds				Nursery: 0 Primary:	0.00%	
		Method	and worked	example(s) who	ere appropriate:		<u> </u>	I	
n/a									
	CHOOL Place-Le	ed Funding (No	ursery Classe	s) (11)					
n/a PRE-SC	CHOOL Place-Le		ursery Classe 3-4 year olds		345	1,950	Nursery: 672,726	0.48%	
	CHOOL Place-Le	Nursery	3-4 year olds		345	1,950		0.48%	
	CHOOL Place-Le	Nursery	3-4 year olds			1,950	672,726 Primary:		

KS 1 ALTERNATIVE FUNDING ROUTES FROM 1/9/03 (i.e. not by AWPU) (12)				
Class-based	0.00	Nursery: 0	0.00%	
Class-based	0.00	Primary:	0.00%	
OldSS-DdSeu	<u> </u>		0.00 %	
Ghost funding	0	Nursery: 0	0.00%	
Ghost funding	0	Primary: 0	0.00%	
Method and worked example(s) where appropriate:				
n/a				
Iwa				
Difference in funding for pupils educated additionally at F.E colleges, work based				
learning providers or other providers of more practical learning options				
Method and worked example(s) where appropriate:				
wethou and worked example(s) where appropriate.				
n/a				
FUNDING OF SIXTH FORM PUPILS FROM LEA FUNDS (13)				
"Top-up"	0.00	0	O	
7.7				
		Secondary:		
Method and worked example(s) where appropriate:		0		
n/a				
OTHER PLACE-LED FUNDING TREATED AS PUPIL-LED such as in boarding units and	hostels (14)			
		Nurserv:		
Teachers Pay Grant 50%	Weighted pupil units	38,737	0.03%	
Teachers Pay Grant 50%	Weighted pupil units	Primary:	1.609/1	
Personalised Learning	78.45	2,397,642	1.69%	
Teachers Pay Grant 50% Personalised Learning	Weighted pupil units 239.42	Secondary:		
Practical Learning Options	81.16	1,992,616	1.41%	
Method and worked example(s) where appropriate:				
LSC GRANT ALLOCATION FUNDING SIXTH FORM PUPILS (15)				
FTE Pupils (LSC Funded)	<mark>764</mark>	4,479,833	3.16%	
		Secondary:		
		4,658,072		
Method and worked example(s) where appropriate:	_			
The Authority has funded schools with sixth forms in accordance with the allocation receive the financial year.	ed from the LSC for			
Fifty percent of the Teachers Pay Grant from the LSC is allocated based on weighted January numbers.	uary PLASC pupil			
Fifty percent of the Teachers Pay Grant from the LSC is allocated as a percentage of actu-	al payments for for			



Method and worked example(s) where appropriate:

Nursery and Primary Schools receive an allocation based on the number of statements as recorded on the January PLASC/SLASC. Secondary Schools receive an allocation on the number of statements with and without behavioural difficulties in their statement as recorded on January PLASC.

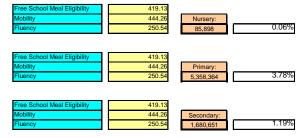
Nursery Schools receive equal allocations for non statemented SEN Pupils.

Primary Schools receive 50% of their non statemented SEN Allocation based on Direct Indicators (School Action plus with and without BESD and Mobility) and 50% based on Proxy Indicators (FSM Eligibility Prior Attainment). Some Primary Schools also receive a separate allocation for pupils in Special Units attached to their schools.

Secondary Schools receive 50% of their non statemented SEN Allocation based on Direct Indicators (School Action plus with and without BESD and Mobility) and 50% based on Proxy Indicators (FSM Eligibility Prior Attainment). Some Primary Schools also receive a separate allocation for pupils in Special Units attached to their schools.

Resources (20) 0.00% 1.37% 1,938,686 Secondary 0.05% Method and worked example(s) where appropriate: Primary Schools with Special Units with a designated special education need specialism attract additional funding calculated on places and pupils variables. Secondary Schools with Special Units with a designated special education need specialism attract additional SEN - pupils with or without statements (place-led treated as pupil-led) Other (21) Nursery 0.00% Primary 0.00% Secondary 0.00% Method and worked example(s) where appropriate: AEN - Identified Special Educational Needs (not pupil led) (22) 4,820.01 0.10% 144600 0.00% 0.00 0.00% 0.00 Method and worked example(s) where appropriate: Nursery Schools receive places funding for Outreach work AEN - Other Learning Needs (23) 0.00% 0.00% 0.00%

SEN - pupils with or without statements (place-led treated as pupil-led) Named Pupil Individually Assigned



Method and worked example(s) where appropriate:

The Additional Education Needs budget is 5% of the ISB planned budget. The AEN budget is split 60% allocated to Free School Meals, 30% to Fluency in English and 10% to inward mobility. Unit values are obtaine by dividing the available budgets by the unit values in all schools.

Site - Specific Factors (including pupil-led) (25)

Nursery			
Nuisery	Premises	7.89	
	NNDR	Actuals	Nursery:
	Capital Management Support	30,000.00	48,231
Primary			-
	Premises	7.89	
	NNDR	Actuals	Primary:
	Capital Management Support	30,000.00	1,993,065
Secondary			
	Premises	7.89	
	NNDR	Actuals	Secondary:
	Capital Management Support	30,000.00	1,176,154

Method and worked example(s) where appropriate:

Available budget for floor area is allocated on actual internal floor area.

National Non Domestic Rate allocations are based on actuals.

Capital Management support is one-off sum available to eligible schools undertaking capital programmes exceeding £1.5M

School-Specific Factors (including pupil led) (26)

Nursery			
,	Lump Sum	40,480.64	
	Small School Protection	1,532.51	
	Split Site	n/a	
	Free School Meals Taken	2.02	
	Delegation of Paid Meals	n/a	Nursery:
	Teachers Pay Grant 50%	Actuals	267,102
Primary			
	Lump Sum	9,871.88	
	Small School Protection	1,532.51	
	Split Site	19,329.75	
	Free School Meals Taken	2.02	
	Delegation of Paid Meals	0.52	Primary:
	Teachers Pay Grant 50%	Actuals	4,828,176
Secondary			
	Lump Sum	9,871.88	
	Curriculum Protection	1,594.67	
	Split Site	19,329.75	
	Free School Meals Taken	2.14	
	Delegation of Paid Meals	n/a	Secondary:
	Teachers Pay Grant 50%	Actuals	2.376.143

Method and worked example(s) where appropriate:

Nursery Schools receive equal lump sums. Primary and Secondary schools receive an allocation on the basis of points for planned size ranges.

Small schools allocations are made to nursery schools where the roll falls below 60 pupils. Primary schools receive an allocation when their roll (excluding Nursery roll) falls below 190 pupils, a ceiling of £40,000 applies.

Secondary Schools receive Curriculum Protection where their roll (excluding Sixth form pupils) falls below 570, a ceiling of £75,000 applies.

Split site allocations are determined on the bases of points by derived by ranges of distance and major roads

The Free School Meal Take up allocation is determined by mulitpliying the number of of meals taken on PLASC day by 190 by the unit value.

Primary Schools receive an allocation for paid school meals subsidy using the January PLASC.

Fifty percent of the Teachers Pay Grant is allocated as a percentage of actual payments for for 2005/06.

BUDGET ADJUSTMENTS (27)	
TRANSITIONAL PROVISION (28)	
	Nursery:
	0 Primary:
	0
	Secondary:
Method and worked example(s) where appropriate:	
n/a	
ABATEMENT OF Secondary (11-16) FUNDING arising from operation of the LEA's formula (29)	
	Secondary:
Method and worked example(s) where appropriate:	Ü
n/a	
MINIMUM FUNDING GUARANTEE (30)	Nursery:
	0
	Primary:
	77,294 Secondary:
	0
Method and worked example(s) where appropriate:	
Some schools receive an additional top-up allocation in order to meet the Minimum Funding Guarantee level of	
funding.	
TOTAL FUNDS AVAILABLE TO MAINSTREAM SCHOOLS (31)	
TOTAL TONDO AVAILABLE TO MAINGTREAM SOTIOGES (51)	Nursery:
	3,055,309 Primary:
	90,365,337
	Secondary:
Method and worked example(s) where appropriate:	48,203,677
1.477	

SPECIAL SCHOOLS (32)

PLACE-LED FUNDING (33)

Band 1	17,352
Band 2	12,532
Band 3	9,640
Band 4	4,820

Special 6 770 668

Method and worked example(s) where appropriate:

Places in one or more bands are allocated based on approved designation and are allocated to each school as follows:

Band 1: Pupils with severe cognitive delay, diagnosed with autistic spectrum disorders and other complex disabilities, profound and multiple learning difficulties, medical needs, rare chromosome syndromes and physical sensory needs.

Band 2: Pupils have a severe cognitive delay, are profoundly deaf, educationally blind or have profound sensory impairment

Band 3: Pupils with social and communication needs, including a diagnosis of autism, with a combination of special educational needs such as; hearing impairment, visual impairment and speech and language difficulty. Band 4: Identifies pupils suitable for Outreach Services. Pupils working a key stage below age related expectations who may have; speech and language diffuculty, hearing or visual impairments, social and communication difficulty, specific learning difficulty needs.

PUPIL-LED FUNDING (34)

Nursery	1,427.90
KS1	1,252.16
KS2	1,098.39
KS3	1,416.92
KS4	1,592.66
Sixth Form	1,834.31
Teachers Pay Grant 50% Allocated on Pupil numbers	Weighted pupil units
Personalised Learning KS1 & KS2	78.45
Personalised Learning KS3	239.42
Practical Learning Options KS4	81.16

Special 823,725

Method and worked example(s) where appropriate:

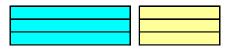
The Authority uses actual pupil numbers from the January PLASC return to calculate weigheted key stage funding for the financial year.

Fifty percent of the Teachers Pay Grant is allocated based on weighted January PLASC pupil numbers.

Personalised Learning Grant is allocated based on pupil numbers as at January PLASC.

Practical Learning Options Grant is allocated based on actual KS4 pupils as at January PLASC.

AEN - LEARNING NEEDS ASSOCIATED WITH EAL (35)



Special 0

Method and worked example(s) where appropriate:

n/a

AEN - SOCIAL NEED (36)

Free School Meal Eligibility	419.13
Mobility	444.26
Fluency	250.54

Special 160.886

Method and worked example(s) where appropriate:

The Additional Education Needs budget is 5% of the ISB planned budget. The AEN budget is split 60% allocated to Free School Meals, 30% to Fluency in English and 10% to inward mobility.

Unit values are obtained by dividing the available budgets by the unit values in all schools.

SITE - SPECIFIC FACTORS (Including pupil-led) (37

Premises
NNDR
Capital Management Support

28.44 Actuals 30,000.00

> 30,151.39 16,121.56

> > 2.0

2.14

Actuals

Special 405,009

Method and worked example(s) where appropriate:

Available budget for floor area is allocated on actual internal floor area.

National Non Domestic Rate allocations are based on actuals.

Capital Management support is one-off sum available to eligible schools undertaking capital programmes exceeding £1.5M

SCHOOL - SPECIFIC FACTORS (Including pupil-led) (38)

Lump Sum
Split Site
Primary Free School Meals
Taken
Secondary Free School Meals
Taken
Teachers Pay Grant 50%
Allocated on Actual

Special 452,290

Method and worked example(s) where appropriate:

Special schools receive an allocation on the basis of points for planned size range.

Split site allocations are determined on the bases of points by derived by ranges of distance and major roads between sites.

The Free School Meal Take up allocation is determined by mulitpliying the number of of meals taken on PLASC day by 190 by the unit value.

Fifty percent of the Teachers Pay Grant is allocated as a percentage of actual payments for for 2005/06.

BUDGET ADJUSTMENTS e.g transitional provision (39)

Method and worked example(s) where appropriate:

Special 0

n/a

MINIMUM FUNDING GUARANTEE (40)

Method and worked example(s) where appropriate:

Special

Some schools receive an additional top-up allocation in order to meet the Minimum Funding Guarantee level of funding.

TOTAL FUNDS AVAILABLE TO SPECIAL SCHOOLS (41)

Special 8,612,578

TOTAL FUNDS AVAILABLE TO ALL SCHOOLS (42)

All Schools 150,236,901

2009/2010 Section 52 Budget Statement

Table 1

LA Level Information

TABLE 1: FUNDING PERIOD 2(2009-10)

Children, Schools and Families Financial Data Collection Table 1 - Local Authority Information

Year	2009-10	LEA Name	Lambeth	LEA No.	208	Email Address	Dkomolafe@lambeth.gov.uk
Contact	D Komolafe	TEL.	020 7926 9732	Version No.	1	Completion Date	8/4/08

	Nursery	Primary	Secondary	Special	Gross	Income	Net
1 SCHOOLS BUDGET	(a)	(b)	(c)	(d)	(e)	(f)	(g)
1.0.1 Individual Schools Budget	3,205,402	94,916,125	51,033,283	9,029,438	158,184,248		158,184,248
1.0.2 School Standards Grant - Maintained Schools	105,360	3,129,168	1,339,087	207,101	4,780,716	4,780,716	0
1.0.3 School Standards Grant - Pupil Referral Units	0	15,450	38,598	0	54,048	54,048	0
1.0.4 School Standards Grant (Personalisation) - Maintained Schools		914,167	1,185,321	27,412	2,126,900	2,126,900	0
1.0.5 School Standards Grant (Personalisation) - Pupil Referral Units		1,772	3,544	0	5,316	5,316	0
1.0.6 School Development Grant	100,022	4,033,437	5,410,376	116,261	9,660,095	9,660,095	0
1.0.7 Other Standards Fund Allocation - Devolved	92,145	2,929,081	900,066	95,193	4,016,486	4,016,486	0
1.0.8 Threshold and Performance Pay - Devolved	0	0	0	0	0		0
1.0.9 Expenditure for Education of Children under 5s in Private, voluntary/ independent settings	3,680,000				3,680,000	0	3,680,000
1.1.1. Cupport for schools in financial difficulty							
1.1.1 Support for schools in financial difficulty	0	0	0	0	0	0	0
1.1.2 School-specific contingencies	15,151	1,083,636	331,759	19,453	1,450,000	0	1,450,000
1.2.1 Provision for pupils with SEN (including assigned resources)	0	0	0	1,150,152	1,150,152	0	1,150,152
1.2.2 Provision for pupils with SEN, provision not included in line 1.2.1	0	0	0	0	0	0	0
1.2.3 Support for inclusion	7,679	429,276	177,682	11,176	625,813	127,813	498,000
1.2.4 Fees for pupils at independent special schools & abroad	0	0	0	3,727,172	3,727,172	0	3,727,172
1.2.5 SEN transport	0	0	0	0	0	0	0
1.2.6 Fees to independent schools for pupils without SEN	0	0	0	0	0	0	0
1.2.7 Inter-authority recoupment	0	0	0	4,873,046	4,873,046	1,431,500	3,441,546
1.2.8 Contribution to combined budgets	7,449	409,859	163,110	9,564	589,983	0	589,983

- 1.3.1 Pupil Referral Units
- 1.3.2 Behaviour Support Services
- 1.3.3 Education out of school
- 1.3.4 14 16 More practical learning options
- 1.3.5 Central expenditure on Education of Children under 5s
- 1.4.1 School Meals nursery, primary and special schools
- 1.4.2 Free School Meals eligibility
- 1.4.3 Milk
- 1.4.4 School Kitchens repair and maintenance
- 1.5.1 Insurance
- 1.5.2 Museum and Library Services
- 1.5.3 School admissions
- 1.5.4 Licences/subscriptions
- 1.5.5 Miscellaneous (not more than 0.1% total net SB)
- 1.5.6 Servicing of schools forums
- 1.5.7 Staff costs supply cover (not sickness)
- 1.5.8 Supply cover long term sickness
- 1.5.9 Termination of Employment Costs
- 1.6.1 School Development Grant Non-Devolved
- 1.6.2 Other Standards Fund Allocation Non-Devolved
- 1.6.3 Other Specific Grants
- 1.6.4 Performance Reward Grant
- 1.7.1 Capital Expenditure from Revenue (CERA) (Schools)
- 1.7.2 Prudential borrowing costs
- 1.8.1 TOTAL SCHOOLS BUDGET

0	1,161,354	3,838,646	0	5,000,000	0	5,000,000
9,713	0	231,356	14,556	255,625	0	255,625
0	0	0	0	0	0	0
		0	0	0	0	0
16,891,428				16,891,428	12,903,678	3,987,750
94,292	4,204,368		107,511	4,406,170	3,309,876	1,096,294
0	0	0	0	0	0	0
4,656	88,482		0	93,139	82,024	11,115
3,975	177,245		4,533	185,753	0	185,753
0	0	0	0	0	0	0
0	0	0	0	0	0	0
2,715	141,594	62,838	3,958	211,104	0	211,104
0	0	0	0	0	0	0
0	0	0	0	0	0	0
0	0	0	0	0	0	0
0	0	0	0	0	0	0
0	0	0	0	0	0	0
0	0	0	0	0	0	0
21,118	1,171,824	474,459	27,291	1,694,692	1,694,692	0
66,447	3,687,096	1,492,867	85,870	5,332,280	5,332,280	0
8,685	481,953	195,138	11,224	697,000	697,000	0
0	0	0	0	0		0
		0				
0	0	0	0	0	0	
0	0	0	0	0	0	0
24,316,237	118,975,888	66,878,131	19,520,910	229,691,167	46,222,424	183,468,742
<u> </u>	<u> </u>		النسنسا	االتنسنسا	· · · · · · · · · · · · · · · · · · ·	<u> </u>

9 Capital Expenditure (excl.CERA)

105,212	1,537,449	549.263	182,050	2,373,973	2,373,973	0
103,212	1,557,448	343,203	102,030	2,313,313	2,313,313	U

MEMORANDUM ITEMS

10 Expenditure covered by LSC Grant - Include below the part of the expenditure recorded in individual lines in the Schools budget that is supported by the Learning and Skills Council.

10a.1 SIXTH FORM - Allocation from LSC for 16+ funding for secondary schools (included in expenditure 1.0.1 column (c))

10a.2 SIXTH FORM - Allocation from LSC for 16+ funding for special schools (included in expenditure 1.0.1 column (d))

10b.1 Sixth form element included at 1.2.1 above for pupils with SEN (including assigned resources)

10b.2 Sixth form element included at 1.2.2 above for pupils with SEN, provision not included in line 1.2.1

10b.3 Sixth form element included at 1.2.4 above for pupils at independent special schools and abroad

10b.4 Sixth form element included at 1.2.6 above for pupils at independent schools (without SEN)

10c.1 LSC Threshold and Performance Pay Costs (included in expenditure at 1.0.1 columns c and d)

10c.2 LSC Threshold and Performance Pay Costs (Devolved) (included in expenditure at 1.0.8 columns c and d)

4,479,833	0	4,479,833	4,479,833	0
0	641,331	641,331	641,331	0
0	0	0	0	0
0	0	0	0	0
0	0	0	0	0
181,982	0	181,982	181,982	0
0	0	0	0	0

TΑ	BL	.E	1	N	Ο.	TΕ	S
----	----	----	---	---	----	----	---

Note that the information you provide in this section will be taken into account when returned to DCSF.

LSC Schools	£4,661,815
LSC CRI	£641,331
Total LSC	£5,303,146

DSG Schools £153,522,434 DSG CRI £23,983,224 DSG Total £177,505,658

Total Schools Block

Table 1 £182,808,803

2009/2010 Section 52 Budget Statement

Table 2

School level information summary

TABLE 2: FUNDING PERIOD 2 (2009-10)

TABLE	2: FUNDI	NG PERIOD 2 (2009-10)																	
Children,	Schools a	nd Families Financial Data Collection								Table 2 -	- School level	l information							
	_								1				:]						
Year		2009-10	LEA Name	Lambeth			LEA No.	208	Email Addres	ss	Tbrandle@lan	nbeth.gov.uk							
Contact	T Brandle		TEL.	020 7926 9721			Version No.	1	Completion I	Date	26 March 200	8							
	-							-			•		<u> </u>						
		r					_				1								
	Sort	Nursery / Primary / Secondary schools Sort	Sort	(3) Total age- weighted funding	(4) Total Additional Pupil Led Funding	(5) Total LSC Funding	(6) Total AEN- Learning needs associated with EAL	(7) Total AEN - Identified Special Educational Needs (pupilled)	(8) Total Identified Special Educational Needs (non pupil-led)	(9) Total AEN - Other learning needs	(10) Total AEN - Social Need	(11) Total Site- specific factors (Including pupil- led)	(12) Total School- specific factors (including pupil-led)	(13) Total budget adjustments	(14) Minimum funding guarantee	(15) TC	DTAL BUDGET S	HARE	(18) MFG VARIATION APPLIED?
	Sorting column for Authorities own use	(1) School name	(2) DCSF Number	£	£	£	£	£	£	£	£	£	£	£	£	£	(16) January 2009 Pupil Count (FTE registered pupils)	(17) £ per pupil	IF A VARIATION HAS BEEN APPLIED FOR ANY OF YOUR SCHOOLS CAN YOU PLEASE PROVIDE MORE INFORMATION IN THE NOTES AREA TO THIS TABLE
Place-Led o Pupil-Led Funding	r																		
Pupil-Led	1	Effra Nursery School and Early Years Centre	1043	458265.666	173294.9273		0	12,871	30,221	(17,046	12,103	55,903	0	0	759,704	92	8,258	No Variation Applied
Pupil-Led		Ethelred Nursery School	1049	276453.7442	118300.5127		0	12,871	30,221	(16,166	11,303	60,210	0	0	525,525	56		
Pupil-Led		Holmewood Nursery School	1058	450793.9432	193548.1805		0	20,652		C	23,282		63,260	0	0	794,094	91		No Variation Applied
Pupil-Led		Maytree Nursery School	1055	298868.9126	128996.0021		0	43,997	30,221	C	18,889	8,429	55,941	0	0	585,343	60		No Variation Applied
Pupil-Led		Triangle Nursery School	1027	296378.3383	128941.8247		0	12,871	30,221		14,848	6,780	50,694	0	0	540,735	60	9,088	No Variation Applied
		(31) Total/average Nursery Schools Primary Schools		1,780,761	743,081			103,262	151,107		90,232		286,008	0	0	3,205,402			<u>'</u>
		Allen Edwards Primary School	2808	1,530,186	51,803		C	127,502	0	C	159,684		95,620	0	0	2,012,028	420		No Variation Applied
		Archbishop Sumner Church of England Primary School Ashmole Primary School	3307 2022	852,217 824,151	28,439 27,569		0	102,813	0		64,976	10,353 25,510	56,812 62.017	0	0	1,115,610	233		No Variation Applied No Variation Applied
		Bonneville Primary School	2022	1,519,800	51,569			129,662	9 0		108,285	25,510	81,093	0	0	1,091,144	420		No Variation Applied
		Christ Church (Brixton) Church of England Primary School	3324	617,264	21,871		0	96,498	3 0	-	66,154		78,227	0	0	888.475	173		No Variation Applied
		Christ Church (Streatham) Church of England Primary School	3329	748,219	26,950		C	39,746	0		43,454	9,225	60,280	0	0	927,874	210		No Variation Applied
		Clapham Manor Primary School	2115	1,589,412	55,124		C	111,185	0	C	106,714	61,536	150,019	0	0	2,073,990	440	4,714	No Variation Applied
		Corpus Christi Catholic Primary School	5202	1,342,963	45,304		C	31,034	. 0	C	42,611	16,940	112,326	0	0	1,591,178	369		No Variation Applied
		Crown Lane Primary School	2783	1,497,783	51,747		C	161,559	0	C	148,998	32,727	103,854	0	0	1,996,668	414		
		Durand Primary School	5207	3,070,254	103,045		0	177,175	0	C	173,482	46,376	235,864	0	0	3,806,196	840		No Variation Applied
		Elm Wood School Fenstanton Primary School	2794 2785	797,899 1,963,925	26,568 66,512		0	85,446 272,494	0		61,910 232,549	27,021 47,486	50,900 115,100	0	0	1,049,744 2,698,065	218		No Variation Applied No Variation Applied
		Glenbrook Primary School	2836	1,427,264	47,598		-	163,686		,	146,829	57,082	104,972	0	0	1,947,430	394		No Variation Applied
		Granton Primary School	2265	1,527,564	52,967		C	115,887	7 0		123,200	33,445	83,773	0	0	1,936,837	423		No Variation Applied
		Heathbrook Primary School	2292	1,411,130	48,291		C	78,124	0	(92,710	50,748	95,148	0	0	1,776,151	388		No Variation Applied
		Henry Cavendish Primary School	2295	1,530,892	50,526		0	109,812	0	(63,900	49,345	72,859	0	0	1,877,333	417		No Variation Applied
		Henry Fawcett Primary School	2901	1,331,669	45,680		0	140,961	0	(131,841	49,792	79,962	0	0	1,779,905	365		No Variation Applied
		Herbert Morrison Primary School	2868	718,102	23,790		C	47,275	5 0	(63,131	22,703	98,294	0	0	973,297	196	, , , , ,	No Variation Applied
	-	Hill Mead Primary School Hitherfield Primary School	2898 2900	1,679,763 1,555,295	54,856 51,738		0	123,072	2 0	0	0 180,414 0 142,150	54,705 43,324	120,638 85,583	0	0	2,213,448	456 425	, , , ,	No Variation Applied
	-	Holy Trinity Church of England Primary School	3621	1,555,295	51,738 53,217			177,682	. 0	,	0 142,150 0 85,653	43,324	63,895	0	0	1,816,239	425		No Variation Applied No Variation Applied
		Immanuel and St Andrew Church of England Primary School	5205	845,192	28,322		0	99,134	1 0		53,772	10,761	58,563	0	0	1,095,744	232		No Variation Applied
		Jessop Primary School	2331	827,613	26,418		0	61,754			58,620	40,779	55,134	0	0	1,070,318	222	4,821	
		Johanna Primary School	2332	684,221	21,696		C	60,957	0	(67,123	28,064	98,485	0	0	960,546	184		No Variation Applied
		Jubilee Primary School	3000	1,406,155	51,051		C	717,990	0		132,089	76,891	95,383	0	23,644	2,503,203	388		No Variation Applied
	-	Julian's School	5209	859,343	31,215		0	47,439	0	(34,731	15,960	47,406	0	0	1,036,094	239		No Variation Applied
		Kings Avenue School Kingswood Primary School	2903 2359	2,061,402 1,577,311	69,346 50,815		0	505,312	. 0		201,571	64,011 47,116	139,137 94,304	0	0	3,040,779 2,045,082	567 2 426		No Variation Applied No Variation Applied
		Lark Hall Primary School (Including Lark Hall Centre for Pupils with Autism)	2359	1,400,071	50,815		0	1,012,915	5 0	(134,410	57,746	124,895	0	0	2,811,821	385		No Variation Applied No Variation Applied
		Loughborough Primary School	2905	1,703,964	56,386		C	147,820	0	(163,465		100,390	0	0	2,228,207	465		No Variation Applied
		Macaulay Church of England Primary School	3375	772,925	26,072		C	81,823	3 0		23,337	11,898	44,368	0	0	960,422	212	4,541	No Variation Applied

TABLE 2: FUNDING PERIOD 2 (2009-10)

Children, Schools and Families Financial Data Collection							
Year		2009-10	LEA Name				
Contact	T Brandle		TEL.				

								N.	Memorandum Item:	s					
							Grants						Other		
		Nursery / Primary / Secondary schools		(19) SCHOOL STANDARDS GRANT	(20) SCHOOL STANDARDS GRANT (PERSONALISATION)		(22) SCHOOL DEVELOPMENT GRANT - MAIN 2009-10	(23) SCHOOL DEVELOPMENT GRANT - OTHER 2009-10	(24) OTHER STANDARDS FUND ALLOCATION	(25) THRESHOLD AND PERFORMANCE PAY	(26) SUPPORT FOR SCHOOLS IN FINANCIAL DIFFICULTY	(27) NOTIONAL SEN BUDGET	(28) LSC Pupils (January 2009)	(29) SCHOOL OPENING / CLOSING	(30) DATE OPENING / CLOSING
	Sorting column for Authorities own use	(1) School name	(2) DCSF Number	£	£		£	£	£	£	£	£		C OR O	dd mmm yy
Place-Led or Pupil-Led Funding						_									
Pupil-Led		Effra Nursery School and Early Years Centre	1043	23,864			20,135	2,442	18,016	0	0	60,138			
Pupil-Led		Ethelred Nursery School	1049	19,219			14,465	1,816	18,016	0	0	59,259			
Pupil-Led		Holmewood Nursery School	1058	23,264			18,479	2,851	20,082	0	0	74,156			
Pupil-Led		Maytree Nursery School	1055	19,640			18,158	2,339	18,016	0	0	93,108			
Pupil-Led		Triangle Nursery School	1027	19,373			17,075	2,259	18,016	0	0	57,941			
		(31) Total/average Nursery Schools		105,360			88,314	11,708	92,145	0	0	344,601]	
		Primary Schools													
		Allen Edwards Primary School	2808	62.917	25,796	Γ	39.676	17.448	80.541	0	0	287.186			
		Archbishop Sumner Church of England Primary School	3307	40,558	11,444		24.759	198.809	32,400	0	0	167,789			
		Ashmole Primary School	2022	40.199	9.100		25.413	4.501	32,252	0	0	151.897			
		Bonneville Primary School	2897	61,828	21,230	T I	41,260	62,271	44.645	0	0	,			
		Christ Church (Brixton) Church of England Primary School	3324	34.001	9,911		21,893	3,485	28,771	0	0	162,652			
		Christ Church (Streatham) Church of England Primary School	3329	37,586	6,402		22,835	4,264	25,308	0	0				
		Clapham Manor Primary School	2115	64,855	20,837		37,911	77,527	54,994	0	0	217,899			
		Corpus Christi Catholic Primary School	5202	56,656	8,333		33,598	12,708	26,573	0	0				
		Crown Lane Primary School	2783	62,098	32,051		40,593	71,053	66,454	0	0	310,557			
		Durand Primary School	5207	112,341	34,010	[64,507	14,927	98,640	0	0	350,657			
		Elm Wood School	2794	38,302	11,621		23,859	10,097	31,993	0	0	147,356			
		Fenstanton Primary School	2785	78,072	38,965	T T	56,988	16,141	93,091	0	0	505,043			
		Glenbrook Primary School	2836	57,860	23,878	T T	48,772	76,708	70,949	0	0	310,515			
		Granton Primary School	2265	62,778	16,902	ľ	32,843	7,948	51,937	0	0	239,087			
		Heathbrook Primary School	2292	59,001	16,174	f	35,688	95,812	39,766	0	0	170,834			
		Henry Cavendish Primary School	2295	62,173	11,281	ľ	35,274	79,374	35,170	0	0	173,712			
		Henry Fawcett Primary School	2901	56,403	28,655	Ī	40,964	12,782	70,753	0	0	272,801			
		Herbert Morrison Primary School	2868	36,096	9,190	Ī	24,252	3,735	32,224	0	0	110,406			
		Hill Mead Primary School	2898	66,727	26,607	Ī	47,747	24,987	85,975	0	0	303,486			
		Hitherfield Primary School	2900	62,868	20,267	Ī	40,099	97,362	67,883	0	0	319,832			
		Holy Trinity Church of England Primary School	3621	62,042	18,947		35,705	7,417	41,078	0	0	193,201			
		Immanuel and St Andrew Church of England Primary School	5205	40,296	9,816		24,344	41,515	29,883	0	0	152,905			
		Jessop Primary School	2331	40,922	12,350		29,441	4,341	24,028	0	0	120,374			
		Johanna Primary School	2332	35,732	9,578		27,398	10,188	31,664	0	0	128,080			
		Jubilee Primary School	3000	61,077	17,769		37,070	8,040	93,569	0	0	850,079			
		Julian's School	5209	42,639	4,843		24,649	46,236	19,163	0	0	82,171			
		Kings Avenue School	2903	78,353	38,747		44,317	15,784	107,911	0	0	706,883			
		Kingswood Primary School	2359	63,914	22,383		44,359	36,053	52,085	0	0	275,535			
		Lark Hall Primary School (Including Lark Hall Centre for Pupils with Autism)	2371	60,730	29,390		48,219	45,201	92,061	0	0	1,178,918			
		Loughborough Primary School	2905	67,584	28,145		43,192	14,650	94,331	0	0	311,285			
		Macaulay Church of England Primary School	3375	37,555	5,098		22,279	55,629	18,016	0	0	105,159			

TABLE 2: FUNDING PERIOD 2 (2009-10)

Children, Sc	chools and Families Financial Data Collection							Table 2 - School level information
Year	2009-10	LEA Name	Lambeth	LEA No.	208	Email Address	Tbrandle@lar	Tbrandle@lambeth.gov.uk
Contact	T Brandle	TEL.	020 7926 9721	Version No.	1	Completion Date	26 March 200	26 March 2008

	Nursery / Primary / Secondary schools		(3) Total age- weighted funding	(4) Total Additional Pupil Led Funding	(5) Total LSC Funding	(6) Total AEN- Learning needs associated with EAL	(7) Total AEN - Identified Special Educational Needs (pupil- led)	(8) Total Identified Special Educational Needs (non pupil-led)	(9) Total AEN - Other learning needs	(10) Total AEN - Social Need		(11) Total Site- specific factors (Including pupil- led)	т	(12) Total School- specific factors (including pupil-led)	(13) Total budget adjustments	(14) Minimum funding guarantee	(15) TO	TAL BUDGET S	SHARE	(18) MFG VARIATION APPLIED?
Sorting column for Authorities own use	(1) School name	(2) DCSF Number	£	£	£	£	£	£	£	£		£		£	£	£	£	(16) January 2009 Pupil Count (FTE registered pupils)	(17) £ per pupil	IF A VARIATION HAS BEEN APPLIED FOR ANY OF YOU SCHOOLS CAN YOU PLEAS PROVIDE MORE INFORMATION IN THE NOTE AREA TO THIS TABLE
	Orchard School	3642	582,710	20,812		0	41,801	0	0	78,012		25,305		100,285	0	0	848,926	163		8 No Variation Applied
	Paxton Primary School	2459	835,108	27,912		0	61,093	0	0	46,709		24,761		49,736	0	0	1,045,319	229	4,57	5 No Variation Applied
	Richard Atkins Primary School	2504	1,399,735	46,898		0	106,178	0	0	137,318		50,510		99,922	0	0	1,840,560	387	-1,1-0-	2 No Variation Applied
	Rosendale Primary School	2899	2,333,093	81,998		0	126,838	0	0	95,294		78,433		60,842	0	0	2,776,498	650		5 No Variation Applied
	St Andrew's Catholic Primary School	5204	1,621,814	55,744		0	72,191	0	0	79,727		20,784		97,101	0	0	1,947,361	448		7 No Variation Applied
	St Andrew's Church of England Primary School	3403	707,414	25,385		0	28,708	0	0	43,549		9,503		44,149	0	0	858,707	198		7 No Variation Applied
	St Anne's Catholic Primary School	5201	1,473,851	50,946		0	111,711	0	0	138,731		17,304		78,053	0	0	1,870,597	408		5 No Variation Applied
	St Bede's Catholic Infant School	5203	773,530	20,406		0	39,541	0	0	56,086		9,893		97,173	0	0	996,629	198	5,04	6 No Variation Applied
	St Bernadette Catholic Junior School	5200	763,009	30,981		0	88,036	0	0	38,944		11,151		72,391	0	0	1,004,512	227	4,42	5 No Variation Applied
	St Helen's Catholic School	3641	1,069,322	36,321		0	59,460	0	0	112,378		14,640		83,334	0	0	1,375,455	295	4,670	0 No Variation Applied
	St John The Divine Church of England Primary School	3457	854,637	28,640		0	41,211	0	0	70,638		23,544		60,159	0	0	1,078,829	234	4,610	0 No Variation Applied
	St John's Angell Town Church of England Primary School	3466	830,705	27,597		0	71,174	0	0	89,148		10,006		69,895	0	0	1,098,525	227	4,839	9 No Variation Applied
	St Jude's Church of England Primary School	3491	736,724	26,517		0	44,443	0	0	39,854		12,167		46,502	0	0	906,206	207	4,371	8 No Variation Applied
	St Leonard's Church of England Primary School	3493	713,665	25,569		0	59,842	0	0	22,053		8,956		32,282	0	0	862,367	200	4,31	2 No Variation Applied
	St Luke's Church of England Primary School	3499	726,640	26,107		0	70,135	0	0	29,838		8,808		48,225	0	0	909,753	204	4,460	0 No Variation Applied
	St Mark's Church of England Primary School	3502	697,800	24,902		0	43,738	0	0	45,630		20,723		44,213	0	0	877,006	195	4,49	7 No Variation Applied
	St Mary's Roman Catholic Primary School	5208	1,213,420	41,618		0	36,515	0	0	78,786		17,825		90,155	0	0	1,478,318	335		3 No Variation Applied
	St Saviour's Church of England Primary School	3589	744,858	26,813		0	44,542	0	0	31,483		21,921		38,379	0	0	907,997	209	4,34	4 No Variation Applied
	St Stephen's Church of England Primary School	3596	772,084	25,494		0	66,450	0	0	64,833		11,802		65,303	0	0	1,005,968	210	4,790	0 No Variation Applied
	Stockwell Primary School	2902	1,643,931	55,146		0	119,420	0	0	140,831		54,880		101,615	0	0	2,115,824	450		2 No Variation Applied
	Streatham Wells Primary School	2895	853,091	28,695		0	66,317	0	0	48,350		24,306		59,439	0	0	1,080,198	234	4,610	6 No Variation Applied
	Sudbourne Primary School	2575	1,215,772	41,496		0	79,520	0	0	61,350		37,139		58,684	0	0	1,493,962	335	4,460	0 No Variation Applied
	Sunnyhill Primary School	2578	1,476,809	48,821		0	161,336	0	0	141,801		42,885		86,725	0	0	1,958,377	403	4,859	9 No Variation Applied
	Telferscot Primary School	2591	828,856	27,969		0	35,243	0	0	44,045		26,724		44,447	0	0	1,007,284	228	4,42	8 No Variation Applied
	The Reay Primary School	5206	851,982	28,676		0	72,441	0	0	42,786		15,129		48,910	0	0	1,059,924	234	4,53	9 No Variation Applied
	Vauxhall Primary School	2617	760,118	24,892		0	92,708	0	0	111,571		45,428		94,948	0	0	1,129,667	207	5,457	7 No Variation Applied
	Walnut Tree Walk Primary School	2626	943,577	31,651		0	75,151	0	0	86,158		53,652		63,734	0	0	1,253,920	258	4,86	0 No Variation Applied
	Woodmansterne Primary School	2657	1,709,207	57,198		0	100,733	0	0	128,616		55,771		48,667	0	0	2,100,193	468	4,48	8 No Variation Applied
	Wyvil Primary School	2664	1,780,836	60,007		0	480,375	0	0	179,145		53,510		152,650	0	0	2,706,523	482	5,62	1 No Variation Applied
	Middle Deemed Primary Schools																			
			0	0		0	0	0	0	0		0		0	0		0	0	, ,	0
		_																		_
	(32) Total/average Primary Schools		72,067,878	2,451,916		0	7,854,712	0	0	5,626,893		1,987,864		4,903,219	0	23,644	94,916,125	19,817	4,790	0
											•						•			
	Secondary Schools																			
	Archbishop Tenison's School	5403	2,225,230	126,062	228,698	0	148,026	0	0	72,736	ı	50,473		217,352	0	0	3,068,578	536	5.72	5 No Variation Applied
	Bishop Thomas Grant Catholic Secondary School	5401	4,238,599	239,613	.,	0	209,844	0	0	123,236		107,198		144,992	0	0	5.063.481	933		7 No Variation Applied
	Charles Edward Brooke School	4509	3,432,229	187,436	520.335		210.962	n	0	209,757		90,403		339,500	0	0	4,990,623	823		4 No Variation Applied
	Dunraven School	5402	4,454,695	248.070	1.350.098		264,267	0	0	148.617		111.075		327,543	0	0	6,904,365	1.196		3 No Variation Applied
	La Retraite Roman Catholic Girls' School	5400	3,280,636	183,799	902,781	0	99,136	0	0	106,798	i	79.853		160,407	0	0	4,813,410	889		4 No Variation Applied
	Lilian Baylis Technology School	4321	2,841,217	158,555	002,701	0	287,598	n	0	267,769		215,474		253,533	0	0	4,024,146	624		9 No Variation Applied
	London Nautical School	5405	2,585,525	145,979	495.689		167,645	0	0	68.740		86.337		142,175	n	0	3,692,090	660		4 No Variation Applied
	Norwood School	4223	3,297,476	186 644	171.180		239,554	0	0	181.523	i	151,683		189,685	0	0	4 417 745	746	0,00	2 No Variation Applied
	St Martin in the Fields High School for Girls	5404	3,253,040	183,812	993,033		230,183	0	0	93,657		85,892		162,600	0	0	5,002,216	885		
	Stockwell Park School	4322	4,471,031	252,514	200,000	0	420,585	0	0	409.100		152,666		306,569	0	0	6.012.464	984		0 No Variation Applied
	The Elmgreen School	4731	2,341,463	168,380		-	207,218	0	0	122,002		40,167		164,934	0	-	3,044,164			7 No Variation Applied
	g	47.01	2,041,403	100,000			207,210			122,002		-10,107		10-1,004			0,044,104		5,037	variation replied
	Middle Deemed Secondary Schools																			
	Middle Deemed Secondary Schools		o	n	0	0	0	0	0	n	1	n	1	n	0		0			ol

TABLE 2: FUNDING PERIOD 2 (2009-10)

Children, Schools and Families Financial Data Collection

Year		LEA Name
Contact	T Brandle	TEL.

					Grants		N	Memorandum Item	S			Other		_
	Nursery / Primary / Secondary schools		(19) SCHOOL STANDARDS GRANT	(20) SCHOOL STANDARDS GRANT (PERSONALISATION)	(22 SCHC DEVELO GRANT 2009	P) DOL PMENT - MAIN	(23) SCHOOL DEVELOPMENT GRANT - OTHER 2009-10	(24) OTHER STANDARDS FUND ALLOCATION	(25) THRESHOLD AND PERFORMANCE PAY	(26) SUPPORT FOR SCHOOLS IN FINANCIAL DIFFICULTY	(27) NOTIONAL SEN BUDGET	(28) LSC Pupils (January 2009)	(29) SCHOOL OPENING / CLOSING	
in for inties ise	(1) School name	(2) DCSF Number	£	£	£		£	£	£	£	£		CORO	
	Orchard School	3642	35,814	9,201		45,518	8,839	30,549	0	0	119,813			t
	Paxton Primary School	2459	39,802	6,150		25,148	10,211	21,991	0	0	107,802			T
	Richard Atkins Primary School	2504	56,850	22,853		38,757	7,277	70,420	0	0	243,496			I
	Rosendale Primary School	2899	89,656	18,300		47,896	99,714	29,345	0	0	222,132			L
	St Andrew's Catholic Primary School	5204	65,862	10,410		35,456	68,221	51,403	0	0	151,917			+
	St Andrew's Church of England Primary School St Anne's Catholic Primary School	3403	37,367	5,946		23,717	20,959	26,136	0	0	72,257		-	+
	St Anne's Catholic Primary School St Bede's Catholic Infant School	5201 5203	61,072 35,051	17,250 3,478		35,149 19,601	7,698 3,872	83,533 33,412	0	0	250,442 95,627	l	-	+
	St Bene's Catholic Infant School St Bernadette Catholic Junior School	5203 5200	35,051	3,478 10.133		19,601 26,141	75.935	33,412 24,335	0	0	95,627 126,980			+
	St Helen's Catholic School	3641	47,465	12,555		29,399	5,183	78,833	0	0	171,838			t
	St John The Divine Church of England Primary School	3457	40,264	6,303		26,058	16,519	48,590	0	0	111,849			İ
	St John's Angell Town Church of England Primary School	3466	39,216	11,782		24,621	4,474	56,548	0	0	160,322			Ι
	St Jude's Church of England Primary School	3491	37,170	7,543		21,912	23,900	26,192	0	0	84,297			Γ
	St Leonard's Church of England Primary School	3493	36,664	5,709	<u> </u>	22,487	9,744	18,016	0	0	81,895	ļ		L
	St Luke's Church of England Primary School	3499	37,263	7,594		23,187	10,046	18,016	0	0	99,973			+
	St Mark's Church of England Primary School	3502	36,288	7,178		22,302	3,923	33,264	0	0	89,368			╀
	St Mary's Roman Catholic Primary School St Saviour's Church of England Primary School	5208 3589	52,452 37,529	8,560 7,638		31,393 22,638	12,050 4,173	48,781 18.016	0	0	115,301 76,025			٠
	St Stephen's Church of England Primary School	3589	37,529	13,659		22,038	4,173 35,876	34,313	0	0	131,283			٠
	Stockwell Primary School	2902	66,329	17,962		42,281	64,486	79,762	0	0	260,251			T
	Streatham Wells Primary School	2895	40,317	8,322		25,323	41,904	26,585	0	0	114,667			T
	Sudbourne Primary School	2575	52,246	10,448		33,210	58,935	32,554	0	0	140,870			
	Sunnyhill Primary School	2578	61,228	20,414		42,224	13,021	65,452	0	0	303,136			_
	Telferscot Primary School	2591	39,545	6,684		23,608	21,153	18,016	0	0	79,287			╀
	The Reay Primary School	5206	40,126	7,070		23,946	29,966	23,419	0	0	115,227			╀
	Vauxhall Primary School Walnut Tree Walk Primary School	2617 2626	37,547 43.075	12,056 11,027		25,548 26,058	9,916 10,196	48,896 46.816	0	0	204,280 161,308			+
	Woodmansterne Primary School	2657	68,743	21,808		42,161	10,196	62,984	0	0	229,349			+
	Wyvil Primary School	2664	72,256	26,411		46,602	74,049	98,795	0	0	659,520			t
	Middle Deemed Primary Schools													
	(32) Total/average Primary Schools		3,129,168	914,167	1	,994,504	2,038,932	2,929,081	0	0	13,481,604		1	
:	Secondary Schools													
	Archbishop Tenison's School	5403	93,942	46,061		42,732	288,408	58,897	0	0	220,763	46		Γ
	Bishop Thomas Grant Catholic Secondary School	5401	130,595	92,041		52,719	525,685	82,014	0	0	,	C		L
	Charles Edward Brooke School	4509	116,521	138,531		51,212	474,965	130,526	0	0	420,719	72		╀
	Dunraven School	5402	163,892	110,911		58,139	475,931	77,554	0	0	412,883	218		+
	La Retraite Roman Catholic Girls' School	5400 4321	125,172	66,798	-	52,050 49,285	454,432 554,267	93,236	0	0	205,934	168	1	╁
	Lilian Baylis Technology School London Nautical School	4321 5405	109,913 115,815	159,250 48.645		49,285	554,267 329,829	100,431	0	0	555,367 236,386	91	1	÷
	Norwood School	4223	110,815	130,659		53,753	503,443	81,535	0	0	421,077	20		t
	St Martin in the Fields High School for Girls	5404	129,742	76,907		50,419	475,714	90,229	0	0	323,840	169		t
	Stockwell Park School	4322	136,969	250,003		62,137	591,178	149,612	0	0	829,684	0		t
	The Elmgreen School	4731	105,641	65,516		36,321	183,406	18,016	0	0	329,220			Ι
	Middle Deemed Secondary Schools													_
_					1									
\Box														_

Special schools	(3) Total place-le funding	(4) d Total Pupil-led Funding	(6) Total AEN- Learning needs associated with EAL			(10) Total AEN - Social Need	(11) Total Site- specific factors (Including pupil- led)	(12) Fotal School- specific factors (including pupil-led)	(13) Total budget adjustments	(14) Minimum funding guarantee	(15) TO	TAL BUDGET SHAI	RE
(1) School name (2) DC: numb	F £	£	£			£	£	£	£	£	£		(17) per pupil
Elm Court School 7	15 1.133.80	8 166,629	0			24,943	137.094	132,333	0	0	1.594.807	100	15.948
Lansdowne School 7			0			35,489	59,804	77,181	0	0	1,874,814	135	13,888
The Livity School 7	94 1,319,67	0 94,296	0			32,940	84,389	91,581	0	0	1,622,877	80	20,286
The Michael Tippett School 7	95 1,319,67	0 142,656	0			25,211	89,044	76,708	0	0	1,653,289	80	20,666
Turney Primary and Secondary Special School 5	1,822,60	6 236,780	0			50,155	77,915	96,194	0	0	2,283,650	165	13,840
(34) Total/average Special Schools	7,075,34	8 863,107	0			168,738	448,246	473,999	0	0	9,029,438	560	16,124
(35) Total All Schools	117,345,12	8 6,138,966	4,661,815	10,442,991 151,107	0	7,689,800	3,658,282	8,072,515	0	23,644	158,184,248	29,550	5,353
Memorandum items													

(37)Total ISB	
(38) Academy Specific Grants	
(39) Unallocated Specific Grants	
(40) Total Specific Grants	
(41) Unallocated Threshold and Performance Pay	
(42) Total Threshold and Performance Pay	
(43) Unallocated funding to support schools in financial difficulties	
(44) Total funding for schools in financial difficulty	
TABLE 2 Notes Note that the information you provide in this section will be taken into account when returned to DCSF	

158,184,248

	-					N	lemorandum Item	S	1			
	ļ.				Grants					Other		1
Special schools		(19) SCHOOL STANDARDS GRANT	(20) SCHOOL STANDARDS GRANT (PERSONALISATION)		(22) SCHOOL EVELOPMENT RANT - MAIN 2009-10	(23) SCHOOL DEVELOPMENT GRANT - OTHER 2009-10	(24) OTHER STANDARDS FUND ALLOCATION	(25) THRESHOLD AND PERFORMANCE PAY	(26) SUPPORT FOR SCHOOLS IN FINANCIAL DIFFICULTY		(29) SCHOOL OPENING / CLOSING	(3 DA OPEN CLO
(1) School name	(2) DCSF number	£	£		£	£	£	£	£		C OR O	dd m
Elm Court School	7115	42,032	5,212		19,286	4,100	18,016		0	! [
Lansdowne School	7001	42,032	5,784		26,197	4,358	18,016	0	0			
The Livity School	7194	36,434	5,212		14,660	1,471	18,016	0	0			
The Michael Tippett School	7195	41,237	5,212		20,217	3,036	18,016	0	0			
Turney Primary and Secondary Special School	5950	45,166	5,992		17,619	5,316	23,130	0	0			
(34) Total/average Special Schools		207,101	27,412		97,979	18,281	95,193	0	0]		
(35) Total All Schools	Ī	4,780,716	2,126,900		2,733,915	6,926,180	4,016,486	0	0	18,115,160	784	
Memorandum items (36) Academy Funding for SEN pupils that would normally be deleg (37)Total ISB (38) Academy Specific Grants (39) Unallocated Specific Grants	gated			F	0	0	0]				
(40) Total Specific Grants					2,733,915	6,926,180	4,016,486	0				

2009/2010 Section 52 Budget Statement

Table 3

Detailed School level information

NO ERRORS/WARNINGS

Add School

TABLE 3	a: FUNI	DING PERIOD 2 (2009-10))																	9 ⊆	2 ⊆
Children, S	Schools a	and Families Financial Data C	ollection							Tal	ole 3a - Sch	nool level i	nformation							Do not delete this column	Do not delete this column
Year		2009-10	LEA Name	Lambeth			LEA No.	208	Email Addr	ess	Tbrandle@	lambeth.go	ov.uk							Do n	Do n this
Contact	T Brandle		Tel No	020 7926 9	721		Version No.	1	Completion	Date	26 March 20	008									
		Table 3a		Pupils fund	ed by year/ag	ge groups - a	ge-weighted fu	ınding													
							Year 1	Year 2	Year 3	Year 4	Year 5	Year 6	Year 7	Year 8	Year 9	Year 10	Year 11				
		Nursery / Primary / Secondar	ry schools	nursery 3 yr olds	nursery 4 yr olds	Reception	Key Si	age 1		Key S	itage 2	•		Key Stage 3	•	Key S	Stage 4	Retakes (Year 12+)	(28) LSC Pupils (Jan 2009)	(16) Total January	
		Unit	value Nursery (£	4981.14854	4981.14854															2009 Pupil	(3)
		Unit	value Primary (£	4369.65493	4369.65493	3831.85125	3831.851246	3831.85125	3361.27302	3361.27302	3361.27302	3361.27302	3361.27302							Count(FTE registered	Total age- weighted
Place-Led or	Sorting column for	Unit va	lue Secondary (£)									4336.0422	4336.0422	4336.0422	4873.84588	4873.84588	В		pupils)	funding
Pupil-Led Funding	Authorities own use	(1) School name	(2) DCSF number	Pupils	Pupils	Pupils	Pupils	Pupils	Pupils	Pupils	Pupils	Pupils	Pupils	Pupils	Pupils	Pupils	Pupils	Pupils	Pupils		£
								•													
Pupil-Led		Nursery Effra Nursery School and Early Years	1043	92	0															92	458.266
Pupil-Led		Ethelred Nursery School	1043	56																56	276,454
Pupil-Led		Holmewood Nursery School	1058	91																91	450,794
Pupil-Led		Maytree Nursery School	1055	58																60	298,869
Pupil-Led		Triangle Nursery School	1027	60	0															60	296,378
		Nursery Total		356	5 2															358	1,780,761
-		Primary																			
		Allen Edwards Primary School	2808	5	35															420	1,530,186
		Archbishop Sumner Church of Englan	3307	2	2 24					31	29									233	852,217
		Ashmole Primary School	2022	6	3 20					28										226	824,151
		Bonneville Primary School	2897	3	27					60	45									420	1,519,800
		Christ Church (Brixton) Church of En Christ Church (Streatham) Church of	3324 3329		0 0					22 30	28 30					-				173 210	617,264 748,219
		Clapham Manor Primary School	2115	4	1 23					59	60									440	1,589,412
		Corpus Christi Catholic Primary Scho	5202	C	29					45										369	1,342,963
		Crown Lane Primary School	2783	0	26					56										414	1,497,783
		Durand Primary School	5207	11				111	1 105	102	93									840	3,070,254
		Elm Wood School	2794	. 2	2 22	29	29	29	30	28	19	30	0							218	797,899
		Fenstanton Primary School	2785	18	3 28					63	70									539	1,963,925
		Glenbrook Primary School	2836	6	3 20															394	1,427,264
		Granton Primary School	2265	0	26					58	60					ļ				423	1,527,564
		Heathbrook Primary School	2292	9	21					50										388	1,411,130
		Henry Cavendish Primary School	2295	11	40		57									1				417 365	1,530,892
		Henry Fawcett Primary School Herbert Morrison Primary School	2901 2868	9	24					46 27	42 19				-	1	1			365 196	1,331,669 718,102
		Hill Mead Primary School	2898	1	60					59						1	1			456	1,679,763
		Hitherfield Primary School	2900	8	3 41										 	1	t			425	1,555,295
		Holy Trinity Church of England Prima	3621	0	0	60														415	1,479,632

	NO	ERRORS/WARNINGS		Add Sc	hool														
TABLE :	3a: FUNI	DING PERIOD 2 (2009-10	0)										ω_				ω_		Φ_
		-	<u>- </u>	_									Do not delete this column				Do not delete this column		Do not delete this column
Children,	Schools a	and Families Financial Data C	collection	-									o to				ot d		o to
	T .		1	1									o n				n o n		n o n
Year		2009-10	LEA Name										۵ +				۵+		۵ +
Contact	T Brandle		Tel No]															
																		AEN-Learnii	
		Table 3a		Additional P	upil Led Funding									LSC Fundin	g			associated v	
				Pre-School			itive Funding	Teachers						LSC Grant	LSC Teachers	LSC			
				Pupil Led Funding	Pre-School Place Led Funding		l	Pay Grant 50%	Personalised	Practical	LEA "Top-	Other Place led Funding		Allocation	Pay Grant	Teachers Pay Grant		EAL incl in	
		Nursery / Primary / Seconda	ry schools	(Nursery Classes 3 & 4 year olds)	(Nursery Classes	Class -Based	Ghost- Funding	Allocated on Pupil Numbers	Learning	Learning Options	up" for Sixth Form Pupils	(treated as Pupil Led)	(4)	Funding Sixth Form Pupils	50% allocated on Pupil Numbers	50% allocated on Actuals		(10)	(6) Total AEN
		Uni	t value Nursery (£)									Total						Learning
		Uni	t value Primary (£)									Additional Pupil Led				(5) Total LSC		needs associated
Place-Led or	Sorting column for	Unit va	alue Secondary (£)									Funding				Funding		with EAL
Pupil-Led Funding	Authorities own use	(1) School name	(2) DCSF number	£	£	£	£	£	£	£	£	£	£	£	£	£	£	£	£
		l .							·										
D. will and		Nursery			100.000		1		T		1								
Pupil-Led Pupil-Led		Effra Nursery School and Early Years Ethelred Nursery School	1043 1049		163,326 112,287			9,969 6,014					173,295 118,301						0
Pupil-Led		Holmewood Nursery School	1058		183,742			9,806					193,548						0
Pupil-Led		Maytree Nursery School	1055		122,495			6.501					128,996						0
Pupil-Led		Triangle Nursery School						-,											
		Thangle Nuisery School	1027		122,495			6,447					128,942						0
			1027			0						0						0	0
		Nursery Total	1027		122,495 704,345	0	(0	C		0	128,942 743,081					0	0
			1027	C		O	(O	(0						0	0
		Nursery Total Primary Allen Edwards Primary School	2808	C		0	(38,737 25,465	26,338	(0	743,081 51,803					0	0
		Nursery Total Primary Allen Edwards Primary School Archbishop Sumner Church of Engla	2808 1 3307			0	(25,465 14,183	26,338 14,256	(0	743,081 51,803 28,439					0	0
		Nursery Total Primary Allen Edwards Primary School Archbishop Sumner Church of Engla Ashmole Primary School	2808 3307 2022			0	(25,465 14,183 13,716	26,338 14,256 13,853	(0	743,081 51,803 28,439 27,569					0	0
		Nursery Total Primary Allen Edwards Primary School Archbishop Sumner Church of Engla Ashmole Primary School Bonneville Primary School	2808 3307 2022 2897			0		25,465 14,183 13,716 25,013	26,338 14,256 13,853 26,579	(0	743,081 51,803 28,439 27,569 51,592					0	0 0 0 0 0 0 0 0 0 0 0 0 0 0 0 0 0 0 0 0
		Primary Allen Edwards Primary School Archbishop Sumner Church of Engla Ashmole Primary School Bonneville Primary School Christ Church (Brixton) Church of En	2808 3307 2022 2897 3324			0		25,465 14,183 13,716 25,013 10,273	26,338 14,256 13,853 26,579 11,598	(0	743,081 51,803 28,439 27,569 51,592 21,871					0	0 0 0 0 0 0 0 0 0 0 0 0 0 0 0 0 0 0 0 0
		Primary Allen Edwards Primary School Archbishop Sumner Church of Engla Ashmole Primary School Bonneville Primary School Christ Church (Brixton) Church of En Christ Church (Streatham) Church of	2808 3307 2022 2897 3324 3329			0		25,465 14,183 13,716 25,013	26,338 14,256 13,853 26,579	(0	51,803 28,439 27,569 51,592 21,871 26,950					0	0 0 0 0 0 0
		Primary Allen Edwards Primary School Archbishop Sumner Church of Engla Ashmole Primary School Bonneville Primary School Christ Church (Brixton) Church of En	2808 3307 2022 2897 3324			0	C	25,465 14,183 13,716 25,013 10,273 12,452	26,338 14,256 13,853 26,579 11,598 14,498	(0	743,081 51,803 28,439 27,569 51,592 21,871					0	0 0 0 0 0 0
		Nursery Total Primary Allen Edwards Primary School Archbishop Sumner Church of Engla Ashmole Primary School Bonneville Primary School Christ Church (Britton) Church of En Christ Church (Streatham) Church of Clapham Manor Primary School	2808 3307 2022 2897 3324 3329 2115			0		25,465 14,183 13,716 25,013 10,273 12,452 26,451	26,338 14,256 13,853 26,579 11,598 14,498 28,673	(0	51,803 28,439 27,569 51,592 21,871 26,950 55,124					0	0 0 0 0 0 0 0
		Primary Allen Edwards Primary School Archbishop Sumner Church of Engla Ashmole Primary School Bonneville Primary School Christ Church (Brixton) Church of En Christ Church (Streatham) Church of Clapham Manor Primary School Corpus Christi Catholic Primary Scho	2808 3307 2022 2897 3324 3329 2115			0		25,465 14,183 13,716 25,013 10,273 12,452 26,451 22,350	26,338 14,256 13,853 26,579 11,598 14,498 28,673 22,955	(0	51,803 28,438 27,569 51,592 21,871 26,950 55,124 45,304					0	0 0 0 0 0 0 0 0
		Primary Allen Edwards Primary School Archbishop Sumner Church of Engla Ashmole Primary School Bonneville Primary School Christ Church (Brixton) Church of En Christ Church (Streatham) Church of Clapham Manor Primary School	2808 3307 2022 2897 3324 3329 2115 5202 2783 5207 2794			0		25,465 14,183 13,716 25,013 10,273 12,452 26,451 22,350 24,926 51,095	26,338 14,256 13,853 26,579 11,598 14,498 28,673 22,955 26,821 51,950	(0	743,081 51,803 28,439 27,569 51,592 21,871 26,950 55,124 45,304 51,747 103,045 26,568					0	0 0 0 0 0 0 0 0 0
		Primary Allen Edwards Primary School Archbishop Sumner Church of Engla Ashmole Primary School Bonneville Primary School Christ Church (Brixton) Church of En Christ Church (Streatham) Church of En Clapham Manor Primary School Corpus Christi Catholic Primary Scho Crown Lane Primary School Durand Primary School Elm Wood School Fenstanton Primary School	2808 3307 2022 2897 3324 3329 2115 5 5202 2783 5207 2794 2785			0		25,465 14,183 13,716 25,013 10,273 12,452 26,451 22,350 24,926 51,095 13,279 32,684	26,338 14,256 13,853 26,579 11,598 14,498 28,673 22,955 26,821 51,950 33,828	(0	743,081 51,803 28,439 27,569 51,592 21,871 29,950 55,124 45,304 51,747 103,045 26,566 66,512					0	0 0 0 0 0 0 0 0 0 0 0 0 0 0 0 0 0 0 0
		Primary Allen Edwards Primary School Archbishop Sumner Church of Engla Ashmole Primary School Bonneville Primary School Christ Church (Britchion) Church of En Christ Church (Streatham) Church of En Clapham Manor Primary School Corpus Christi Catholic Primary Scho Corpus Christi Catholic Primary School Durand Primary School Elm Wood School Fenstanton Primary School Glenbrook Primary School	2808 3307 2022 2897 4 3324 3329 2115 5 5202 2783 5 5207 2794 2785 2836			0		25,465 14,183 13,716 25,013 10,273 12,452 26,451 22,350 24,926 51,095 13,279 32,684 23,183	26,338 14,256 13,853 26,579 11,598 14,498 28,673 22,955 26,821 51,950 13,290 33,828 24,405	(0	743,081 51,803 28,4395 27,566 51,592 26,950 55,124 45,304 51,744 103,045 66,512 47,598					0	0 0 0 0 0 0 0 0 0 0 0
		Primary Allen Edwards Primary School Archbishop Sumner Church of Engla Ashmole Primary School Bonneville Primary School Christ Church (Britton) Church of En Christ Church (Britton) Church of En Christ Church (Streatham) Church of Clapham Manor Primary School Corpus Christi Catholic Primary School Durand Primary School Durand Primary School Elm Wood School Fenstanton Primary School Glenbrook Primary School Granton Primary School Granton Primary School	2808 3307 2022 2897 3324 3329 2115 5202 2783 5207 2794 2785 2836 2265	C		0		25,465 14,183 13,716 25,013 10,273 10,273 24,452 24,926 51,095 13,279 32,684 23,193 25,422	26,338 14,256 13,853 26,579 11,598 28,673 22,955 26,821 51,950 13,290 33,828 24,405 27,546	(0	743,081 51,803 28,439 27,566 51,592 21,871 26,950 55,124 45,304 51,747 133,045 26,568 66,512 47,598 52,967					0	0 0 0 0 0 0 0 0 0 0 0 0 0 0 0 0 0 0 0
		Primary Allen Edwards Primary School Archbishop Sumner Church of Engla Ashmole Primary School Bonneville Primary School Christ Church (Britton) Church of Engla Christ Church (Britton) Church of Engla Christ Church (Britton) Church of Clapham Manor Primary School Corpus Christi Catholic Primary School Durand Primary School Elm Wood School Fenstanton Primary School Glenbrook Primary School Glenbrook Primary School Heathbrook Primary School	2808 3307 2022 2897 3324 5202 2783 5207 2794 2785 2836 2265			0		25,465 14,183 10,273 12,452 26,451 22,350 24,926 51,095 32,684 23,193 24,926 26,926 26	26,338 14,256 13,853 26,579 11,598 14,498 28,673 22,955 26,821 51,950 13,290 33,628 24,405 27,546 24,807	(0	743,081 51,803 28,4393 21,871 26,950 51,192 21,871 26,950 51,122 45,304 51,747 103,045 66,512 47,598 66,512 47,598 48,291 48,291					0	0 0 0 0 0 0 0 0 0 0 0 0 0 0 0 0 0 0 0
		Primary Allen Edwards Primary School Archbishop Sumner Church of Engla Ashmole Primary School Bonneville Primary School Christ Church (Brixton) Church of En Christ Church (Streatham) Church of En Christ Church (Streatham) Church of Lapham Manor Primary School Corpus Christi Catholic Primary School Corpus Christi Catholic Primary School Durand Primary School Elm Wood School Fenstanton Primary School Glenbrook Primary School Granton Primary School Hearthbrook Primary School Hearthbrook Primary School	2808 3307 2022 2897 3324 3329 2115 5202 2783 5207 2794 2788 2836 2295 2295			0		38,737 25,465 14,183 13,716 25,013 10,273 12,452 26,451 22,350 51,095 13,279 13,284 23,193 23,193 24,926 26,926 26	26,338 14,256 13,853 26,579 11,598 14,498 28,673 22,955 26,821 51,950 13,290 33,828 24,405 27,546 24,807 25,049	(0	743,081 51,8030 27,565 51,592 21,877 26,950 55,124 45,304 103,045 66,512 47,598 59,967 59,967 50,505					0	0 0 0 0 0 0 0 0 0 0 0 0 0 0 0 0 0 0 0
		Primary Allen Edwards Primary School Archbishop Sumner Church of Engla Ashmole Primary School Bonneville Primary School Bonneville Primary School Christ Church (Brixton) Church of En Christ Church (Streatham) Church of Clapham Manor Primary School Corpus Christi Catholic Primary School Crown Lane Primary School Durand Primary School Elm Wood School Fenstanton Primary School Glenbrook Primary School Granton Primary School Heathbrook Primary School Heathbrook Primary School	2808 3307 2022 2897 3324 3329 2115 5202 2783 5207 2794 2785 2836 2265 2292 2295 2291			0		25,465 14,183 13,716 25,013 10,273 12,452 26,451 22,350 51,095 13,279 32,684 23,193 23,193 23,193 24,926 25,422 25,422 25,422 24,426	26,338 14,256 13,853 26,579 11,598 14,498 28,673 22,955 13,290 33,828 24,405 27,546 24,807 25,049 23,519			0	743,081 51,803 28,439 27,566,550 51,592 21,877 55,124 45,304 45,304 26,568 66,512 47,599 42,967 48,297 48,297 46,526 45,526					0	0 0 0 0 0 0 0 0 0 0 0 0 0 0 0 0 0 0 0
		Primary Allen Edwards Primary School Archbishop Sumner Church of Engla Ashmole Primary School Bonneville Primary School Christ Church (Brixton) Church of Engla Ashmole Primary School Christ Church (Brixton) Church of En Christ Church (Brixton) Church of Clapham Manor Primary School Corpus Christi Catholic Primary School Durand Primary School Elm Wood School Fenstanton Primary School Glenbrook Primary School Glenbrook Primary School Heathbrook Primary School Heathbrook Primary School Henry Fawcett Primary School Henry Fawcett Primary School Herbert Morrison Primary School	2808 3307 2022 2897 3324 3329 2115 5202 2783 5207 2794 2785 2836 2295 2292 2292 2291 2801			0		25,465 14,183 13,716 25,013 10,273 12,452 26,451 22,350 24,926 513,279 32,684 23,193 25,422 23,484 25,477 22,162	26,338 14,256 13,853 26,579 11,598 28,673 22,955 26,821 51,950 13,290 33,828 24,405 27,546 24,807 25,049 23,519 11,840			0	743,081 51,803 28,439 27,569 51,592 21,871 26,950 45,304 45,304 51,747 103,0458 66,512 47,598 48,291 50,526 48,291 50,526 45,880 23,799					0	0 0 0 0 0 0 0 0 0 0 0 0 0 0 0 0 0 0 0
		Primary Allen Edwards Primary School Archbishop Sumner Church of Engla Ashmole Primary School Bonneville Primary School Bonneville Primary School Christ Church (Brixton) Church of En Christ Church (Streatham) Church of Clapham Manor Primary School Corpus Christi Catholic Primary School Crown Lane Primary School Durand Primary School Elm Wood School Fenstanton Primary School Glenbrook Primary School Granton Primary School Heathbrook Primary School Heathbrook Primary School	2808 3307 2022 2897 3324 3329 2115 5202 2783 5207 2794 2785 2836 2265 2292 2295 2291			0		25,465 14,183 13,716 25,013 10,273 12,452 26,451 22,350 51,095 13,279 32,684 23,193 23,193 23,193 24,926 25,422 25,422 25,422 24,426	26,338 14,256 13,853 26,579 11,598 14,498 28,673 22,955 13,290 33,828 24,405 27,546 24,807 25,049 23,519			0	743,081 51,803 28,439 27,566,550 51,592 21,877 55,124 45,304 45,304 26,568 66,512 47,599 42,967 48,297 48,297 46,526 45,526					0	0 0 0 0 0 0 0 0 0 0 0 0 0 0 0 0 0 0 0

Part Part		NO	ERRORS/WARNINGS		Add Scl	hool															
Publish of Security Florate Fl	TABLE 3	a: FUND	DING PERIOD 2 (2009-10	0)							. e -		2 -			. e -			2 -		2 -
Page Company Formary Children S	Schools a	nd Families Financial Data C	Collection	•						delet Ium		Tumr			Jelet Tumr			delet		Do not delete this column	
Table 2a	Official City	30110013 u	na i annico i manolai bata c	Joneotion	i						not o		not c			not o			not o		not o
Table 3a	Year		2009-10	LEA Name							Do I		Do I			Do #			Do t		Do I
Solid Section Policy Pol	Contact	T Brandle		Tel No																	
Secretary Page Pa																					
Published Publ			Table 3a		AEN - identi	fied Specia	educational	needs (pupil l	led)							eds (pupil	AEN - Other	learning need	s	AEN -Socia	ıl Need
Number Processed Process					Punils with	etatemente					1		1	l 1		Ī			1		1 1
Names Pennary Secondary schools Second																				AEN boood on	
Part American Common C			Numani / Drimani / Casanda	n, achaola	Name of some		pap			у рари тоау	-	Outrooch				(9) Total				EAL, Mobility	
Modelly On 10th No. No. No. No. No. No. No. No. No. No.			Nuisery / Primary / Seconda	ry scrioois		Othor	Direct (SA+		indiv	Othor		Outreach									
Companies Comp						Other	/Mobility) 0%			Other	(7) Total AEN									(pupii-ieu)	1 1
Page Common Com					resources			100%	(Sp Units)		Identified]
Popular Popu			Uni	t value Nursery (£)												<u>асрепасти)</u>			(O) T-1-1 AEN		(10) Total
Funding Uniformity Unifor		Sorting		, , ,												1					AEN -Social
Purpli-Led Committee Com		column for	Unit va	alue Secondary (£)							led)		(non-pupil led)						needs		Need
Pupil-Led Ems Numery School and Early Years 1043 0 12,877 12,871 30,221 30,227			(1) School name		£	£	£	£	£	£	£	£	£			£	£	£	£	£	£
Pupil-Led Effina Numery School and Early Years 1043 0 12,877 12,871 30,221 30,227 0 17,068			Nursery																		
Pupil-Led Emissied Nursey School 1048 0 12,871 12,871 30,221 30,221 0 15,168 0 23,282	Pupil-Led			1043	0			12,871			12,871	30,221	30,221						(17,046	6 17,046
Pupil-Led			Ethelred Nursery School	1049	0			12,871			12,871	30,221	30,221						(16,166	6 16,166
Pupil-Led Triangle Nursery School 1027 0 12,871 12,871 30,221 30,221 0 14,848 14																			(
Nursery Total 38.897 0 0 64.355 0 0 103.282 151.107 151.107 0 0 0 0 59.232					31,126						- ,								(-,	
Primary Alten Edwards Primary School 2808 31,126 96,376 127,502 0 0 159,684 Archbishop Summer Church of Englai 3307 54,470 48,343 102,813 0 0 0 0 0 0 0 0 0 0 0 0 0 0 0 0 0 0 0	Pupii-Lea		Triangle Nursery School	1027	0			12,871			12,871	30,221	30,221	<u> </u>						14,848	14,848
Allen Edwards Primary School 2008 31,126 96,376 127,502 0 0 0 159,884 Archbishop Summer Church of Englas 3307 54,470 48,340 102,813 0 0 0 0 0 0 0 0 0 0 0 0 0 0 0 0 0 0 0			Nursery Total		38,907		0 0	64,355	0	0	103,262	151,107	151,107				0	0	(90,232	90,232
Allen Edwards Primary School 2088 31,126 96,376 127,502 0			,							1				<u> </u>	- U	lk	-11	4			السنسال
Archbishop Sumer Church of Englis 3007 54.470 48,343 102,813 0 0 0 0 0 0 0 0 0 0 0 0 0 0 0 0 0 0 0			- /																		
Ashmole Primary School 2022 31,126 51,312 82,438 0 0 0 69,460													0						(
Bonneville Primary School 2897 62.282 67.411 129.662 0 0 0 108.285													0	 			 		(
Christ Church (Brixton) Church of En 3324 46,689 49,809 96,498 0 0 0 0 0 66,154 Christ Church (Streatham) Church of 3329 15,563 24,183 39,746 0 0 0 0 0 0 43,454 Christ Church (Streatham) Church of 3329 15,563 24,183 39,746 0 0 0 0 0 0 0 0 0 0 0 0 0 0 0 0 0 0 0													0				1				
Christ Church (Streatham) Church of 3329 15,563 24,183 39,746 0 0 43,454													0	-			1				
Corpus Christi Catholic Primary Scho 5202 15,563 15,471 31,034 0 0 42,611													0						(
Crown Lane Primary School 2783 62,252 99,307 161,559 0 148,998			Clapham Manor Primary School	2115	46,689			64,496			111,185		0				1		(106,714	4 106,714
Durand Primary School 5207 23,344 153,831 177,175 0 0 173,482			'										0						(1 42,611
Elm Wood School 2794 46,689 38,757 85,446 0 0 61,910													0						(148,998
Fenstanton Primary School 2785 116,722 155,772 272,494 0 0 232,549													0						(
Gienbrook Primary School 2836 70,033 93,653 163,686 0 146,829 Granton Primary School 2265 31,126 84,761 115,887 0 0 123,200 Heathbrook Primary School 2292 23,344 54,779 78,124 0 0 92,710 Henry Cavendish Primary School 2295 62,252 47,560 193,812 0 0 63,900 Henry Fawcett Primary School 2901 46,689 94,272 140,961 0 0 0 131,841 Herbert Morrison Primary School 2868 15,563 31,712 47,275 0 0 63,131 Hill Mead Primary School 2898 23,344 99,727 123,072 0 0 180,414 Hill Meinfield Primary School 2900 85,596 92,087 177,682 0 0 142,150 Holy Trinity Church of England Prima 3621 46,689 60,859 107,548 0 0 56,653					.,						, .		0				+				0 61,910 9 232,549
Granton Primary School 2265 31,126 84,761 115,887 0 0 123,200 Hearbhrook Primary School 2292 23,344 54,779 78,124 0 0 92,710 Henry Cavendish Primary School 2295 62,252 47,560 109,812 0 0 63,900 Henry Fawcett Primary School 2901 46,689 94,272 140,961 0 0 131,841 Herbert Morrison Primary School 2868 15,563 31,712 47,275 0 0 63,131 Hill Mead Primary School 2898 23,344 99,727 123,072 0 0 180,414 Hitherfield Primary School 2900 85,596 92,087 177,682 0 0 0 142,150 Holy Trinity Church of England Prima 3621 46,689 60,689 107,548 0 0 86,653					-,		1				, .		0	 			 		,		9 232,549
Heathbrook Primary School 2292 23,344 54,779 78,124 0 0 92,710	ŀ												0								
Henry Fawcett Primary School 2901 46,689 94,272 140,961 0 0 131,841	ļ						1						0	1			1				
Herbert Morrison Primary School 2868 15,563 31,712 47,275 0 0 63,131			Henry Cavendish Primary School	2295	62,252						109,812		0						(63,900	
Hill Mead Primary School 2898 23,344 99,727 123,072 0 0 180,414 Hitherfield Primary School 2900 85,596 92,087 177,682 0 0 142,150 Holy Trinity Church of England Prima 3621 46,689 60,859 107,548 0 0 85,653	[0						(
Hitherfield Primary School 290 85,596 92,087 177,682 0 177,692 0 142,150 Holy Trinity Church of England Prima 3621 46,689 60,859 107,548 0 0 85,653	ļ												0	<u> </u>			ļ		(
Holy Trinity Church of England Prima 3621 46,689 60,859 107,548 0 0 85,653	ļ						1						0	 			<u> </u>		(
	ļ						1						0	 			 				
Immanuel and St Andrew Church of 5205 62,252 36,882 99,134 0 0 53,772							1					-	0	 		 	 	-			

	NO	ERRORS/WARNINGS		Add Scho	ool														
TABLE 3	3a: FUND	DING PERIOD 2 (2009-10)				Φ_							Φ_			Φ_	Φ_	Φ_
		nd Families Financial Data C	•	=			Do not delete this column							Do not delete this column			Do not delete this column	Do not delete this column	Do not delete this column
Cilliaren,	ociioois a	nu Families Financiai Data C	Ollection	•			o tor s col							10t c			not c s col	o to	o to s col
				1			this							S the			this c	B F	this
Year		2009-10	LEA Name																
Contact	T Brandle		Tel No																
				-															
		Table 3a		Site-specific f	actors(includir	ng pupil led)		School-spec	cific factors(ir	ncluding pupi	l led)				Budget adju	stments			
							1							1			İ		
		Nursery / Primary / Secondar	y schools	Premises Floor Area	NNDR	Capital Management Support	(11) Total Site-	Lump Sum	Small School Protection and Curriculum Protection	Split Site	Free School Meals Taken	Delegation of Paid Meals Subsidy	Teachers Pay Grant 50% Allocated on Actual	(12) Total School-	Transitional provision	Abatement of Secondary Funding			
			value Nursery (£))			specific factors							specific factors			(13)	(14) Minimum	(15) TOTAL
	Sorting		value Primary (£))			(including							(including			Total budget	Funding	BUDGET
Place-Led or Pupil-Led	column for	Unit va	lue Secondary (£))			pupil led)							pupil led)			adjustments	Guarantee	SHARE
Funding	Authorities own use	(1) School name	(2) DCSF number	£	£	£	£	£	£	£	£	£	£	£	£	£	£	£	£
		Nurserv																	
Pupil-Led		Effra Nursery School and Early Years	1043	7,515	4,588	0	12,103	44,124	0	0	4,989)	6,790	55,903			0	C	759,704
Pupil-Led		Ethelred Nursery School	1049		2,772	0	11,303	44,124	7,517	0	4,606	5	3,963	60,210			0	C	525,525
Pupil-Led Pupil-Led		Holmewood Nursery School Maytree Nursery School	1058 1055		5,550 4,420	0	12,336 8,429	44,124 44,124	0	0	8,060 5,757	,	11,076 6,060	63,260 55,941			0	C	794,094
Pupil-Led		Triangle Nursery School	1033		3,700	0		44,124	835	0	3,838	3	1,897				0	0	540,735
		,							•									Į.	
		Nursery Total		29,922	21,029	0	50,951	220,619	8,352	0	27,250	0	29,787	286,008	0	0	0	C	3,205,402
		Primary																	
		Allen Edwards Primary School	2808	24,134	23,100	0	47,234	10,760	0	0	67,549	0	17,311	95,620			0	C	2,012,028
		Archbishop Sumner Church of Englar	3307		0	0	10,353	21,521	0	0	34,542	0					0	C	1,115,610
		Ashmole Primary School	2022		11,781	0	25,510	21,521	0	0	31,088	0	-,				0	C	1,091,144
		Bonneville Primary School	2897		22,754	0	50,688	10,760	0	0	52,197	0	,				0	C	1,941,120
		Christ Church (Brixton) Church of Eng	3324	8,461	0	0	8,461	21,521	28,397	0	24,947	0	3,362				0	C	888,475
		Christ Church (Streatham) Church of	3329		0	0	9,225	21,521	0	0	26,098	0	12,661	60,280			0	C	927,874
		Clapham Manor Primary School	2115	34,366	27,170	0	61,536	10,760	0	21,069	48,359	25,095	44,735	150,019			0	0	2,073,990
		Corpus Christi Catholic Primary Scho Crown Lane Primary School	5202 2783		10,164	0	16,940 32,727	21,521 10,760	0	21,069	16,503 64,095	29,442	23,790 28,999				0		1,591,178
		Durand Primary School	5207	46,376	10,104	0	46,376	10,760	0	63,208	124,351	37,544	20,333	235,864			0		3,806,196
		Elm Wood School	2794		12,936	0	27,021	21,521	0	03,200	24,179	37,344	5,200				0		
		Fenstanton Primary School	2785	34,088	13,398	0	47,486	10,760	0	0	84,052	0	20,288	115,100			0	0	2,698,065
		Glenbrook Primary School	2836	38,140	18,942	0	57,082	10,760	0	0	69,084	0	25,127				0	0	1,947,430
		Granton Primary School	2265		16,045	0	33,445	10,760	0	0	59,873	0	13,140				0	C	1,936,837
		Heathbrook Primary School	2292	28,803	21,945	0	50,748	10,760	0	0	39,915	0	44,472	95,148			0	C	1,776,151
		Henry Cavendish Primary School	2295	25,783	23,562	0	49,345	10,760	0	0	28,785	0	33,314	72,859			0	C	1,877,333
		Henry Fawcett Primary School	2901	28,655	21,137	0	49,792	10,760	0	0	46,440	0	22,762				0	C	1,779,905
		Herbert Morrison Primary School	2868		12,012	0	22,703	21,521	25,057	0	33,774	0	17,942				0	C	973,297
		Hill Mead Primary School	2898		26,450	0	54,705	10,760	0	0	91,344	12,152	6,381	120,638			0	C	2,213,448
		Hitherfield Primary School	2900	22,303	21,021	0	43,324	10,760	0	0	49,510	0	25,312	85,583			0	C	2,055,771
	1	Holy Trinity Church of England Prima	3621	26,295	0	0	26,295	10,760	0	0	39,915	i 0	13,219	63,895	1	1	0		1,816,239

Children, Schools and Families Financial Data Collection

Table 3a - School level information

Year	2009-10	LEA Name	Lambeth	LEA No.	208	Email Address	Tbrandle@lambeth.gov.uk
Contact	T Brandle	Tel No	020 7926 9721	Version No.	1	Completion Date	26 March 2008

		Table 3a	F	Pupils funde	ed by year/ag	e groups - ag	e-weighted fur	nding													
							Year 1	Year 2	Year 3	Year 4	Year 5	Year 6	Year 7	Year 8	Year 9	Year 10	Year 11				
		Nursery / Primary / Secondar	y schools	nursery 3 yr olds	nursery 4 yr olds	Reception	Key Sta	age 1		Key S	Stage 2			Key Stage 3		Key S	Stage 4	Retakes (Year 12+)	(28) LSC Pupils (Jan 2009)	(16) Total January	
		Unit	value Nursery (£)	4981.14854	4981.14854															2009 Pupil	(3)
			, , ,	4369.65493	4369.65493	3831.85125	3831.851246	3831.85125	3361.27302	3361.27302	3361.27302	3361.27302	3361,27302							Count(FTE	Total age-
Place-Led or	Sorting		lue Secondary (£)	1000.00 100	1000.00 100	0001.00120	00011001210	0001.00120	0001.27002	0001.27002	0001127002	0001.21002	4336.0422	4336.0422	4336.0422	4873.84588	4873.84588			registered	weighted
Pupil-Led	column for												4330.0422	4330.0422	4330.0422	4073.04300	4073.04300	1		pupils)	funding
Funding	Authorities own use	(1) School name	(2) DCSF number	Pupils	Pupils	Pupils	Pupils	Pupils	Pupils	Pupils	Pupils	Pupils	Pupils	Pupils	Pupils	Pupils	Pupils	Pupils	Pupils		£
•		Immanuel and St Andrew Church of E	5205	7	18	30	30	30	30	28	29	30	0							232	845,192
		Jessop Primary School	2331	12	23	30	42	26	23	22	20	24	1 0							222	827,613
		Johanna Primary School	2332	5	21	30	30	24	24	18	17	15	5 0							184	684,221
		Jubilee Primary School	3000	1	25	54	55	52	53	55	44	49	9 0							388	1,406,155
		Julian's School	5209	0	0	29	60	30	30	30	30	30	0							239	859,343
		Kings Avenue School	2903	8	39	69	85	78	70	70	69	70	10							567	2,061,402
		Kingswood Primary School	2359	2	61	58	58	58	50	50	50	39	9 0							426	1,577,311
		Lark Hall Primary School (Including L	2371	7	27	50	58	49	41	53	52	48	3 0							385	1,400,071
		Loughborough Primary School	2905	13	48	57	59	55	60	60	56	58	3 0							465	1,703,964
		Macaulay Church of England Primary	3375	7	13		30		24											212	772,925
		Orchard School	3642	0	0	25	25													163	582,710
		Paxton Primary School	2459	3	22		30		30	30	27									229	835,108
		Richard Atkins Primary School	2504	0	27		56		44											387	1,399,735
		Rosendale Primary School	2899	2	24		88													650	2,333,093
		St Andrew's Catholic Primary School	5204	6	25		60		60											448	
		St Andrew's Church of England Prima	3403	0	0	29	30													198	707,414
		St Anne's Catholic Primary School	5201	0	26		54			55	55									408	
		St Bede's Catholic Infant School	5203	17	19	60	40	57		C	0	(<u> </u>							198	773,530
		St Bernadette Catholic Junior School	5200	0	0	0	0	0	59											227	763,009
		St Helen's Catholic School	3641	0	27		39										1			295	1,069,322
		St John The Divine Church of Englan	3457	0	26		30		30								1			234	854,637
		St John's Angell Town Church of Eng	3466	6	22		30										1			227	830,705
		St Jude's Church of England Primary St Leonard's Church of England Prim	3491 3493	0	0	30	30													207 200	736,724 713,665
		St Luke's Church of England Primary	3493	0	0	30	29													200	
		St Mark's Church of England Primary	3502	0	0	30	30		29											195	726,640 697,800
		St Mary's Roman Catholic Primary So	5208	12	15		43										1			335	1,213,420
		St Saviour's Church of England Prima	3589	12	15	30	30		30								1			209	744,858
		St Stephen's Church of England Prim	3596	0	26		30		26											210	772,084
		Stockwell Primary School	2902	1	49		61	56	59								†			450	1,643,931
		Streatham Wells Primary School	2895	8	16		30										†			234	853,091
		Sudbourne Primary School	2575	9	17		45										1			335	1,215,772
		Sunnyhill Primary School	2578	16		55	53			48										403	1,476,809

Do not delete this column

NO ERRORS/WARNINGS

TABLE 3a: FUNDING PERIOD 2 (2009-10)

Children, Schools and Families Financial Data Collection

Year	2009-10	LEA Name
Contact	T Brandle	Tel No

Year		2009-10	LEA Name										8 ∄				8 ≢			8 ∄
i cai		2000 10	LLA Name																	
Contact	T Brandle		Tel No																	
		Table 3a		Additional P	upil Led Funding									LSC Fundin	ng			AEN-Learni EAL	ng needs as	sociated with
		Unit v Unit valu	y schools	Pre-School Pupil Led Funding (Nursery Classes 3 & 4 year olds)	Pre-School Place Led Funding (Nursery Classes 3 & 4 year olds)	KS1 Alterna Rou Class -Based		Teachers Pay Grant 50% Allocated on Pupil Numbers	Personalised Learning	Practical Learning Options	LEA "Top- up" for Sixth Form Pupils		(4)	LSC Grant Allocation Funding Sixth Form Pupils	LSC Teachers Pay Grant 50% allocated on Pupil Numbers	LSC Teachers Pay Grant 50% allocated on Actuals		EAL incl in (10)		(6) Total AEN
		Unit	value Nursery (£))									Total							Learning
		Unit	value Primary (£))									Additional Pupil Led				(5) Total LSC			needs associated
Place-Led or	Sorting column for	Unit va	lue Secondary (£))									Funding				Funding			with EAL
Pupil-Led Funding	Authorities own use	(1) School name	(2) DCSF number	£	£	£	£	£	£	£	£	£	£	£	£	£	£	£	£	£
		Immanuel and St Andrew Church of E	5205	i				14,066	14,256				28,322							
		Jessop Primary School	2331					13,773	12,645				26,418							
		Johanna Primary School	2332					11,387	10,309				21,696							
		Jubilee Primary School	3000)				24,875	26,176				51,051							
		Julian's School	5209					14,301	16,914				31,215							
		Kings Avenue School	2903					33,747	35,600				69,346							
		Kingswood Primary School	2359					26,250	24,566				50,815							
		Lark Hall Primary School (Including L	2371					24,418	25,774				50,191							
		Loughborough Primary School	2905	5				28,357	28,029				56,386							
		Macaulay Church of England Primary	3375	i .				12,863	13,209				26,072							
		Orchard School	3642					9,697	11,115				20,812							
		Paxton Primary School	2459					13,898	14,014				27,912							
		Richard Atkins Primary School	2504					22,735	24,163				46,898							
	-	Rosendale Primary School	2899					38,827	43,171				81,998							
		St Andrew's Catholic Primary School	5204 3403			-		26,990 11,773	28,754				55,744							
		St Andrew's Church of England Prima St Anne's Catholic Primary School	5201	1				24,528	13,612 26,418				25,385 50,946							1
	-	St Bede's Catholic Infant School	5201		1			12,593	7,813				20,406							1
		St Bernadette Catholic Junior School	5203		 			12,593	18,283				30,981						-	+
		St Helen's Catholic School	3641		 			17,796	18,525				36,321							<u> </u>
		St John The Divine Church of Englan	3457	1	t			14,223	14,417				28,640							
		St John's Angell Town Church of Eng	3466					13,825	13,773				27,597							
		St Jude's Church of England Primary	3491					12,261	14,256				26,517							
		St Leonard's Church of England Prim	3493		İ			11,877	13,692				25,569							
		St Luke's Church of England Primary	3499		i e			12,093	14,014				26,107							
		St Mark's Church of England Primary	3502					11,613	13,290				24,902							
		St Mary's Roman Catholic Primary So	5208	3				20,194	21,424				41,618							
		St Saviour's Church of England Prima	3589					12,396	14,417				26,813							
		St Stephen's Church of England Prim	3596					12,849	12,645				25,494							
		Stockwell Primary School	2902					27,358	27,787				55,146							
		Streatham Wells Primary School	2895					14,197	14,498				28,695							
		Sudbourne Primary School	2575					20,233	21,263				41,496							
		Sunnyhill Primary School	2578	1				24,577	24,243				48,821							

	NO	ERRORS/WARNINGS																				
TABLE		DING PERIOD 2 (2009-10	.																			
IABLE	oa: FUNL	ING PERIOD 2 (2009-10	')							n n			ete E			ete			ete E			ete L
Children,	Schools a	nd Families Financial Data C	ollection							Do not delete this column			Do not delete this column			Do not delete this column			Do not delete this column			Do not delete this column
Year		2009-10	LEA Name							this			Do r			8 <u>‡</u>			S #			Do r
Contact	T Brandle		Tel No																			
		Table 3a		AEN - identif	fied Special	educational	needs (pupil	led)			(8) Total AEN - id needs (non-pupil		al educational	AEN - Ot	her learning ne dependent)	eds (pupil	AEN - Other	learning need	ds	AEN -Social	Need	
				Pupils with (pupi		statements	h or without (place-led and il-led)	statements	or without s (place-led s pupil-led)]							AEN based on		
		Nursery / Primary / Secondar	y schools	Named pupil individually assigned resources	Other	Direct (SA+ /Mobility) 0%	Proxy (Prior Attainment) 100% /Other 100%	Named pupil indiv assigned resources (Sp Units)	Other	(7) Total AEN	Outreach					(9) Total AEN - Other learning needs (pupil	=			EAL, Mobility and FSM (pupil-led)		
		Unit	value Nursery (£)							Special			(8) Total AEN -			dependent)			1			1
	0	Unit	value Primary (£)							Educational Needs (pupil-			identified Special educational needs						(9) Total AEN - Other learning			(10) Total AEN -Social
Place-Led or	Sorting column for	Unit va	lue Secondary (£)							led)			(non-pupil led)						needs			Need
Pupil-Led Funding	Authorities own use	(1) School name	(2) DCSF number	£	£	£	£	£	£	£	£	£	£			£	£	£	£	£	£	£
		Immanuel and St Andrew Church of E	5205	62,252			36,882			99,134			0						(53,772		53,772
		Jessop Primary School	2331	7,781			53,972			61,754			0						(58,620		58,620
		Johanna Primary School	2332	23,344			37,613			60,957			0						(67,123		67,123
		Jubilee Primary School Julian's School	3000 5209	54,470 23,344			86,191 24,095	577,329		717,990 47,439			0					<u> </u>		132,089 34,731	⊢—	132,089 34,731
		Kings Avenue School	2903	70,033			144,146	291,133		505,312			0		1			<u> </u>		201,571		201,571
		Kingswood Primary School	2359	46,689			94,436	201,100		141,125			0		1					134,410		134,410
		Lark Hall Primary School (Including L	2371	46,689			104,078	862,148		1,012,915			0		1				(166,003		166,003
		Loughborough Primary School	2905	62,252			85,568			147,820			0						(163,465		163,465
		Macaulay Church of England Primary	3375	62,252			19,571			81,823			0						(23,337		23,337
		Orchard School	3642	0			41,801			41,801			0	1					(78,012	└	78,012
		Paxton Primary School	2459	31,126			29,967			61,093			0	1				1	(46,709	⊢—	46,709
		Richard Atkins Primary School Rosendale Primary School	2504 2899	23,344 46,689			82,833 80,150			106,178 126,838			0		-		1	 		137,318 95,294		137,318 95,294
		St Andrew's Catholic Primary School	5204	38,907		†	33,283			72,191			0		 		 	 	-	79,727		79,727
		St Andrew's Church of England Prima	3403	0			28,708			28,708			0				1	1		43,549		43,549
		St Anne's Catholic Primary School	5201	46,689		Ì	65,022			111,711			0						(138,731		138,731
		St Bede's Catholic Infant School	5203	15,563			23,979			39,541			0						(56,086		56,086
		St Bernadette Catholic Junior School	5200	54,470			33,566			88,036			0						(38,944		38,944
		St Helen's Catholic School	3641	15,563		ļ	43,897			59,460			0					<u> </u>	(112,378		112,378
		St John The Divine Church of Englan St John's Angell Town Church of Eng	3457 3466	15,563 23,344		1	25,648 47,829	 		41,211 71,174			0	1	 		1	 	-	70,638 89,148		70,638 89,148
		St Jude's Church of England Primary	3466	23,344			21,099	-		44,443			0		 		 	 	-	39,854		39,854
		St Leonard's Church of England Prim	3493	38,907			20,935			59,842			0		 		 	†	1	22,053	$\overline{}$	22,053
		St Luke's Church of England Primary	3499	38,907			31,227			70,135			0					1		29,838		29,838
		St Mark's Church of England Primary	3502	23,344			20,393			43,738			0						(45,630		45,630
		St Mary's Roman Catholic Primary So	5208	7,781			28,733			36,515			0						(78,786		78,786
		St Saviour's Church of England Prima	3589	15,563		ļ	28,979			44,542			0						(31,483	└	31,483
		St Stephen's Church of England Prim	3596	31,126			35,324			66,450			0						(64,833		64,833
		Stockwell Primary School	2902	46,689		1	72,731	.		119,420			0	1	1		 			140,831 48,350		140,831
		Streatham Wells Primary School Sudbourne Primary School	2895 2575	38,907 46,689			27,410 32.832	-		66,317 79,520			0		1		1	-	-	48,350 61,350		48,350 61,350
		Sunnyhill Primary School	2578	70,033		1	91,303			161,336			0		1		1	 		141,801	$\overline{}$	141,801

				_																		
	NO	ERRORS/WARNINGS					Add Scho	ool														
TABLE 3	a: FUND	DING PERIOD 2 (2009-10))	•													0					
		•		_		a elet				am relete							amn m			an elete	a elete	m relete
Children,	Schools a	nd Families Financial Data C	ollection	-		Do not delete this column				Do not delete this column							Do not delete this column			Do not delete this column	Oo not delete this column	o not delete this column
						D or				Do n							Don			this	this	Do n
Year		2009-10	LEA Name																			
Contact	T Brandle		Tel No																			
				1																		
		Table 3a		AEN -Social Nee	ed (not pup	il dependent)	Site-specific fa	actors(includi	ng pupil led)		School-spec	cific factors(in	ncluding pup	il led)				Budget adju	ustments			1
																						1
									Capital			Small School Protection			Delegation of	Teachers Pay Grant			Abatement of			1
		Nursery / Primary / Secondar	y schools			(12 Total	Premises Floor Area	NNDR	Management		Lump Sum	and	Split Site	Free School Meals Taken	Paid Meals	50%		Transitional provision	Secondary			1
						AEN -Social Need (not	1 looi Alca		Support			Curriculum Protection		Wicais Taken	Subsidy	Allocated on Actual		provision	Funding			1
						pupil				(11) Total Site-		1 Totaction				Actual	(12)					1
		Unit	value Nursery (£			dependent)				specific							Total School- specific				(14)	(15)
			value Primary (£)						factors (including							factors (including			(13) Total budget	Minimum Funding	TOTAL BUDGET
Place-Led or	Sorting column for	Unit val	lue Secondary (£)						pupil led)							pupil led)			adjustments	Guarantee	SHARE
Pupil-Led Funding	Authorities own use	(1) School name	(2) DCSF number			£	£	£	£	£	£	£	£	£	£	£	£	£	£	£	£	£
		Immanuel and St Andrew Church of E	5205	5			10,761	0	0	10,761	21,521	0	C	18,422	4,742	13,878	58,563			0	0	1,095,744
		Jessop Primary School	2331				25,071	15,708	0	40,779	10,760	5,011	C	30,320	0	9,042	55,134			0	0	1,070,318
		Johanna Primary School	2332				16,514	11,550	0	28,064	21,521	40,000	C	27,250	0	9,714	98,485			0	0	960,546
		Jubilee Primary School Julian's School	3000 5209				23,761 13,165	53,130 2,795	0	76,891 15,960	21,521 21,521	0		28,785	0	45,077 12,836	95,383 47,406			0	23,644	2,503,203 1,036,094
		Kings Avenue School	2903				37,446	26,565	0	64,011	21,521	0	21,069	-,	0	14,798	139,137			0	0	3,040,779
		Kingswood Primary School	2359				26,095	21,021	0	47,116	10,760	0	C	70,235	0	13,309	94,304			0	0	2,045,082
		Lark Hall Primary School (Including L	2371				29,679	28,067	0	57,746	21,521	0	C	63,327	0	40,047	124,895			0	0	2,811,821
		Loughborough Primary School	2905				31,927	24,255	0	56,182	10,760	0	C	65,630	0	24,000	100,390			0	0	2,228,207
		Macaulay Church of England Primary	3375				11,898	0	0	11,898	21,521	0	C	12,282	0	10,565	44,368			0	0	960,422
		Orchard School	3642 2459				25,305 11,594	13,167	0	25,305 24,761	21,521 21,521	40,000		38,764	0	7,490	100,285 49,736			0	0	848,926 1,045,319
		Paxton Primary School Richard Atkins Primary School	2504				28.334	22,176	0	50,510	10,760	0		63,327	10,572	15,263	99,922			0	0	1,840,560
		Rosendale Primary School	2899	 			41,473	36,960	0	78,433	10,760	0		34,158	0,572	15,924	60,842			0	0	2,776,498
		St Andrew's Catholic Primary School	5204	1			20,784	0	0	20,784	10,760	0	C	20,725	21,934	43,682	97,101			0	0	1,947,361
		St Andrew's Church of England Prima	3403				9,503	0	0	9,503	21,521	0	C	17,655	0	4,973	44,149			0	0	858,707
		St Anne's Catholic Primary School	5201	ļļ.			17,304	0	0	17,304	10,760	0		42,602	18,772	5,919	78,053			0	0	1,870,597
		St Bede's Catholic Infant School	5203	3			9,893	0	0	9,893	21,521	40,000		17,271	10,374	8,007	97,173			0	0	996,629
	\vdash	St Bernadette Catholic Junior School St Helen's Catholic School	5200 3641				11,151 14.640	0	0	11,151 14,640	21,521 21,521	0		20,341	10,967	19,562 28,423	72,391 83.334			0	0	1,004,512 1,375,455
		St John The Divine Church of Englan	3457				22,008	1.536	0	23.544	21,521	0		29,169	0	9,469	60,159			0	0	1,078,829
		St John's Angell Town Church of Eng	3466				10,006	.,500	0	10,006	21,521	0	C	32,623	0	15,751	69,895			0	0	1,098,525
		St Jude's Church of England Primary	3491				12,167	0	0	12,167	21,521	0	C	21,109	0	3,872	46,502			0	0	906,206
		St Leonard's Church of England Prim	3493				8,956	0	0	8,956	21,521	0	C	6,908	0	3,853	32,282			0	0	862,367
		St Luke's Church of England Primary	3499				8,808	0	0	8,808	21,521	0	C	17,271	0	9,433	48,225			0	0	909,753
		St Mark's Church of England Primary St Mary's Roman Catholic Primary So	3502 5208				20,723 17,825	0	0	20,723 17,825	21,521 21,521	0		16,887	22,823	5,805 23,551	44,213 90,155			0	0	877,006 1,478,318
	\vdash	St Mary's Roman Catholic Primary So St Saviour's Church of England Prima	3589				17,825 21,921	0	0	17,825 21,921	21,521	0		22,260	22,823	5,345	90,155 38,379			0	0	1,478,318
		St Stephen's Church of England Prim	3596				11,802	0	0	11,802	21,521	10,023		30,320	0	3,440	65,303			0	0	1,005,968
		Stockwell Primary School	2902				27,622	27,258	0	54,880	10,760	0	0	56,035	13,338	21,482	101,615			0	0	2,115,824
		Streatham Wells Primary School	2895	5			10,908	13,398	0	24,306	21,521	0		19,190	0	18,728	59,439			0	0	1,080,198
		Sudbourne Primary School	2575				19,352	17,787	0	37,139	21,521	0	C	29,169	0	7,995	58,684			0	0	1,493,962
		Sunnyhill Primary School	2578	3			19,439	23,447	0	42,885	10,760	0	C	57,570	0	18,395	86,725			0	0	1,958,377

Children, Schools and Families Financial Data Collection

Year	2009-10	LEA Name	Lambeth	LEA No.	208	Email Address	Tbrandle@lambeth.gov.uk
Contact	T Brandle	Tel No	020 7926 9721	Version No.	1	Completion Date	26 March 2008

d or Sorting ded column for authorise own use	Unit va s	t value Nursery (£ t value Primary (£ t value Primary (£ t value Primary (£ (2) DCSF number 2591 5206 2611 2624 2651	6	nursery 4 yr olds 4981.14854 4369.65493 Pupils	Reception 3831.85125	Year 1 Key St 3831.851246	Year 2 age 1 3831.85125	Year 3	Year 4 Key S	Year 5	Year 6	Year 7	Year 8 Key Stage 3	Year 9	Year 10	Year 11	Retakes (Year 12+)	(28) LSC Pupils (Jan 2009)		
ed Authorities	Unit va Unit va Unit va (1) School name (1) School name (1) Felterscof Primary School The Reay Primary School Vauxhall Primary School Woodmansterne Primary School Woydl Primary School Wyvil Primary School	t value Nursery (£ t value Primary (£ t value Primary (£ t value Primary (£ (2) DCSF number 2591 5206 2611 2624 2651	olds) 4981.14854) 4369.65493) Pupils 1 5 6	olds 4981.14854 4369.65493					Key S	tage 2			Kay Stage 2					LSC Pupils		
ed Authorities	Unit va (1) School name Telferscot Primary School The Reay Primary School The Reay Primary School Vauxhall Primary School Wadnut Tree Walk Primary School Woodmansterne Primary School Wywil Primary School	value Primary (£ silue Secondary (£ silue Secondary (£ (2) DCSF number 2591 5206 2611 2626 2657	Pupils 1 5 6 6	4369.65493	3831.85125	3831.851246	2024 05425						Key Stage 3		Key St	tage 4		(341 2005)	(16) Total January	
ed Authorities	(1) School name Tellerscot Primary School The Reay Primary School Vaudrail Primary School Woodmansterne Primary School Woodmansterne Primary School Wywil Primary School	(2) DCSF number 2591 5206 2617 2626 2657	Pupils 1 5 6 6		3831.85125	3831.851246	2024 05425												2009 Pupil	(3)
ed Authorities	(1) School name Telferscot Primary School The Reay Primary School Vaushall Primary School Wadlen Tree Walk Primary School Woodmansterne Primary School Wyull Primary School	(2) DCSF number 2591 5206 2617 2626 2657	Pupils 1 5 6 6					3361.27302	3361.27302	3361.27302	3361.27302	3361.27302							Count(FTE	Total a
Authorities	(1) School name Telferscot Primary School The Reay Primary School Vaushall Primary School Wadlen Tree Walk Primary School Woodmansterne Primary School Wyull Primary School	(2) DCSF number 2591 5206 2617 2626 2657	5 6	Pupils								4336.0422	4336.0422	4336.0422	4873.84588	4873.84588			registered pupils)	weigh fundir
	(1) School name Tellerscot Primary School The Reay Primary School Vauxhall Primary School Walnut Tree Wallk Primary School Woodmansterne Primary School Wyvil Primary School	number 2591 5200 2617 2626 2657	5 6	Pupils															F=F)	
	The Reay Primary School Vauxhall Primary School Walnut Tree Walk Primary School Woodmansterne Primary School Wyvil Primary School	5206 2617 2626 2657	6		Pupils	Pupils	Pupils	Pupils	Pupils	Pupils	Pupils	Pupils	Pupils	Pupils	Pupils	Pupils	Pupils	Pupils		£
	Vauxhall Primary School Walnut Tree Walk Primary School Woodmansterne Primary School Wyvil Primary School	2617 2626 2657		19				30	30	29	29	0							228	82
	Walnut Tree Walk Primary School Woodmansterne Primary School Wyvil Primary School	2626 2657		20				30	30	30	30	0							234	85
	Woodmansterne Primary School Wyvil Primary School	2657		24				29	25	24	22	0							207	76
	Wyvil Primary School			23				29		39	26								258	94
	• • • • • • • • • • • • • • • • • • • •							60		60	60	0							468	1,70
	Primary Total (excluding middle d	2664	15	63	59	60	60	60	60	51	54	0							482	1,78
		deemed)	280	1,387	2,631	2,766	2,633	2,580	2,565	2,490	2,445	40	0	0	0	0			19,817	72,067
	Primary Middle Deemed																			
						l .													0	
	Middle Deemed Primary Total		0	0	0	0	0	0	0	0	0	0	0	0	0	0			0	
	Primary Total		280	1,387	2,631	2,766	2,633	2,580	2,565	2,490	2,445	40	0	0	0	0			19,817	72,067
	receint of individually assigned re Secondary	ecurroes in																		
	Archbishop Tenison's School	5403	3									91	96	116	99	88		46	536	2,22
	Bishop Thomas Grant Catholic Secon	5401										190	191	193	180	179		0	933	4,23
	Charles Edward Brooke School	4509										142	136	146	145	182		72	823	3,43
	Dunraven School	5402										196	196	188	196	202		218	1,196	4,45
	La Retraite Roman Catholic Girls' Sch	5400	0									143	143	148	146	141		168	889	3,28
	Lilian Baylis Technology School	4321	1									122	126	124	127	125		0	624	2,84
	London Nautical School	5405	5									114	118	117	110	110		91	660	2,58
	Norwood School	4223	3									155	155	138	144	134		20	746	3,29
	St Martin in the Fields High School fo	5404	4									140	150	150	138	138		169	885	3,25
	Stockwell Park School	4322	2									200	200	204	201	179		0	984	4,47
	The Elmgreen School	4731	1									180	180	180	0	0		0	540	2,34
	Stockwell Park School	4322 4731	2					0	0	0	O	200	200	204			0	169 0 0 784	984	E
																			0	ட
	Middle Deemed Secondary Total							0	0	0	0	0	0	0	0	0	0	0	0	
								0	0	0	0	1,673	1,691	1,704	1,486	1,478	0	784	8,816	36,
	Secondary Total																	i l	I	4

Table 3a - School level information

	NO	ERRORS/WARNINGS																		
TARLE 3	a· FUNI	DING PERIOD 2 (2009-10	n)																	
		nd Families Financial Data C		•									Do not delete this column				Do not delete this column			Do not delete this column
			1	1									o not nis co				o not nis co			o not nis co
Year		2009-10	LEA Name										ă ≠				₫ =			ă ≠
Contact	T Brandle		Tel No	1																
		Table 3a		Additional P	upil Led Funding									LSC Fundir	ng			AEN-Leam EAL	ng needs as	ssociated with
		Nursery / Primary / Secondar	ry schools	Pre-School Pupil Led Funding (Nursery Classes 3 & 4 year olds)	Pre-School Place Led Funding (Nursery Classes 3 & 4 year olds)	Ro	Ghost- Funding	Teachers Pay Grant 50% Allocated on Pupil Numbers	Personalised Learning	Practical Learning Options	LEA "Top- up" for Sixth Form Pupils	Other Place led Funding (treated as Pupil Led)	(4)	LSC Grant Allocation Funding Sixth Form Pupils	LSC Teachers Pay Grant 50% allocated or Pupil Numbers	LSC Teachers Pay Grant 50% allocated or Actuals		EAL incl in (10)		(6) Total AEN
			t value Nursery (£)										Total Additional				(5)			Learning needs
Place-Led or	Sorting		t value Primary (£)										Pupil Led Funding				Total LSC Funding		\vdash	associated with EAL
Pupil-Led Funding	column for Authorities own use	(1) School name	(2) DCSF number	£	£	£	£	£	£	£	£	£	£	£	£	£	£	£	£	£
		Telferscot Primary School	2591					13,794	14,176				27,969							С
		The Reay Primary School Vauxhall Primary School	5206 2617					14,179 12.650	14,498 12,243				28,676 24,892						 	0
		Walnut Tree Walk Primary School	2626					15,703	15,947				31,651							
		Woodmansterne Primary School Wyvil Primary School	2657 2664					28,445 30,770	28,754 29,237				57,198 60,007						├ ──	0
!		Primary Total (excluding middle of	•		1 0	1	I (1,200,842	1,251,073	0								· · ·		
			,					1,000,000	1,231,311				2,101,010							<u> </u>
		Primary Middle Deemed											0							C
		Middle Deemed Primary Total		0	0	0	C	0	0	0		0	0					(D C
		Primary Total		0	0	0	C	1,200,842	1,251,073	0		0	2,451,916					() (D C
		runding for SEN primary pupils v	SEN III		<u> </u>	1	IJ	!!!				1	l					11		.!
		receint of individually assigned re																		
		Secondary	5403					05.504	70.500	17.042			400,000	040.040	40.47	.1 5.47	200.00			
		Archbishop Tenison's School Bishop Thomas Grant Catholic Second	5403 r 5401					35,501 67,621	73,520 139,275	32,716			126,062 239,613	210,049	13,17	1 5,479 0 (228,698			
		Charles Edward Brooke School	4509 5402					54,757	102,879 140,731	29,800			187,436 248,070	495,179 1.301.801	16,58		520,335			
		Dunraven School La Retraite Roman Catholic Girls' Sci	5402 5400			 		71,069 52,338	140,731 105,305	36,270 26,155		 	248,070 183,799	1,301,801 867,404	22,33 15,36			9	\vdash	1
		Lilian Baylis Technology School	4321					45,328	90,262	22,965			158,555	(0 () (
		London Nautical School Norwood School	5405 4223					41,249 52,607	84,681 108,702	20,049 25,335		1	145,979 186,644	473,213 171,180	11,63	10,83	495,689			1 -
		Norwood School St Martin in the Fields High School fo	4223 5404			 		52,607 51,898	108,702 106,761	25,335 25,152		 	186,644 183,812	171,180 961,006	11,90	0 20,12			\vdash	1 - 7
		Stockwell Park School	4322					71,330	146,554	34,630			252,514	(1	0 (0 (
Į.		The Elmgreen School	4731	l .	l	l		37,355	131,025	0		l	168,380	(L	0 () (
		Secondary Total (excluding midd	lle deemed)	0	0	0	C	581,053	1,229,695	270,115	(0	2,080,862	4,479,833	90,99	1 90,99	4,661,815	(c) (
j		Secondary Middle Deemed											0	L						(
		Middle Deemed Secondary Total	ı	0	0	0	0	0	0	0	C	0	0	(0 (0	(0 0
		Secondary Total		0	0	0	O	581,053	1,229,695	270,115	C	0	2,080,862	4,479,833	90,99	1 90,99	1 4,661,815) (0
		runging for SEN Secondary pupil	IS WIUI OF IN III																	
		receint of individually assigned re																		

	NO	ERRORS/WARNINGS																				
TABLE 3	Ba: FUND	DING PERIOD 2 (2009-10))							ete nr			ete E			ete nr			ete r			ete ur
Children,	Schools a	and Families Financial Data C	ollection							Do not delete this column			Do not delete this column			Do not delete this column			Do not delete this column			Do not delete this column
Year		2009-10	LEA Name							Do			B E			B E			O #			Do I
Contact	T Brandle		Tel No																			
		Table 3a		AEN - identi	fied Special	educational	needs (pupil l	led)			(8) Total AEN - id needs (non-pupil		al educational		er learning ne dependent)	eds (pupil	AEN - Other I	earning need	s	AEN -Social	Need	
				Pupils with (pupi		statements (n or without place-led and I-led)		or without (place-led pupil-led)											AEN based on		
		Nursery / Primary / Secondar	ry schools	Named pupil individually assigned resources	Other	Direct (SA+ /Mobility) 0%	Proxy (Prior Attainment) 100% /Other 100%	Named pupil indiv assigned resources (Sp Units)	Other	(7) Total AEN Identified	Outreach					(9) Total AEN - Other learning needs (pupil dependent)				EAL, Mobility and FSM (pupil-led)		
			value Nursery (£) t value Primary (£)							Special Educational			(8) Total AEN - identified Special			форолисти			(9) Total AEN -			(10) Total
Place-Led or	Sorting column for		lue Secondary (£)							Needs (pupil- led)			educational needs (non-pupil led)						Other learning needs			AEN -Social Need
Pupil-Led Funding	Authorities own use	(1) School name	(2) DCSF number	£	£	£	£	£	£	£	£	£	£			£	£	£	£	£	£	£
		Telferscot Primary School The Reay Primary School	2591 5206	7,781 46,689			27,461 25,752			35,243 72,441			0						(44,045 42,786		44,045 42,786
		Vauxhall Primary School	2617	38,907		1	53,801			92,708			0						(111,571		111,571
		Walnut Tree Walk Primary School Woodmansterne Primary School	2626 2657	31,126 38,907			44,025 61,826			75,151 100,733			0						0	86,158 128,616		86,158 128,616
		Wyvil Primary School	2664			1	96,443	298,337		480,375			0						(179,145		179,145
		Primary Total (excluding middle of	deemed)	2,357,776	(0	3,467,988	2,028,947	0	7,854,712	(0	0	o	0	0	0	0	C	5,626,893	0	5,626,893
		Primary Middle Deemed		1		1				0		1	0	1		1			1 0			0
		•																				
		Middle Deemed Brimes Tetal	1										ur a	ı ı						ı		
		Middle Deemed Primary Total		0	(0	0	0	0	0	(0	0			0	0	0	C	0	0	0
		Middle Deemed Primary Total Primary Total		2,357,776	(0 0	3,467,988	2,028,947	0	7,854,712	(0	0			0	0	0	C	5,626,893	0	5,626,893
		Primary Total	WILLI SEIN III	2,357,776	(0	3,467,988	2,028,947	0	7,854,712	(0	0			0	0	0	C	5,626,893	0	5,626,893
		Primary Total	WILLI DEIN III	2,357,776	(0 0	3,467,988	2,028,947	0	7,854,712 0	(0	0			0	0	0	C	5,626,893	0	5,626,893
		Primary Total Furning or Serv primary pupils v receint of individually assigned re Secondary Archbehop Tenison's School	5403	71,130		0	76,896	2,028,947	0	0 148,026	(0	0			0	0	o o		72,736	0	72,736
		Primary Total Furroung for Sen primary pupils v receint of individually assigned re Secondary Archbishop Tenison's School Bishop Thomas Grant Catholic Secon Charles Edward Brooke School	5403 5401 4509	71,130 97,842 24,610	(0	76,896 112,002 186,352	2,028,947	0	148,026 209,844 210,962	(0	0			0 0 0 0 0 0	0	0		72,736 123,236 209,757	0	72,736 123,236 209,757
		Primary Total running or JEW primary pupils vicesint of individually assigned as Secondary Archbishop Tenison's School Bishop Thomas Grant Catholic Secon Charles Edward Brooks School Durrawen School Durrawen School	5403 5401 4509 5402	71,130 97,842 24,610 123,953		0	76,896 112,002 186,352 140,314	2,028,947	0	148,026 209,844 210,962 264,267	(0	0 0 0 0 0 0 0 0 0 0 0 0 0 0 0 0 0 0 0 0			0	0	0		72,736 123,236 209,757 148,617	0	72,736 123,236 209,757 148,617
		Primary Total Furning or SEN primitary pupils vice-ceint of individually assigned re Secondary Alarbhishop Tenison's School Bishop Thomas Grant Catholic Secon Charles Edward Brooke School Dunrawa School La Retrate Roman Catholic Girls' Sc Lillian Baylis Technology School	5403 5401 4509 5402 5402 5400 4321	71,130 97,842 24,610 123,953 18,008 66,628	(0	76,896 112,002 186,352 140,314 81,128 220,970	2,028,947	0	148,026 209,844 210,962 264,267 99,136 287,598	(0	0 0 0 0 0			0 0 0 0 0 0 0 0 0 0	0	a a		72,736 123,236 209,757 148,617 106,798 267,769	0	72,736 123,236 209,757 148,617 106,798 267,769
		Primary Total running or Sen primary pupils v receind of individually assigned re Secondary Archbehop Tenison's School Bishop Thomas Grant Catholic Secor Charles Edward Brooke School Dunraven School La Retraite Roman Catholic Girls' Sci Lilian Baylis Technology, School London Naudical School	5403 5401 4509 5402 5402 5400 4321 5405	71,130 97,842 24,610 123,953 18,008 66,628 99,342	(0	76,896 112,002 186,352 140,314 81,128 220,970 68,303	2,028,947	0	148,026 209,844 210,962 264,267 99,136 287,598 167,645	(0	0 0 0 0 0 0 0 0 0 0 0 0 0 0 0 0 0 0 0 0			0 0 0 0 0 0 0 0 0 0 0 0 0 0 0 0 0 0 0 0	0	C		72,736 123,236 209,757 148,617 106,798 267,769 68,740	0	72,736 123,236 209,757 148,617 106,798 267,769 68,740
		Primary Total running on SEN primary pupils v receisin of individually assigned re Secondary Archbehop Tenison's School Bishop Thomas Grant Catholic Secoi Charles Edward Brooke School Dunraven School La Retraite Roman Catholic Girls' Sci Lillian Baylis Technology School London Nautical School Norwood School Norwood School Si Martiin in the Fields High School for	5403 5401 4509 5402 5402 5400 4321 5405 4223 5404	71,130 97,842 24,610 123,953 18,008 66,628 99,342 55,524 49,221	(0	76,896 112,002 186,352 140,314 81,128 220,970 68,303 184,030	2,028,947	0	0 148,026 209,844 210,962 264,267 99,136 287,598 167,645 239,554 239,554	(0	0 0 0 0 0 0 0 0			0 0 0 0 0 0 0 0 0 0 0 0 0 0 0 0 0 0 0 0	0	0		72,736 123,236 209,757 148,617 106,798 267,769 68,740 181,523 93,657	0	72,736 123,236 209,757 148,617 106,798 267,769 68,740 181,523 93,657
		Primary Total running on Sen primary pupils v receint of individually assigned re Secondary Archbishop Tenison's School Bishop Thomas Grant Catholic Secon Charles Edward Brooke School Dunrawen School Lilian Baylis Technology School Lundon Nautical School Nonwood School Sit Martin in the Fields High School for Stockwell Park School	5403 5401 4509 5402 5402 5400 4321 5405 4223 5404 4322	71,130 97,842 24,610 123,953 18,008 66,628 99,342 55,524 49,221 70,230	(0	76,896 112,002 186,352 140,314 81,128 220,970 68,303 184,030 101,379 350,355		0	148,026 209,844 210,962 264,267 99,136 287,598 167,645 239,554 230,183 420,585	(0	000000000000000000000000000000000000000			0 0 0 0 0 0 0 0 0 0 0 0 0 0 0 0 0 0 0 0	0	0		72,736 123,236 209,757 148,617 106,798 267,769 68,740 181,523 93,657 409,100	0	72,736 123,236 209,757 148,617 106,798 68,740 181,523 93,657 409,100
		Primary Total running on SEN primary pupils v receisin of individually assigned re Secondary Archbehop Tenison's School Bishop Thomas Grant Catholic Secoi Charles Edward Brooke School Dunraven School La Retraite Roman Catholic Girls' Sci Lillian Baylis Technology School London Nautical School Norwood School Norwood School Si Martiin in the Fields High School for	5403 5401 4509 5402 5400 4321 5405 4223 5404 4322 4731	71,130 97,842 24,610 123,953 18,008 66,628 99,342 55,524 49,221 70,230		0 0	76,896 112,002 186,352 140,314 81,128 220,970 68,303 184,030		0	0 148,026 209,844 210,962 264,267 99,136 287,598 167,645 239,554 239,554		0	000000000000000000000000000000000000000		0	0 0 0 0 0 0 0 0 0 0 0	0	G G		72,736 123,236 209,757 148,617 106,798 267,769 68,740 181,523 93,657	0	72,736 123,236 209,757 148,617 106,798 267,769 68,740 181,523 93,657
		Primary Total running or Sen primary pupils v receind of individually assigned re Secondary Archbehop Tenison's School Bishop Thomas Grant Catholic Secor Charles Edward Brooke School Dunraven School La Retraite Roman Catholic Girls' Sci Lilian Baylis Technology School London Nautical School Norwood School Stockwell Park School The Elingreen School	5403 5401 4509 5402 5400 4321 5405 4223 5404 4322 4731	71,130 97,842 24,610 123,953 18,008 66,628 99,342 55,524 49,221 70,230 90,339		0	76.896 112,002 186.352 140,314 81,128 220,970 68,303 184,030 101,379 350,355 116,279	79,583	0	148,026 209,844 210,962 264,267 99,136 287,598 167,645 239,554 230,183 420,585 207,218		0	000000000000000000000000000000000000000		0	0 0 0 0 0 0 0 0 0 0 0 0 0 0 0 0 0 0 0 0	0	0		72,736 123,236 209,757 148,617 106,798 267,769 68,740 181,523 93,657 409,100 122,002	0	72,736 123,236 209,757 148,617 106,798 267,769 68,740 181,523 93,657 409,100 122,002
		Primary Total running or SEN primary pupils or receipt of individually assigned re- Secondary Archbishop Tenison's School Bishop Thomas Grant Catholic Secoi Charles Edward Brooke School Dunraven School La Retraite Roman Catholic Girls' Sci Lillian Baylis Technology School London Nautical School Norwood School Sitockwell Park School The Elimpreen School Secondary Total (excluding midd	5403 5401 5401 5409 5402 5400 5400 5405 5405 4223 5404 4322 4731 le deemed)	71,130 97,842 24,610 123,953 18,008 66,628 99,342 55,524 49,221 70,230 90,339		0	76.896 112,002 186.352 140,314 81,128 220,970 68,303 184,030 101,379 350,355 116,279	79,583	0	148,026 209,844 210,962 264,267 99,136 287,598 167,645 239,554 230,183 420,585 207,218		0	000000000000000000000000000000000000000		0	0 0 0 0 0 0 0 0 0 0 0 0 0 0 0 0 0 0 0 0	0			72,736 123,236 209,757 148,617 106,798 267,769 68,740 181,523 93,657 409,100 122,002	0	72,736 123,236 209,757 148,617 106,798 267,769 68,740 181,523 93,657 409,100 122,002
		Primary Total running on Serv primary pupils v receilin of individually assigned re Secondary Archbehop Tenison's School Bishop Thomas Grant Catholic Secor Charles Edward Brooke School Dunraven School Lar Retraite Roman Catholic Girls' Sci Lilian Baylis Technology School London Nautical School Norwood School Stockwell Park School The Eingreen School Secondary Total (excluding midd Secondary Middle Deemed	5403 5401 5401 5409 5402 5400 5400 5405 5405 4223 5404 4322 4731 le deemed)	71,130 97,842 24,610 123,953 18,008 66,628 99,342 55,524 49,221 70,230 90,339			76.896 112,002 186.352 140,314 81,128 220,970 68,303 184,030 101,379 350,355 116,279	79,583	0	148,026 209,844 210,962 264,267 99,136 287,598 167,645 239,554 230,183 420,585 207,218		0	0 0 0 0 0 0 0 0 0 0 0 0 0 0 0 0 0 0 0 0		0	0 0 0 0 0 0 0 0 0 0 0 0 0 0 0 0 0 0 0 0	0	0		72,736 123,236 209,757 148,617 106,798 267,769 68,740 181,523 93,657 409,100 122,002	0	72,736 123,236 209,757 148,617 106,798 267,769 68,740 181,523 93,657 409,100 122,002

	NO	ERRORS/WARNINGS				Add Sch	ool														
TABLE 3	a: FUND	DING PERIOD 2 (2009-10))	-	2 -				9 -							9 c			2 -	2 c	2 c
Children,	Schools a	and Families Financial Data C	ollection	<u>.</u>	Do not delete this column				Do not delete this column							Do not delete this column			Do not delete this column	Do not delete this column	Do not delete this column
Year		2009-10	LEA Name]	Do n this				Do n this							Do n this			Do n this	Do n this	Do n this
Contact	T Brandle		Tel No																		
		Table 3a		AEN -Social Need (not	pupil dependent)	Site-specific f	actors(includ	ng pupil led)		School-spec	cific factors(in	ncluding pup	il led)				Budget adju	stments			
		Nursery / Primary / Seconda	ry schools		(12 Total AEN -Social Need (not	Premises Floor Area	NNDR	Capital Management Support		Lump Sum	Small School Protection and Curriculum Protection	Split Site	Free School Meals Taken	Delegation of Paid Meals Subsidy	Teachers Pay Grant 50% Allocated on Actual		Transitional provision	Abatement of Secondary Funding			
					pupil dependent)				(11) Total Site-							(12) Total School-					
			t value Nursery (£)		_				specific factors							specific factors			(13)	(14) Minimum	(15) TOTAL
Place-Led or	Sorting		t value Primary (£)						(including pupil led)							(including pupil led)			Total budget adjustments	Funding Guarantee	BUDGET SHARE
Pupil-Led Funding	column for Authorities own use	(1) School name	(2) DCSF number		£	£	£	£	£	£	£	£	£	£	£	£	£	£	£	£	£
		Telferscot Primary School	2591			13,095	13,629	0	26,724	21,521	0	0	17,271	0	5,655	44,447			0	0	1,007,284
		The Reay Primary School Vauxhall Primary School	5206 2617			15,129 28,334	17.094	0	15,129 45,428	21,521 21,521	0 15.034	0	15,352 47.591	11,658	379 10.802	48,910 94,948		igwdapsilon	0	0	1,059,924
		Walnut Tree Walk Primary School	2626			36,327	17,094	0	53,652	21,521	15,034	0	31,472	0	10,741	63,734			0	0	1,253,920
		Woodmansterne Primary School	2657			25,048	30,723	0	55,771	10,760	0	0	28,017	0	9,890	48,667			0	0	2,100,193
		Wyvil Primary School	2664			28,447	25,064	0	53,510	21,521	0	0	72,154	0	58,975	152,650		<u> </u>	0	0	2,706,523
		Primary Total (excluding middle of Primary Middle Deemed	deemed)	0	0 0	1,262,794	725,070	0	1,987,864	1,032,994	203,522	126,417	2,338,493	229,414	972,379	4,903,219	0	0	0	23,644	94,916,125
									0							0		\Box	0		C
		Middle Deemed Primary Total				0	O	0	0	0	0	0	0	0	0	0	0	0	0	0	0
		Primary Total				1,262,794	725,070	0	1,987,864	1,032,994	203,522	126,417	2,338,493	229,414	972,379	4,903,219	0	0	0	23,644	94,916,125
		runuing for SEN primary pupils or receipt of individually assigned to	VIUI DEIN III						l .												
		Secondary																			
		Archbishop Tenison's School	5403			50,473	0	0	50,473	32,281	75,000	0	28,869		81,203	217,352			0	0	3,068,578
		Bishop Thomas Grant Catholic Seco	5401		0	107,198	0	0 0	107,198	10,760	75,000 0	0	56,924		77,307	144,992			0	0	5,063,481
		Bishop Thomas Grant Catholic Seco Charles Edward Brooke School	5401 4509		0	107,198 90,403	0 0	0 0 0	107,198 90,403	10,760 10,760	75,000 0 0	0 0 105,347 63.208	56,924 121,167		77,307 102,226	144,992 339,500			0 0 0	0 0	5,063,481 4,990,623
		Bishop Thomas Grant Catholic Seco Charles Edward Brooke School Dunraven School La Retraite Roman Catholic Girls' Sc	5401 4509 5402 5400		C C C C C C C C C C C C C C C C C C C	107,198 90,403 111,075 79,853	000000000000000000000000000000000000000	0 0 0 0	107,198 90,403 111,075 79,853	10,760 10,760 10,760 10,760	75,000 0 0 0	0 0 105,347 63,208	56,924 121,167 115,881 54,891		77,307 102,226 137,694 94,756	144,992 339,500 327,543 160,407			0 0 0 0	0 0 0	5,063,481 4,990,623 6,904,365 4,813,410
		Bishop Thomas Grant Catholic Seco Charles Edward Brooke School Dunraven School La Retraite Roman Catholic Girls' Sc Lilian Baylis Technology School	5401 4509 5402 5400 4321		C C C C C C	107,198 90,403 111,075 79,853 73,178	0 0 0 0 0 142,296	0 0 0 0 0	107,198 90,403 111,075 79,853 215,474	10,760 10,760 10,760 10,760 21,521	0 0 0		56,924 121,167 115,881 54,891 171,585		77,307 102,226 137,694 94,756 60,427	144,992 339,500 327,543 160,407 253,533			0 0 0 0 0	0 0 0 0 0 0 0 0 0	5,063,481 4,990,623 6,904,365 4,813,410 4,024,146
		Bishop Thomas Grant Catholic Seco Charles Edward Brooke School Durraven School La Retraite Roman Catholic Girls' Sc Lilian Baylis Technology School London Nautical School	5401 4509 5402 5400 4321 5405			107,198 90,403 111,075 79,853 73,178 86,337	C	0 0 0 0 0 0	107,198 90,403 111,075 79,853 215,474 86,337	10,760 10,760 10,760 10,760 21,521 21,521	75,000 0 0 0 0 0 1,738		56,924 121,167 115,881 54,891 171,585 47,166		77,307 102,226 137,694 94,756 60,427 71,750	144,992 339,500 327,543 160,407 253,533 142,175			0 0 0 0 0 0	0 0 0 0 0 0 0 0 0 0 0 0 0 0 0 0 0 0 0 0	5,063,481 4,990,623 6,904,365 4,813,410 4,024,146 3,692,090
		Bishop Thomas Grant Catholic Seco Charles Edward Brooke School Dunraven School La Retraite Roman Catholic Girls' Sc Lilian Baylis Technology School London Nautical School Norwood School St Martin in the Fields High School for	5401 4509 5402 5400 4321 5405 4223 5404		C C C C C C C C C C C C C C C C C C C	107,198 90,403 111,075 79,853 73,178 86,337 91,623 85,892	60,060	0 0 0 0 0 0 0	107,198 90,403 111,075 79,853 215,474 86,337 151,683 85,892	10,760 10,760 10,760 10,760 21,521 21,521 10,760	0 0 0		56,924 121,167 115,881 54,891 171,585 47,166 94,331 78,474		77,307 102,226 137,694 94,756 60,427 71,750 84,593 73,366	144,992 339,500 327,543 160,407 253,533 142,175 189,685 162,600			0 0 0 0 0 0	0 0 0 0 0 0 0 0 0 0 0 0 0 0 0 0 0 0 0 0	5,063,481 4,990,623 6,904,365 4,813,410 4,024,146 3,692,090 4,417,745 5,002,216
		Bishop Thomas Grant Catholic Seco Charles Edward Brooko School Durraven School La Retraite Roman Catholic Girls' Sc Lillian Baylis Technology School London Nautical School Norwood School St Martin in the Fields High School fo Stockwell Park School	5401 4509 5402 5400 4321 5405 4223 5404 4322			107,198 90,403 111,075 79,853 73,178 86,337 91,623 85,892 137,096	60,060 0 15,569	0 0 0 0 0 0 0	107,198 90,403 111,075 79,853 215,474 86,337 151,683 85,892	10,760 10,760 10,760 10,760 21,521 21,521 10,760 10,760	0 0 0 0 0 0 1,738 0		56,924 121,167 115,881 54,891 171,585 47,166 94,331 78,474 260,224		77,307 102,226 137,694 94,756 60,427 71,750 84,593	144,992 339,500 327,543 160,407 253,533 142,175 189,685 162,600 306,569			0 0 0 0 0 0	0 0 0 0 0 0 0	5,063,481 4,990,623 6,904,365 4,813,410 4,024,146 3,692,090 4,417,745 5,002,216 6,012,464
		Bishop Thomas Grant Catholic Seco Charles Edward Brooke School Durraven School La Retraite Roman Catholic Girls' Sc Lillian Baylis Technology School London Nautical School Norwood School St Martin in the Fields High School fo Stockwell Park School The Elmgreen School	5401 4509 5402 5400 4321 5405 4223 5404 4322 4731			107,198 90,403 111,075 79,853 73,178 86,337 91,623 85,892 137,096 22,611	60,060 0 15,569 17,556	0 0 0 0 0 0 0 0 0 0	107,198 90,403 111,075 79,853 215,474 86,337 151,683 85,892 152,666 40,167	10,760 10,760 10,760 10,760 21,521 21,521 10,760 10,760 10,760 32,281	0 0 0 0 1,738 0 0 52,146	63,208 0 0 0 0 0 0	56,924 121,167 115,881 54,891 171,585 47,166 94,331 78,474 260,224 80,507		77,307 102,226 137,694 94,756 60,427 71,750 84,593 73,366 35,585	144,992 339,500 327,543 160,407 253,533 142,175 189,685 162,600 306,569 164,934			0 0 0 0 0 0 0 0	0 0 0 0 0 0 0 0 0	5,063,481 4,990,623 6,904,365 4,813,410 4,024,146 3,692,090 4,417,745 5,002,216 6,012,464 3,044,164
		Bishop Thomas Grant Catholic Seco Charles Edward Brooks School Durraven School La Retraite Roman Catholic Girls' Sc Lilian Baylis Technology School London Nautical School Norwood School St Martin in the Fields High School fo Stockwell Park School The Elmgreen School Secondary Total (excluding midd	5401 4509 5402 5400 4321 5405 4223 5404 4322 4731			107,198 90,403 111,075 79,853 73,178 86,337 91,623 85,892 137,096	60,060 0 15,569	0 0 0 0 0 0 0 0 0 0 0 0 0 0 0 0 0 0 0 0	107,198 90,403 111,075 79,853 215,474 86,337 151,683 85,892	10,760 10,760 10,760 10,760 21,521 21,521 10,760 10,760	0 0 0 0 0 0 1,738 0		56,924 121,167 115,881 54,891 171,585 47,166 94,331 78,474 260,224 80,507	o	77,307 102,226 137,694 94,756 60,427 71,750 84,593 73,366	144,992 339,500 327,543 160,407 253,533 142,175 189,685 162,600 306,569	0		0 0 0 0 0 0 0 0 0 0 0 0	0 0 0 0 0 0 0 0 0 0 0 0 0 0 0 0 0 0 0 0	5,063,481 4,990,623 6,904,365 4,813,410 4,024,146 3,692,090 4,417,745 5,002,216 6,012,464
		Bishop Thomas Grant Catholic Seco Charles Edward Brooke School Durraven School La Retraite Roman Catholic Girls' Sc Lillian Baylis Technology School London Nautical School Norwood School St Martin in the Fields High School fo Stockwell Park School The Elmgreen School	5401 4509 5402 5400 4321 5405 4223 5404 4322 4731			107,198 90,403 111,075 79,853 73,178 86,337 91,623 85,892 137,096 22,611	60,060 0 15,569 17,556	0 0 0 0 0 0 0 0 0 0 0 0 0 0 0 0 0 0 0 0	107,198 90,403 111,075 79,853 215,474 86,337 151,683 85,892 152,666 40,167	10,760 10,760 10,760 10,760 21,521 21,521 10,760 10,760 10,760 32,281	0 0 0 0 1,738 0 0 52,146	63,208 0 0 0 0 0 0	56,924 121,167 115,881 54,891 171,585 47,166 94,331 78,474 260,224 80,507	o	77,307 102,226 137,694 94,756 60,427 71,750 84,593 73,366 35,585	144,992 339,500 327,543 160,407 253,533 142,175 189,685 162,600 306,569 164,934	0		0 0 0 0 0 0 0 0 0 0 0 0 0 0 0 0 0 0 0	0 0 0 0 0 0 0 0 0 0	5,063,481 4,990,623 6,904,365 4,813,410 4,024,146 3,692,090 4,417,745 5,002,216 6,012,464 3,044,164
		Bishop Thomas Grant Catholic Seco Charles Edward Brooks School Durraven School La Retraite Roman Catholic Girls' Sc Lilian Baylis Technology School London Nautical School Norwood School St Martin in the Fields High School fo Stockwell Park School The Elmgreen School Secondary Total (excluding midd	5401 4509 5402 5400 4321 5406 4223 4223 4731 le deemed)			107,198 90,403 111,075 79,853 73,178 86,337 91,623 85,892 137,096 22,611	60,060 0 15,569 17,556	0 0 0 0 0 0 0 0 0 0 0 0 0 0 0 0 0 0 0	107,198 90,403 111,075 79,853 215,474 86,337 151,683 85,892 152,666 40,167	10,760 10,760 10,760 10,760 21,521 21,521 10,760 10,760 10,760 32,281	0 0 0 0 1,738 0 0 52,146	63,208 0 0 0 0 0 0	56,924 121,167 115,881 54,891 171,585 47,166 94,331 78,474 260,224 80,507	0	77,307 102,226 137,694 94,756 60,427 71,750 84,593 73,366 35,585	144,992 339,500 327,543 160,407 253,533 142,175 189,685 162,600 306,569 164,934	0	0	0 0 0 0 0 0 0 0 0 0 0 0 0 0 0 0 0 0 0	0 0 0 0 0 0 0 0 0 0 0 0 0 0 0 0 0 0 0 0	5,063,481 4,990,623 6,904,365 4,813,410 4,024,146 3,692,090 4,417,745 5,002,216 6,012,464 3,044,164
		Bishop Thomas Grant Catholic Seco Charles Edward Brooks School Durraven School La Retraite Roman Catholic Girls' Sc Lilian Baylis Technology School London Nautical School Norwood School St Martin in the Fields High School fo Stockwell Park School The Elmgreen School Secondary Total (excluding mide Secondary Total (excluding mide Secondary Middle Deemed Middle Deemed Secondary Total	5401 4509 5402 5400 4321 5406 4223 4223 4731 le deemed)			107,198 90,403 111,075 79,853 73,178 86,337 91,623 85,892 137,096 22,611	60,060 0 15,569 17,556	000000000000000000000000000000000000000	107,198 90,403 111,075 79,853 215,474 86,337 151,683 85,892 152,666 40,167	10,760 10,760 10,760 10,760 21,521 21,521 10,760 10,760 10,760 32,281	0 0 0 0 1,738 0 0 52,146	63,208 0 0 0 0 0 0	56,924 121,167 115,881 54,891 171,585 47,166 94,331 78,474 260,224 80,507	0	77,307 102,226 137,694 94,756 60,427 71,750 84,593 73,366 35,585	144,992 339,500 327,543 160,407 253,533 142,175 189,685 162,600 306,569 164,934	0		0 0 0 0 0 0 0 0 0 0 0 0 0 0 0 0 0 0 0 0	0 0 0 0 0 0 0 0 0 0 0 0 0 0 0 0 0 0 0 0	5,063,481 4,990,623 6,904,365 4,813,410 4,024,146 3,692,090 4,417,745 5,002,216 6,012,464 3,044,164
		Bishop Thomas Grant Catholic Seco Charles Edward Brooko School Durraven School La Retraite Roman Catholic Girls' Sc Lillian Baylis Technology School London Nautical School Norwood School St Martin in the Fields High School fo Stockwell Park School The Elimpeen School Secondary Total (excluding midd Secondary Middle Deemed	5401 5402 5402 5402 5402 5404 4223 5404 4322 4731 1e deemed)			107,198 90,403 111,075 79,853 73,178 86,337 91,623 85,892 137,096 22,611	0,060 60,060 15,569 17,556 235,481	000000000000000000000000000000000000000	107,198 90,403 111,075 79,853 215,474 88,337 151,683 88,592 152,666 40,167	10,760 10,760 10,760 10,760 21,521 21,521 10,760 10,760 32,281 182,926	0 0 0 0 0 1,738 0 0 0 52,146	63,208 0 0 0 0 0 0 0 0 0 0 168,555	56,924 121,167 115,881 54,891 171,585 47,166 94,331 78,474 260,224 80,507	0	77,307 102,226 137,694 94,756 60,427 71,750 84,593 73,366 35,585 0	144,992 339,500 327,543 160,407 253,533 142,175 189,685 162,600 306,569 164,934 0	0	0	000000000000000000000000000000000000000	0 0 0 0 0 0 0 0 0 0 0 0 0 0 0 0 0 0 0 0	5,063,48* 4,990,622* 4,990,622* 4,813,4114 4,024,144 3,692,090 4,417,4417,745 5,002,21(6,012,464 5,1033,283

Add School

TABLE 3b: FUNDING PERIOD 2 (2009-10)

Children,	Schools an	d Families	Financial	Data (Collection

Table 3b - School level information

to not delet

													_ 0 _	9 도
Year	2009-10	LEA Name	Lambeth			LEA No.	208	Email Addr	ess	Tbrandle@l	ambeth.gov.	uk	8 €	용 =
Contact	T Brandle	TEL.	020 7926 972	21		Version No.	1	Completion	Date	26 March 20	008		1	
	Table 3b		Place-led fund	ding										
0 :	Special schools		Band 1	Band 2	Band 3	Outreach							(16) Total	(3) Total Place-led
Sorting column for		Unit value (£)	18132.87677	13095.9666	10073.8204	5036.910213							places	funding
Authorities own use	(1) School name	(2) DCSF number	Places	Places	Places	Places	Places	Places	Places	Places	Places	Places		£
								•		•				
	Elm Court School	7115	0	59	32	10							100	1,133,80
	Lansdowne School	7001	0	56	69	10							135	1,479,59
	The Livity School	7194	70	0	0	10							80	1,319,67
	The Michael Tippett School	7195	70	0	0	10							80	1,319,67
	Turney Primary and Secondary Special Sc	5950	0	70	85	10							165	1,822,60
			·											
	Special Total		140	185	186	50	O	0	0	0	0	0	560	7,075,34

Add School

TABLE 3b: FUNDING PERIOD 2 (2009-10)

Children, Schools and Families Financial Data Collect

Year	2009-10	LEA Name
Contact	T Brandle	TEL.

	Table 3b		Pupil-led Funding										
0	Special schools		Nursery	KS1	KS2	KS3	KS4	Sixth Form	Teachers Pay Grant 50% Allocated on Pupil Numbers	Personalised Learning	Practical Learning Options	(4) Total Pupil-led	
Sorting column for		Unit value (£)										funding	
Authorities own use	(1) School name	(2) DCSF number	£	£	£	£	£	£	£	£	£	£	
	Elm Court School	7115	0	0	0	68,307	61,757	0	22,032	11,161	3,372	166,629	
	Lansdowne School	7001	0	0	0	93,551	80,117	0	29,418	15,286	4,374	222,747	
	The Livity School	7194	7,482	22,308	47,195	0	0	0	13,041	4,269	0	94,296	
	The Michael Tippett School	7195	0	0	0	37,123	28,375	49,981	19,561	6,066	1,549	142,656	
	Turney Primary and Secondary Special So	5950	0	35,431	57,555	49,003	26,706	21,146	32,158	13,323	1,458	236,780	
	Special Total		7,482	57,740	104,751	247,983	196,955	71,127	116,211	50,105	10,754	863,107	

	NO ERRORS/WARNINGS		Add Sch	nool											
	Bb: FUNDING PERIOD 2 (20 Schools and Families Financial I	-		Do not delete this column		Do not delete this column				Do not delete this column					Do not delete this column
Year	2009-10	LEA Name		8 €		8 €				8 €					8 €
Contact	T Brandle	TEL.													
	Table 3b		AEN -Learni associated v		AEN -Social	Need	Site-specific	factors (in	ncluding pupil	-led)	School-spe	cific factors	s (including	pupil led)	
	Special schools		EAL incl in (10)	(6) Total AEN - Learning needs associated	AEN based on EAL, Mobility and FSM (pupil- led)	(10) Total AEN -Social Need	Premises Floor Area	NNDR	Capital Management Support	(11) Total Site-specific factors (including	Lump Sum	Split Site	Free School Meals Taken	Teachers Pay Grant 50% Allocated on Actual	(12) Total School- specific factors (including
Sorting column for		Unit value (£)		with EAL						pupil-led)					pupil led)
Authorities own use	(1) School name	(2) DCSF number	£	£	£	£	£	£	£	£	£	£	£	£	£
					•		•								
	Elm Court School	7115		0	24,943	24,943	137,094	0	0	137,094	65,730	0	20,737	45,867	132,333
	Lansdowne School	7001		0	35,489	35,489		0	0	59,804		0	19,110		77,18
	The Livity School	7194		0	32,940	32,940	84,389	0	0	84,389	65,730	0	16,503	9,348	91,58
	The Michael Tippett School Turney Primary and Secondary Special Sc	7195 5950		0	25,211 50,155	25,211 50,155	89,044 77,915	0	0	89,044 77,915	65,730 32,865	0	10,978 27,979	35,350	76,708 96,194
	, , , , , , , , , , , , , , , , , , , ,						,			,,,,,,	- ,,,,,,,,,,,,,,,,,,,,,,,,,,,,,,,,,,,,,		,,,,,	, , , , ,	,
	Special Total		0	0	168,738	168,738	448,246	0	0	448,246	262,920	0	95,308	115,771	473,99

NO ERRORS/WARNINGS Add School Do not delete this column Do not delete this column TABLE 3b: FUNDING PERIOD 2 (2009-10) Children, Schools and Families Financial Data Collect Year LEA Name 2009-10 TEL. Contact T Brandle Table 3b Budget adjustments Transitional Special schools (14)provision (15)(13)Minimum **TOTAL** Total budget Funding **BUDGET** Sorting Unit value (£) adjustments Guarantee SHARE column for Authorities (2) DCSF (1) School name £ £ £ £ own use number 1,594,807 Elm Court School 7115 7001 Lansdowne School 1,874,814 7194 The Livity School 1,622,877 The Michael Tippett School 7195 0 1,653,289 Turney Primary and Secondary Special So 5950 2,283,650 Special Total 9,029,438

2009/2010 Section 52 Budget Statement

Table 4

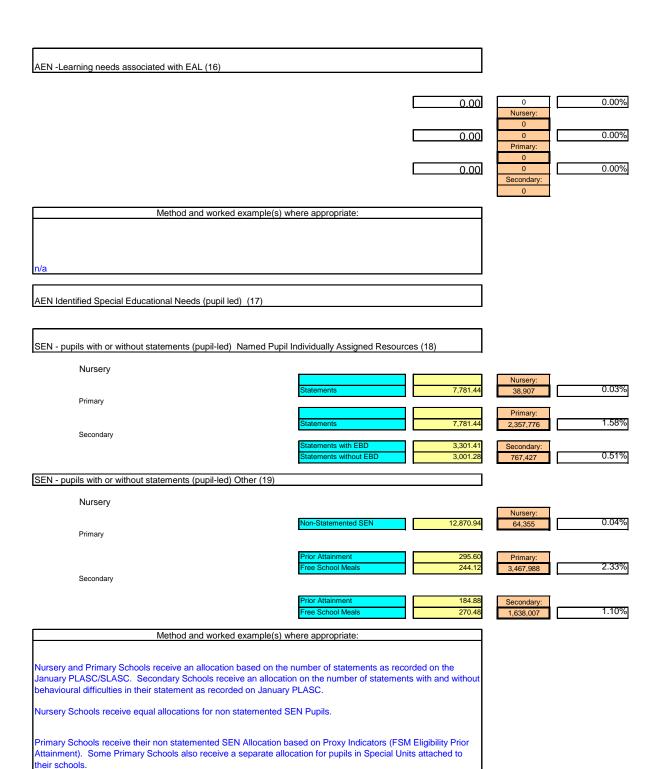
Funding Factors Methodology

BLE 4: I	FUNDING F	PERIOD 2 20	09-10						
ildren, Sci	hools and Fa	milies Financia	al Data Colle	ection				Т	able 4: Funding Factor
ır	20	009-10	LEA Name	Lambeth		LEA No	208	Email Address	Tbrandle@lambeth.go
tact	T Brandle		Tel.	020 7926 9721		Version No.	1	Completion Date	<u>.uk</u> 26/03/2008
	(1) Nurse	ery, Primary		ndary Schoo	ale	•	•		
	(1) Nui se	ary, i riiliary	and Seco	iluary Scrio	JIS .				
PUPIL CO	OUNT ARRAN ority uses actual	IGEMENTS (2) pupil numbers fr	om the DfES	PLASC/SLASC t	to calculate the funding for the fi	inancial year.	7		
					(3) Band, Range or Level	(4) Unit Value £	(5) Total allocated through factor	(6) % of Nursery, Primary & Secondary budgets	
GE-WE	IGHTED FUN	DING (7)			Weighting Ratios (8)				
	Key Stage	School Year		pupils' ages as at ugust 2009)					Pupil numbers (9)
	-	Nursery		I in Nurseries	n/a	4,981.15	Nursery		357
	-	Nursery Reception	2-4 yr old	I in Primaries	1.3 1.14	4,369.65 3,831.85	1,780,760.60	1.19%	1,666 2,631
	1	1 2		5 6	1.14 1.14	3,831.85 3,831.85			2,766 2,633
		3		7	1	3,361.27			2,580
	2	4 5		8 9	1	3,361.27 3,361.27			2,565 2,490
		<u>6</u> 7		10	1 1.29	3,361.27 4,336.04			2,445 1,673
	3	8		12	1.29	4,336.04	Primary:		1,691
	4	9 10		13	1.29 1.45	4,336.04 4,873.85	72,067,878.44 Secondary:	48.32%	1,704 1,486
	4	11		15	1.45	4,873.85	36,421,141.07	24.42%	1,478
ear. Oue to the	e Clapham Pa	ual pupil numbe urk Housing Pro ed Funding (Nu	rs from the I	ofes PLASC/S hools' rolls were s) (10)	ere appropriate: LASC to calculate the funding e protected with additional pu				
			y 4 year olds				Nursery:	0.00%	
							Primary:	0.00%	
		Method	and worked	example(s) wh	ere appropriate:				
/a									
	HOOL Place-I	ed Funding (Nu	reary Classe	e) (11)					
TKE-501	TOOL Flace-L	ea r anding (rec	lisery Classe	5) (11)					
		Nursery	3-4 year olds		345	2,042	Nursery: 704,345 Primary:	0.47%	
		Method	and worked	example(s) wh	ere appropriate:		0	0.00%	
dureanin	place led fundi	ng is based on	the maximum	n canacity of pla	aces at the school where Nur	reen/ schoole			
		r places based			The second secon	11, 11, 11, 10, 10			

ALTERNATIVE FUNDING ROUTES FROM 1/9/03 (i.e. not by AWPU) (12)				
Class-based	0.00	Nursery:	0.00%	
Class-based	0	Primary:	0.00%	
	<u> </u>	Nursery:		
Ghost funding	0	0 Primary:	0.00%	
Ghost funding	0	0	0.00%	
Method and worked example(s) where appropriate:				
/a				
oliference in funding for pupils educated additionally at F.E colleges, work based				
earning providers or other providers of more practical learning options				
Method and worked example(s) where appropriate:				
'a				
UNDING OF SIXTH FORM PUPILS FROM LEA FUNDS (13)				
"Top-up"	0.00	0	0.00%	
		Secondary:		
Method and worked example(s) where appropriate:		0		
/a				
THER PLACE-LED FUNDING TREATED AS PUPIL-LED such as in boarding units and h	ostels (14)			
		Nursery:		
Teachers Pay Grant 50% Allocated on Pupil Numbers	Weighted pupil units	38,737	0.03%	
Teachers Pay Grant 50%	Weighted pupil units			
Allocated on Pupil Numbers Personalised Learning	80.54	Primary: 2,451,916	1.64%	
Teachers Pay Grant 50%	Weighted pupil units			
Allocated on Pupil Numbers Personalised Learning	242.64	Secondary:		
Practical Learning Options	91.13	2,080,862	1.40%	
Method and worked example(s) where appropriate:				
ifty percent of the Teachers Pay Grant is allocated based on weighted January PLASC pu	pil numbers.			
Personalised Learning Grant is allocated based on pupil numbers as at January PLASC.				
ractical Learning Options Grant is allocated based on actual KS4 pupils as at January PL	ASC			
	100.			
SC GRANT ALLOCATION FUNDING SIXTH FORM PUPILS (15)				
SC GRANT ALLOCATION FUNDING SIXTH FORM PUPILS (15)				
	784	4,479,833	3.00%	
		4,479,833 Secondary:	3.00%	
SC GRANT ALLOCATION FUNDING SIXTH FORM PUPILS (15) FTE Pupils (LSC Funded)			3.00%	

the financial year.
Fifty percent of the Teachers Pay Grant from the LSC is allocated based on weighted January PLASC pupil numbers.

Fifty percent of the Teachers Pay Grant from the LSC is allocated as a percentage of actual payments for for 2005/06.



Secondary Schools receive their non statemented SEN Allocation based on Proxy Indicators (FSM Eligibility Prior Attainment). Some Secondary Schools also receive a separate allocation for pupils in Special Units attached to

their schools

SEN - pupils with or without statements (place-led treated as pupil-led) Named Pupil Individually Assigned Resources (20) 0.00% 1.36% 2,028,947 Secondary 0.05% Method and worked example(s) where appropriate:
Primary Schools with Special Units with a designated special education need specialism attract additional funding calculated on places and pupils variables. Secondary Schools with Special Units with a designated special education need specialism attract additional funding calculated on places. SEN - pupils with or without statements (place-led treated as pupil-led) Other (21) Nursery 0.00% Primary 0.00% Secondary 0.00% Method and worked example(s) where appropriate: AEN - Identified Special Educational Needs (not pupil led) (22) 5,036.91 151107 0.10% 0.00% 0.00% Method and worked example(s) where appropriate: Nursery Schools receive places funding for Outreach work AEN - Other Learning Needs (23) 0.00 0.00% 0.00% 0.00 Primar 0.00 0 0.00% AEN - Social Needs (24)

Method and worked example(s) where appropriate:

The Additional Education Needs budget is 5% of the ISB planned budget. The AEN budget is split 60% allocate to Free School Meals, 30% to Fluency in English and 10% to inward mobility. Unit values are obtained by dividing the available budgets by the unit values in all schools.

Site - Specific Factors (including pupil-led) (25)

Nursery

Primary

Secondary

Premises
NNDR
Capital Management Support

emises
IDR
pital Management Support

remises

NDR

apital Management Support

30,

Nursery:

Primary: 1,987,864

Secondary: 1,171,221

Method and worked example(s) where appropriate:

Available budget for floor area is allocated on actual internal floor area. National Non Domestic Rate allocations are based on actuals.

Capital Management support is one-off sum available to eligible schools undertaking capital programmes exceeding £1.5M

School-Specific Factors (including pupil led) (26)

Nursery

Primary

Secondary

Lump Sum 44,12
Small School Protection 1,63
Split Site Pree School Meals Taken
Delegation of Paid Meals
Teachers Pay Grant 50% Acc

 Lump Sum
 10,760.38

 Small School Protection
 1,670.44

 Split Site
 21,069.43

 Free School Meals Taken
 20.00

 Delegation of Paid Meals
 0.52

 Teachers Pay Grant 50%
 Actuals

 Lump Sum
 10,760

 Curriculum Protection
 1,738

 Split Site
 21,069

 Free School Meals Taken
 2.

 Delegation of Paid Meals
 1

 Teachers Pay Grant 50%
 Actu

Nursery: 286,008

4,903,219

Secondary:

Method and worked example(s) where appropriate:

Nursery Schools receive equal lump sums. Primary and Secondary schools receive an allocation on the basis of points for planned size ranges.

Small schools allocations are made to nursery schools where the roll falls below 60 pupils. Primary schools receive an allocation when their roll (excluding Nursery roll) falls below 190 pupils, a ceiling of £40,000 applies.

Secondary Schools receive Curriculum Protection where their roll (excluding Sixth form pupils) falls below 570, a ceiling of £75,000 applies.

Split site allocations are determined on the bases of points by derived by ranges of distance and major roads between sites.

The Free School Meal Take up allocation is determined by mulitpliying the number of of meals taken on PLASC day by 190 by the unit value.

Primary Schools receive an allocation for paid school meals subsidy using the January PLASC.

Fifty percent of the Teachers Pay Grant is allocated as a percentage of actual payments for for 2005/06.

BUDGET ADJUSTMENTS (27)	
DODOLI ADDOCIMENTO (LI)	
TRANSITIONAL PROVISION (28)	
TRANSTITIONAL PROVISION (20)	Nursery:
	O Drimon #
	Primary: 0
	Secondary:
	0
Method and worked example(s) where appropriate:	
n/a	
ABATEMENT OF Secondary (11-16) FUNDING arising from operation of the LEA's formula (29)	
	Secondary:
	0
Method and worked example(s) where appropriate:	'
n/a	
MINIMUM FUNDING GUARANTEE (30)	Nursery:
	0
	Primary:
	23,644
	Secondary:
	0
Method and worked example(s) where appropriate:	
Some schools receive an additional top-up allocation in order to meet the Minimum Funding Guarantee level of	
funding.	
TOTAL FUNDS AVAILABLE TO MAINSTREAM SCHOOLS (31)	
	Nursery: 3,205,402
	Primary:
	94,916,125
	Secondary: 51,033,283
Method and worked example(s) where appropriate:	01,000,200

SPECIAL SCHOOLS (32)

PLACE-LED FUNDING (33)

Band 1	18,132.88
Band 2	13,095.97
Band 3	10,073.82
Band 4	5,036.91

Special 7,075,348

Method and worked example(s) where appropriate:

Places in one or more bands are allocated based on approved designation and are allocated to each school as follows:

Band 1: Pupils with severe cognitive delay, diagnosed with autistic spectrum disorders and other complex disabilities, profound and multiple learning difficulties, medical needs, rare chromosome syndromes and physical sensory needs.

Band 2: Pupils have a severe cognitive delay, are profoundly deaf, educationally blind or have profound sensory impairment

Band 3: Pupils with social and communication needs, including a diagnosis of autism, with a combination of special educational needs such as; hearing impairment, visual impairment and speech and language difficulty. Band 4: Identifies pupils suitable for Outreach Services. Pupils working a key stage below age related expectations who may have; speech and language diffuculty, hearing or visual impairments, social and communication difficulty, specific learning difficulty needs.

PUPIL-LED FUNDING (34)

Nime	4 400 44
Nursery	1,496.44
KS1	1,312.26
KS2	1,151.11
KS3	1,484.93
KS4	1,669.11
Sixth Form	1,922.35
Teachers Pay Grant 50%	Weighted pupil units
Allocated on Pupil numbers	
Personalised Learning KS1 &	80.54
KS2	
Personalised Learning KS3	242.64
Practical Learning Options KS4	91.13

Special 863,107

Method and worked example(s) where appropriate:

The Authority uses actual pupil numbers from the January PLASC return to calculate weigheted key stage funding for the financial year.

Fifty percent of the Teachers Pay Grant is allocated based on weighted January PLASC pupil numbers.

Personalised Learning Grant is allocated based on pupil numbers as at January PLASC.

Practical Learning Options Grant is allocated based on actual KS4 pupils as at January PLASC.

AEN - LEARNING NEEDS ASSOCIATED WITH EAL (35)



Special 0

Method and worked example(s) where appropriate:

n/a

AEN - SOCIAL NEED (36)

Free School Meal Eligibility	439.12
Mobility	468.89
Fluency	263.65

Special 168,738

Method and worked example(s) where appropriate:

The Additional Education Needs budget is 5% of the ISB planned budget. The AEN budget is split 60% allocated to Free School Meals, 30% to Fluency in English and 10% to inward mobility.

Unit values are obtained by dividing the available budgets by the unit values in all schools.

SITE - SPECIFIC FACTORS (Including pupil-led) (37)

Special 448,246

31.28 Actual

> 2.02 2.1

30,000.00

Method and worked example(s) where appropriate:

Available budget for floor area is allocated on actual internal floor area.

National Non Domestic Rate allocations are based on actuals.

Capital Management support is one-off sum available to eligible schools undertaking capital programmes exceeding £1.5M

SCHOOL - SPECIFIC FACTORS (Including pupil-led) (38)

32,865.02 Primary Free School Meals Γaken Teachers Pay Grant 50% Allocated on Actual Actuals

Special 473,999

Method and worked example(s) where appropriate:

Special schools receive an allocation on the basis of points for planned size range.

Split site allocations are determined on the bases of points by derived by ranges of distance and major roads

The Free School Meal Take up allocation is determined by mulitpliying the number of of meals taken on PLASC day by 190 by the unit value.

Fifty percent of the Teachers Pay Grant is allocated as a percentage of actual payments for for 2005/06.

BUDGET ADJUSTMENTS	e.g transitional provision	(39)

Method and worked example(s) where appropriate:

Special

MINIMUM FUNDING GUARANTEE (40)

Method and worked example(s) where appropriate:

Special

TOTAL FUNDS AVAILABLE TO SPECIAL SCHOOLS (41)

Special 9,029,438

TOTAL FUNDS AVAILABLE TO ALL SCHOOLS (42)

All Schools

2010/2011 Section 52 Budget Statement

Table 1

LA Level Information

TABLE 1: FUNDING PERIOD 3(2010-11)

TEL.

Contact D Komolafe

Children, Schools and Families Financial Data Collection Table 1 - Local Authority Informat									
	2010 11	I EA Nome	Lomboth	I EA No	209	Email Address	Dkomolofo@lomboth.gov.ul		
Year	2010-11	LEA Name	Lambeth	LEA No.	208	Email Address	Dkomolale@lambeth.gov.ur		

Version No.

Completion Date

03/04/08

020 7926 9721

	Nursery	Primary	Secondary	Special	Gross	Income	Net
1 SCHOOLS BUDGET	(a)	(b)	(c)	(d)	(e)	(f)	(g)
1.0.1 Individual Schools Budget	0.050.400	00 == 4 4=0			400 004 450		
•	3,358,469	99,774,470	54,307,934	9,483,283	166,924,156		166,924,156
1.0.2 School Standards Grant - Maintained Schools	107,572	3,213,779	1,410,694	210,156	4,942,202	4,942,202	0
1.0.3 School Standards Grant - Pupil Referral Units	0	15,774	39,409	0	55,183	55,183	0
1.0.4 School Standards Grant (Personalisation) - Maintained Schools		943,282	1,242,169	27,771	2,213,222	2,213,222	0
1.0.5 School Standards Grant (Personalisation) - Pupil Referral Units		1,809	3,618	0	5,427	5,427	0
1.0.6 School Development Grant	102,122	4,141,874	5,579,113	118,454	9,941,563	9,941,563	0
1.0.7 Other Standards Fund Allocation - Devolved	97,437	3,097,308	951,760	100,660	4,247,166	4,247,166	0
1.0.8 Threshold and Performance Pay - Devolved	0	0	0	0	0		0
1.0.9 Expenditure for Education of Children under 5s in Private, voluntary/ independent settings	4,000,000				4,000,000	0	4,000,000
1.1.1 Support for schools in financial difficulty	0	0	0	0	0	0	0
1.1.2 School-specific contingencies	15,151	1,083,636	331,759	19,453	1,450,000	0	1,450,000
1.2.1 Provision for pupils with SEN (including assigned resources)				4 040 000	4 040 000	0	4.040.000
, ,	0	0	0	1,213,600	1,213,600	0	1,213,600
1.2.2 Provision for pupils with SEN, provision not included in line 1.2.1	0	0	0	0	0	0	0
1.2.3 Support for inclusion	8,103	452,957	187,484	11,792	660,336	134,863	525,473
1.2.4 Fees for pupils at independent special schools & abroad	0	0	0	3,932,781	3,932,781	0	3,932,781
1.2.5 SEN transport	0	0	0	0	0	0	0
1.2.6 Fees to independent schools for pupils without SEN	0	0	0	0	0	0	0
1.2.7 Inter-authority recoupment	0	0	0	5,141,867	5,141,867	1,510,469	3,631,399
1.2.8 Contribution to combined budgets	7,860	432,469	172,108	10,092	622,529	0	622,529

- 1.3.1 Pupil Referral Units
- 1.3.2 Behaviour Support Services
- 1.3.3 Education out of school
- 1.3.4 14 16 More practical learning options
- 1.3.5 Central expenditure on Education of Children under 5s
- 1.4.1 School Meals nursery, primary and special schools
- 1.4.2 Free School Meals eligibility
- 1.4.3 Milk
- 1.4.4 School Kitchens repair and maintenance
- 1.5.1 Insurance
- 1.5.2 Museum and Library Services
- 1.5.3 School admissions
- 1.5.4 Licences/subscriptions
- 1.5.5 Miscellaneous (not more than 0.1% total net SB)
- 1.5.6 Servicing of schools forums
- 1.5.7 Staff costs supply cover (not sickness)
- 1.5.8 Supply cover long term sickness
- 1.5.9 Termination of Employment Costs
- 1.6.1 School Development Grant Non-Devolved
- 1.6.2 Other Standards Fund Allocation Non-Devolved
- 1.6.3 Other Specific Grants
- 1.6.4 Performance Reward Grant
- 1.7.1 Capital Expenditure from Revenue (CERA) (Schools)
- 1.7.2 Prudential borrowing costs
- 1.8.1 TOTAL SCHOOLS BUDGET

0	1,219,422	4,030,578	0	5,250,000	0	5,250,000
10,249	0	244,119	15,359	269,727	0	269,727
0	0	0	0	0	0	0
		0	0	0	0	0
17,823,244				17,823,244	13,615,509	4,207,734
99,493	4,436,302		113,442	4,649,237	3,492,466	1,156,771
0	0	0	0	0	0	0
4,913	93,363		0	98,276	86,549	11,728
4,195	187,023		4,783	196,001	0	196,001
0	0	0	0	0	0	0
0	0	0	0	0	0	0
2,864	149,405	66,304	4,176	222,750	0	222,750
0	0	0	0	0	0	0
0	0	0	0	0	0	0
0	0	0	0	0	0	0
0	0	0	0	0	0	0
0	0	0	0	0	0	0
0	0	0	0	0	0	0
17,633	983,949	406,473	22,738	1,430,792	1,430,792	0
66,615	3,717,193	1,535,585	85,900	5,405,293	5,405,293	0
12,398	691,821	285,794	15,987	1,006,000	1,006,000	0
0	0	0	0	0		0
0	0	0	0	0	0	0
0	0	0	0	0	0	0
25,738,319	124,635,836	70,794,900	20,532,297	241,701,352	48,086,704	193,614,648
	. —.					

9 Capital Expenditure (excl.CERA)

107,421 1,569,735 560,797 185,873 2,423,827 2,423,827 0

MEMORANDUM ITEMS

10 Expenditure covered by LSC Grant - Include below the part of the expenditure recorded in individual lines in the Schools budget that is supported by the Learning and Skills Council.

10a.1 SIXTH FORM - Allocation from LSC for 16+ funding for secondary schools (included in expenditure 1.0.1 column (c))	

10a.2 SIXTH FORM - Allocation from LSC for 16+ funding for special schools (included in expenditure 1.0.1 column (d))

10b.1 Sixth form element included at 1.2.1 above for pupils with SEN (including assigned resources)

10b.2 Sixth form element included at 1.2.2 above for pupils with SEN, provision not included in line 1.2.1

10b.3 Sixth form element included at 1.2.4 above for pupils at independent special schools and abroad

10b.4 Sixth form element included at 1.2.6 above for pupils at independent schools (without SEN)

10c.1 LSC Threshold and Performance Pay Costs (included in expenditure at 1.0.1 columns c and d)

10c.2 LSC Threshold and Performance Pay Costs (Devolved) (included in expenditure at 1.0.8 columns c and d)

4,479,833		4,479,833	4,479,833	0
	0	0	0	0
0	641,331	641,331	641,331	0
0	0	0	0	0
0	0	0	0	0
0	0	0	0	0
185,804	0	185,804	185,804	0
0	0	0	0	0

TABLE 1 NOTES

Note that the information you provide in this section will be taken into account when returned to DCSF.

LSC Schools £4,665,636 LSC CRI £641,331 Total LSC £5,306,967

DSG Schools £162,258,520
DSG CRI £25,208,641
DSG Total £187,467,161

Total Schools Block

Table 1 £192,774,129

2010/2011 Section 52 Budget Statement

Table 2

School level information summary

TABLE 2: FUNDING PERIOD 3 (2010-11)

TABLE	2: FUNDI	ING PERIOD 3 (2010-11)																	
Children,	Schools a	nd Families Financial Data Collection								Table 2 -	- School level	l information							
	1		li = 4					1	1										
Year		2010-11	LEA Name	Lambeth			LEA No.	208	Email Addres	is	Tbrandle@lan	nbeth.gov.uk							
Contact	T Brandle		TEL.	020 7926 972	1		Version No.	1	Completion I	Date	26 March 200	8							
								-			•		<u> </u>						
								1	1		1				ı	ı			
	Sort	Nursery / Primary / Secondary schools Sort	Sort	(3) Total age- weighted funding	(4) Total Additional Pupil Led Funding	(5) Total LSC Funding	(6) Total AEN- Learning needs associated with EAL	(7) Total AEN - Identified Special Educational Needs (pupil- led)	(8) Total Identified Special Educational Needs (non pupil-led)	(9) Total AEN - Other learning needs	(10) Total AEN - Social Need	(11) Total Site- specific factors (Including pupil- led)	(12) Total School- specific factors (including pupil-led)	(13) Total budget adjustments	(14) Minimum funding guarantee	(15) TC	DTAL BUDGET S	HARE	(18) MFG VARIATION APPLIED?
	Sorting column for Authorities own use	(1) School name	(2) DCSF Number	£	£	£	£	£	£	£	£	£	£	£	£	£	(16) January 2010 Pupil Count (FTE registered pupils)	(17) £ per pupil	IF A VARIATION HAS BEEN APPLIED FOR ANY OF YOUR SCHOOLS CAN YOU PLEASE PROVIDE MORE INFORMATION IN THE NOTES AREA TO THIS TABLE
Place-Led o Pupil-Led Funding	r																		
Pupil-Led	1	Effra Nursery School and Early Years Centre	1043	481178.9493	180971.2627		0	12,979	31,733	(17,940	12,629	58,992	0	0	796,422	92	8,657	No Variation Applied
Pupil-Led		Ethelred Nursery School	1049	290276.4314	123577.9932		0	12,979	31,733	(17,011	11,900	63,825	0	0	551,302	56		
Pupil-Led		Holmewood Nursery School	1058	473333.6403	202184.0578		0	20,760		C	24,494		66,349	0	0	831,664	91	-, -, -,	No Variation Applied
Pupil-Led		Maytree Nursery School	1055	313812.3582	134753.2536		0	44,105	31,733	C	19,871	8,710	59,030	0	0	612,014	60		No Variation Applied
Pupil-Led		Triangle Nursery School	1027	311197.2552	134699.0762			12,979	31,733		15,622	6,996	53,841	0	0	567,067	60	9,531	No Variation Applied
		(31) Total/average Nursery Schools Primary Schools	,	1,869,799	776,186			103,802	158,663		94,939		302,036			3,358,469			<u>'</u>
		Allen Edwards Primary School Archbishop Sumner Church of England Primary School	2808	1,606,695	53,079		0	135,111	0	(167,914		96,373	0	0	2,108,095	420		No Variation Applied
		Ashmole Primary School	3307 2022	892,852 864.370	29,578 28.358			106,629	9 0		68,293	11,078 26,471	58,319 63.524	0	0	1,166,749 1,142,242	233		No Variation Applied No Variation Applied
		Bonneville Primary School	2897	1,612,377	53,490			134,984			113,827	52,644	81,846	0	0	2,049,168	3 424		No Variation Applied
		Christ Church (Brixton) Church of England Primary School	3324	682,785	23,696		C	100,430	0	C	69,584		67,423	0	0	952,972	181		
		Christ Church (Streatham) Church of England Primary School	3329	785,630	27,801		C	41,655	0	C	45,672	9,871	61,787	0	0	972,416	210	4,631	No Variation Applied
		Clapham Manor Primary School	2115	1,666,412	56,932		C	116,277	0	C	112,244		152,247	0	0	2,168,053	440		No Variation Applied
		Corpus Christi Catholic Primary School	5202	1,406,088	46,919		0	32,255	0	C	44,829	18,125	115,308	0	0	1,663,524	368		No Variation Applied
		Crown Lane Primary School Durand Primary School	2783 5207	1,587,778 3,236,966	53,808 107,386		0	169,399	0		156,701	34,307 49,622	104,607 241,042	0	0	2,106,600 4,006,599	418		No Variation Applied No Variation Applied
		Elm Wood School	2794	838,288	27,262			88,506			65,135		52,406	0	0	1,099,603	218		No Variation Applied
		Fenstanton Primary School	2785	2,079,273	68,666			284,793	3 0		244,589	49,872	115,853	0	0	2,843,046	544		No Variation Applied
		Glenbrook Primary School	2836	1,527,779	49,651		0	171,080	0		154,404	59,752	105,725	0	0	2,068,391	401		No Variation Applied
		Granton Primary School	2265	1,602,954	54,304		C	122,579	0	(129,580	34,663	84,527	0	0	2,028,608	423		No Variation Applied
		Heathbrook Primary School	2292	1,498,839	50,265		C	82,449	0		97,477	52,764	95,901	0	0	1,877,695	393		No Variation Applied
	<u> </u>	Henry Cavendish Primary School	2295	1,616,789	52,896		- 0	113,567	. 0		67,212	51,149	73,613	0	0	1,975,226	420		No Variation Applied
	-	Henry Fawcett Primary School Herbert Morrison Primary School	2901 2868	1,400,794 752.031	46,921 24,960		0	148,404	1 0		138,673	51,798 23,452	80,716 101.555	0	0	1,867,304 1,018,127	366		No Variation Applied No Variation Applied
	-	Hill Mead Primary School	2898	1,762,551	56.308		-	130,946			189.692	23,452	121,391	0	0	2,317,571	456		No Variation Applied No Variation Applied
		Hitherfield Primary School	2900	1,632,565	53,059		0	184,953	3 0		149,525	44,885	86,336	0	0	2,151,323	430	-,	No Variation Applied
		Holy Trinity Church of England Primary School	3621	1,571,261	55,602		0	112,353	3 0		90,055	28,135	64,648	0	0	1,922,054	420		No Variation Applied
		Immanuel and St Andrew Church of England Primary School	5205	887,452	29,150		0	102,046	6 0	(56,592		60,070	0	0	1,146,823	232		No Variation Applied
		Jessop Primary School	2331	892,146	28,026		C	66,015	0	(61,600	42,534	50,876	0	0	1,141,196	228	5,005	
		Johanna Primary School	2332	740,102	23,573		0	63,927	0	0	70,616	29,220	99,991	0	0	1,027,430	190		No Variation Applied
		Julian's School Julian's School	3000 5209	1,479,004 902,310	52,895 32,124		0	752,259	0	,	139,035	78,554 16,881	96,889 48,912	0	0	2,598,636 1,086,096	389		No Variation Applied No Variation Applied
		Kings Avenue School	2903	2,181,201	71,258			531,250) 1		212,038	66,632	48,912 142,118	0	0	3,204,497	573		No Variation Applied No Variation Applied
		Kingswood Primary School	2359	1,649,047	53,062		0	148,581	0	,	141,326	48,943	95,058	0	0	2,136,017	426		No Variation Applied
		Lark Hall Primary School (Including Lark Hall Centre for Pupils with Autism)	2371	1,497,745	52,095		0	1,065,328	3 0	(174,720	59,823	126,402	0	0	2,976,113	392	7,602	No Variation Applied
		Loughborough Primary School	2905	1,790,644	57,950		0	154,576	0	(171,909		101,143	0	0	2,334,639	465		No Variation Applied
		Macaulay Church of England Primary School	3375	807,053	26,684			83,368	s		24,522	12,731	45,874	0	. 0	1,000,231	211	4,752	No Variation Applied

TABLE 2: FUNDING PERIOD 3 (2010-11)

Children, Schools and Families Financial Data Collection										
Year		2010-11	LEA Name							
Contact	T Brandle		TEL.							

							-	Memorandum Item	3							
						Grants						Other				
		Nursery / Primary / Secondary schools		(19) SCHOOL STANDARDS GRANT	(20) SCHOOL STANDARDS GRANT (PERSONALISATION)	(22) SCHOOL DEVELOPMENT GRANT - MAIN 2010-11	(23) SCHOOL DEVELOPMENT GRANT - OTHER 2010-11	(24) OTHER STANDARDS FUND ALLOCATION	(25) THRESHOLD AND PERFORMANCE PAY	(26) SUPPORT FOR SCHOOLS IN FINANCIAL DIFFICULTY	(27) NOTIONAL SEN BUDGET	(28) LSC Pupils (January 2010)	(29) SCHOOL OPENING / CLOSING	(30) DATE OPENING CLOSING		
	Sorting column for Authorities own use	(1) School name	(2) DCSF Number	£	£	£	£	£	£	£	£		C OR O	dd mmm y		
lace-Led or upil-Led unding										•			•	•		
upil-Led		Effra Nursery School and Early Years Centre	1043	24,365		20,558	2,493	19,050	0	0	62,652					
upil-Led		Ethelred Nursery School	1049	19,622		14,769	1,854	19,050	0	0	61,723					
upil-Led		Holmewood Nursery School	1058	23,753		18,867	2,911	21,236	0	0	76,987					
upil-Led		Maytree Nursery School	1055	20.052		18,540	2.388	19.050	0	0	95,709					
upil-Led		Triangle Nursery School	1027	19,780		17,434	2,307	19,050	n	n	60,334			1		
						<u> </u>										
		(31) Total/average Nursery Schools		107,572		90,168	11,954	97,437	0	0	357,403		1			
				•		<u>l</u>			-		<u> </u>		4			
		Primary Schools														
		Allen Edwards Primary School	2808	64,238	26,210	40,510	17,815	85,166	0	0	303,025					
		Archbishop Sumner Church of England Primary School	3307	41,409	11,998	25,279	202,984	34,261	0	0	174,923					
		Ashmole Primary School	2022	41.043	9,328	25.947	4,595	34.105	0	0	159.520					
		Bonneville Primary School	2897	63,736	21,832	42,533	64,193	47,209	0	0	248,811					
		Christ Church (Brixton) Church of England Primary School	3324	36,320	10,658	23,386	3,722	30,423	0	0	170,014					
		Christ Church (Streatham) Church of England Primary School	3329	38.375	6,556	23,314	4,354	26,761	0	0	87,327					
		Clapham Manor Primary School	2115	66,217	21,470	38,708	79,156	58,153	0	0	228,521					
		Corpus Christi Catholic Primary School	5202	57,689	8,639	34,210	12,940	28.100		0	77.084					
		Crown Lane Primary School	2783	64,014	33,166	41,846	73,246	70,271		0	326,100					
		Durand Primary School	5207	115,383	35,557	66,253	15,331	104,305		0	371,582			1		
	-	Elm Wood School	2794	39,107		24,360	10,309	33,830		0	153,641					
		Fenstanton Primary School	2794	39,107 80,450	11,838 39,872	24,360 58.725	10,309	98,438		0	153,641 529,382					
	-									0				1		
	-	Glenbrook Primary School	2836	60,152	24,650	50,704	79,747	75,023	0	0	325,484					
		Granton Primary School	2265	64,096	17,169	33,533	8,115	54,920	0	0	252,160			 		
	-	Heathbrook Primary School	2292	61,016	16,736	36,907	99,084	42,049	0	0	179,926			 		
		Henry Cavendish Primary School	2295	64,012	11,880	36,318	81,721	37,190	0	0	180,779			 		
		Henry Fawcett Primary School	2901	57,745	29,186	41,939	13,086	74,817	0	0	287,077			1		
		Herbert Morrison Primary School	2868	36,854	9,808	24,761	3,813	34,075	0	0	116,130			-		
		Hill Mead Primary School	2898	68,128	27,208	48,749	25,512	90,913	0	0	320,638			<u> </u>		
		Hitherfield Primary School	2900	64,189	20,644	40,941	99,406	71,782	0	0	334,478		ļ	ļ		
		Holy Trinity Church of England Primary School	3621	64,108	19,685	36,894	7,664	43,437		0	202,408		ļ	 		
		Immanuel and St Andrew Church of England Primary School	5205	41,143	10,055	24,855	42,386	31,599		0	158,637			<u> </u>		
		Jessop Primary School	2331	42,910	13,147	30,872	4,552	25,408		0	127,615					
		Johanna Primary School	2332	37,672	10,664	28,885	10,741	33,483	0	0	134,543					
		Jubilee Primary School	3000	62,360	18,428	37,946	8,230	98,943	0	0	891,294					
		Julian's School	5209	43,535	4,925	25,166	47,207	20,264	0	0	85,868					
		Kings Avenue School	2903	80,860	39,283	45,735	16,289	114,109	0	0	743,288					
		Kingswood Primary School	2359	65,256	23,782	45,291	36,810	55,077	0	0	289,907					
	1	Lark Hall Primary School (Including Lark Hall Centre for Pupils with Autism)	2371	63,081	30,042	50,128	46,990	97,348		0	1,240,048			<u> </u>		
													1	1		
		Loughborough Primary School Macaulay Church of England Primary School	2905 3375	69,003 38,163	28,777 5,183	44,099 22,639	14,958 56.528	99,749 19,050	0	- 0	326,485 107,890					

TABLE 2: FUNDING PERIOD 3 (2010-11)

Children, Se	Children, Schools and Families Financial Data Collection Table 2 - School level information											
Year	2010-11	LEA Name	Lambeth	LEA No.	208	Email Address	Tbrandle@lam	Tbrandle@lambeth.gov.uk				
C	T Propello	TEL	020 7026 0724	Manadam Ma	-	Completion Date	00 14 2000	00 M 0000				

Rosendale Primat St Andrew's Chu St Andrew's Chu St Anne's Cathol St Anne's Cathol St Anne's Cathol St Bedes Cathol St Bedes Cathol St Bedes Cathol St Bedes Cathol St Bedes Cathol St Bedes Cathol St John The Divi St John The Divi St John St Glor St Helen's Cathol St John's Cath	(1) School name		(3) Total age- weighted funding	(4) Total Additional Pupil Led Funding	(5) Total LSC Funding	(6) Total AEN- Learning needs associated with EAL	(7) Total AEN - Identified Special Educational Needs (pupil- Ied)	(8) Total Identified Special Educational Needs (non pupil-led)	(9) Total AEN - Other learning needs	(10) Total AEN - Social Need	(11) Total Site- specific factor (Including pupi led)	S L	(12) Total School- specific factors (including pupil-led)	(13) tal budget justments	(14) Minimum funding guarantee	(15) TOT	AL BUDGET S	SHARE	(18) MFG VARIATION APPLIED?
Reay Primary Sc Robard Attens P Robardad Primary Sc Robardad Primary Sc Robardad Primary Sc Andrew's Catal St Andrew's Catal St Andrew's Catal St Andrew's Catal St Andrew's Catal St Helen's School St Bearles School St Bearles School St Bearles School St Bearles School St Bearles School St John The Division School St John The Division School St John's Angell St Judies Church St Marks Chorles St John's Angell St Judies Church St Marks Chorles St John's Angell St Judies Church St Mary School Schoo		(2) DCSF Number	£	£	£	£	£	£	£	£	£		£	£	£	£	(16) January 2010 Pupil Count (FTE registered pupils)	(17) £ per pupil	IF A VARIATION HAS BEEN APPLIED FOR ANY OF YOUR SCHOOLS CAN YOU PLEASI PROVIDE MORE INFORMATION IN THE NOTE AREA TO THIS TABLE
Richard Alkins P. Rosendale Prima SI Andrew's Catt SI Andrew's Catt SI Andrew's Catt SI Andrew's Catt SI Andrew's Chat SI Andrew's Chat SI Annes Cathol SI Benders Cathol SI Benders Cathol SI Benders Cathol SI Benders SI Annes Cathol SI Benders SI Andrew's Chat SI Leonard's Ch. SI Luke's Church SI Luce's Church SI Leonard's Ch. SI Luke's Church SI Mark's Roman SI Saviour's Chur SI Mary's Roman SI Saviour's Chur SI Mary's Roman SI Saviour's Chur SI Mary's Roman SI Saviour's Chur SI Mary's Roman SI Saviour's Chur SI Mary's Roman SI Saviour's Chur SI Mary's Roman SI Saviour's Chur SI Mary's Roman SI Saviour's Chur SI Mary's Roman SI Saviour's Chur SI Mary's Roman SI Saviour's Chur SI Mary's Roman SI Saviour's Chur SI Mary's Roman SI Mary's Roman SI Saviour's Chur SI Mary's Roman SI Mary's Ro		2459	633,516	22,320		0	45,101	0	0	82,031	27,07	7	99,326	0	0	909,371	169		No Variation Applied
Rosendale Prima SI Andrew's Chu SI Andrew's Chu SI Andrew's Chu SI Anne's Cathol SI Anne's Cathol SI Bades Cathol SI Bades Cathol SI Bades Cathol SI Bades Cathol SI Bades Cathol SI Bades Cathol SI Bades Cathol SI Bades Cathol SI Bades Cathol SI Judes Cathol SI Judes Cathol SI Judes Cathol SI Judes Cathol SI Judes Cathol SI Judes Cathol SI Judes Cathol SI Judes Cathol SI Judes Cathol SI Saviouris Chu SI Saviouri	mary School	5206	875,381	28,960		0	63,459	0	0	49,125	25,57	3	51,242	0	0	1,093,740	229	4,787	No Variation Applied
S Andrew's Catt St Andrew's Chat St Andrew's Chat St Andrew's Chat St Anne's Cathol St Benaders St Benaders St Benaders St Benaders St Benaders St Benaders St Benaders St Benaders St Benaders St Benaders St Benaders St Benaders St Benaders St Benaders St Benaders St Benaders St John's Angell St John's Angell St John's Angell St John's Angell St John's Angell St John's Angell St John's Angell St John's Angell St John's Angell St John's Angell St John's Angell St John's Angell St Mary's Roman St Mary's Roman St Stephen's Cha St Stephen's Cha St Stockwell Prima The Stadyburn's Chat Stockwell Prima The Orchard Sch Vauchall Primary Wahut Tree Wal Woodmanter Wyo'll Primary Sc Middle Deemee (32) Total/aver Secondary Sch Archbishop Tennis Bishop Thomas Charles Edward Lulian Baylis Tode La Retraite Rom Lulian Baylis Tode London Nautical	Atkins Primary School	2504	1,482,286	48,334		0	112,718	C	0	144,444	52,49	3	100,675	0	0	1,940,951	390	4,983	No Variation Applied
St Andrew's Chu St Anne's Cathol St Anne's Cathol St Bade's Cathol St Bade's Cathol St Bear St St St St St St St St St St St St St	ale Primary School	2899	2,442,689	84,243		0	133,166	0	0	100,243	81,33	6	61,595	0	0	2,903,273	648	4,484	No Variation Applied
St Anne's Cathol St Beader Cathol St Benadete Ct St Helder's Cathol St Benadete Ct St Helder's Cathol St Benadete Ct St Helder's Cathol St John's Angel St John's Angel St John's Angel St John's Cathol St Leonard's Ch St Leonard's Ch St Leonard's Ch St Leonard's Ch St Marks Church St Marks Church St Marks Church St Marks Church St Marks Church St Marys Roman St Saviours Chu St Stephen's Ch St Stephen's Ch St Stephen's Ch Stockwell Primary Tradlerscot Primar Tradlerscot Primar Tradlerscot Primar Tradlerscot Primar Woodmartame Wyvil Primary Sc Woodmarten Wyvil Primary Sc Middle Deemed (32) Total/aver Secondary Sch Archbishop Teil Bishop Thomas Charles Edward Dunrawa Stephen La Retraite Rom Lilian Baylis Ted London Nautical	w's Catholic Primary School	5204	1,701,917	57,577		0	74,818		0	83,947	22,23		97,854	0	0	2,038,353	448		No Variation Applied
S Bede's Cathol SI Bernadette C SI Helen's Catho SI Holen's Catho SI John's Angell SI John's Angell SI John's Angell SI John's Angell SI Jude's Church SI Loke's Church SI Loke's Church SI Loke's Church SI Loke's Church SI Loke's Church SI Loke's Church SI Loke's Church SI Loke's Church SI Man's Church SI Man's Church SI Man's Church SI Man's Church SI Man's Church SI Man's Church SI Man's Church SI Man's Church SI Man's Church SI Man's Church SI Man's Church SI Man's Church SI Man's Church Man'	w's Church of England Primary School	3403	774,548	27,370		0	30,975		0	45,824	10,16		45,655	0	0	934,539	207		No Variation Applied
St Bernadette Cs St Helen's Carbo St Jehn's Helen's Carbo St John's Angell St John's Angell St John's Angell St John's Angell St Jude's Church St Leonard's Che St Leonard's Che St Mark's Church St Mark's Church St Mark's Church St Mark's Church St Mark's Church St Mark's Church St Saviour's Chu St Stephen's Church St Saviour's Chu St Stephen's Church St Saviour's Chu St Stephen's Church St Saviour's Chu St Stephen's Church St Saviour's Church St Succession Stream Streatham Wells Succession Stream Streatham Wells Succession Stream Streatham Wells Succession Stream Streatham Wells Succession Stream Streatham Wells Succession Stream Streatham Wells Succession Stream Streatham Woodmanateme Wyvil Primary Sc Middle Deemed (32) Total/aven Secondary Sch Archbishop Tenia S	s Catholic Primary School	5201	1,548,038	52,411		0	116,845	C	0	145,978	18,51		78,806	0	0	1,960,593	408		No Variation Applied
St Helen's Catho St John The Divi St John's Angell St John's Angell St John's Angell St John's Angell St John's Angell St John's Angell St John's Angell St John's Angell St John's Angell St Helen's Church St Marks Church St Marks Church St Marks Church St Marks Church St Marks Church St Marys Roman St Saviour's Chur St Stephen's Chi Stockwell Prima Streatham Wells Sudoburne Prima The Orchard Shr Vauchall Prima The Orchard Shr Vauchall Prima Wanut Tree Wal Woodmanster Wyo'll Primary Sc Middle Deemee (32) Total/aver Secondary Sch Archbishop Tomas Charles Edward Charles Edward Lulian Baylis Tode La Retraite Rom Lulian Baylis Tode London Nautical	s Catholic Infant School	5203	812,206	21,093		0	41,435		0	59,027	10,58	6	98,679	0	0	1,043,026	198		No Variation Applied
St John The Divil St John's Angelic St Judes Charlos St Judes Charlos St Judes Charlos St Lekes Charlos St Lekes Charlos St Lekes Charlos St Lekes Charlos St Lekes Charlos St Mark's Church St Mark's Church St Mark's Church St Mark's Church St Mark's Church St Savour's Chu St Stephen's Ch St Savour's Chu St Stephen's Ch St Savour's Chu St Stephen's Ch St Savour's Chu St Stephen's Ch St Savour's Chu St Stephen's Ch St Subdourne Prima Sunnyhill Primary Sunnyhill Primary Walnut Tree Wal Woodmanateme Wyvil Primary Sc Middle Deemed (32) Total/aven Secondary Sch Archishop Temis Secondary Sch Archishop Tomas Charles Edward Dunrawe Seward Charles Edward Dunrawe Seward Lian Baylis Ted London Nautical	dette Catholic Junior School	5200	822,335	32,918		0	90,686	0	0	40,929	11,93	2	73,897	0	0	1,072,697	233	4,604	No Variation Applied
St. Johns Angell St. Jude's Church St. Leonard's Ch. St. Leonard's Ch. St. Leonard's Ch. St. Leonard's Ch. St. Leonard's Ch. St. Mark's Church St. Mary's Roman St. Saviour's Chu. St. Stephen's Ch. St. St. Stephen's Ch. St. Stephen's Ch. St. St. Stephen's Ch. St. St. Stephen's Ch. St. St. St. St. St. St. St. St. St. St.	's Catholic School	3641	1,124,270	37,423		0	62,926		0	118,282	15,66		84,841	0	0	1,443,406	295		No Variation Applied
S Jude's Church S1 Leonard's Church S1 Leonard's Church S1 Leonard's Church S1 Many's Church S1 Many's Church S1 Many's Church S1 Many's Church S1 Many's Church S1 Many's Church S1 Many's Church S1 Stephen's Church S1 Stephen's Church S1 Stephen's Church S1 Stephen's Church S1 Stephen's Church S1 Stephen's Church S1 Stephen's Church S1 Stephen's Church S1 Stephen's Church S1 Stephen's Church S1 Stephen's Church S1 Stephen's Church S1 Stephen's Church S2 Stephen's Church S2 Stephen's Church S2 Stephen's Church S2 Stephen's Church S2 Stephen's Church S2 Stephen's Church S2 Stephen's Church S3 Stephen's Church S4 Stephen's Church S4 Stephen's Church S4 Stephen's Church S4 Stephen's Church S4 Stephen's Church S4 Stephen's Church S5 Stephen's Church S5 Stephen's Church S5 Stephen's Church S5 Stephen's Church S5 Stephen's Church S5 Stephen's Church S6 Stephen's Church S6 Stephen's Church S6 Stephen's Church S6 Stephen's Church S6 Stephen's Church S6 Stephen's Church S6 Stephen's Church S6 Stephen's Church S6 Stephen's Church S6 Stephen's Church S6 Stephen's Church S6 Stephen's Church S6 Stephen's Church S6 Stephen's Church S6 Stephen's Church S6 Stephen's Church S6 Stephen's Church S6 Stephen's Church S7 Stephen'	The Divine Church of England Primary School	3457	897,369			0	43,236	C	0	74,318	25,08		61,665	0	0	1,131,065	234		No Variation Applied
St Leonard's Che. St Leonard's Cher St Mark's Church St Mark's Church St Mark's Church St Mark's Church St Mark's Church St Saviours Chu St Stephen's Church St Saviours Chu St Stephen's Church St Saviours Prima Streatham Wells Sudoburne Prima Streatham Wells Sudoburne Prima Streatham Wells Sudoburne Prima Streatham Wells Sudoburne Prima Tellerscot Prima The Orchard Sch Vaushall Primany Walnut Tree Will Woodmanateime Wyvil Primary Sc Middle Deemed (32) Total/aver Secondary Sch Archbishop Teinl Secondary Sch Archbishop Tomas Charles Edward Dunrawe Schward Charles Edward Dunrawe Schward Listen Baylis Ted London Nautical London Nautical	s Angell Town Church of England Primary School	3466	873,228	28,412		0	74,950	C	0	93,801	10,70		71,401	0	0	1,152,500	227		No Variation Applied
St Luke's Church St Mark's Church St Mark's Church St Mark's Church St Mark's Church St Stephen's Chu St Stephen's Chu St Stephen's Chu St Stephen's Chu St Stephen's Chu St Stephen's Chu St Stephen's Chu St Stephen's Church Stephen's Church Stephen's Church Stephen's Church Moddle Demen Wyyil Primary Sc Middle Demen (32) Total/aver Secondary Sch Archbishop Tami Shoho Shoho Shoho Shoho Shoho Shoho Shoho Shoh	s Church of England Primary School	3491	775,042			0	46,109	C	0	41,900	13,01		48,008	0	0	951,456	207		No Variation Applied
St Mark's Church St Mary's Roman St Saviour's Chu St Staviour's Chu St Stephen's Chu St Stephen's Chu St Stephen's Chu Stockwell Stephen's Chu Stockwell Stephen's Chu Stockwell Primary Streatham Welts Sundpulpi Primary Telfersoot Primar The Orchard Sch Vauxhall Primary Walnut Tree Wal Woodmanateme Wyoil Primary Sc Middle Deemed (32) Total/aven Secondary Sch Archbishop Temis Behop Thomas G Charles Edward Dunrawe Stephen Lian Baylis Ted London Nautical London Nautical London Nautical	ard's Church of England Primary School	3493	757,396	26,671		0	61,495	C	0	23,204	9,58		33,789	0	0	912,137	202		
St Mary's Romar St Saviour's Chu- St Saviour's Chu- St Stephen's Chi- Stockwell Primar St Saviour's Chu- St Stephen's Chi- Stockwell Primar Walls Sudourne Prima Tallerson Primar The Orchard Sch Vauunahl Primary Wainut Tree Wall Woodmansterne Wyo'll Primary Sc Middle Deemee (32) Total/aver Secondary Sch Archbishop Tomas Bishop Thomas Charles Edward Dunrawa Schward Lian Baylis Todel London Nautical London Nautical	s Church of England Primary School	3499	771,019	27,228		0	72,600	0	0	31,365	9,42		49,731	0	0	961,369	206		No Variation Applied
St Saviour's Chu St Stephen's Chu St Stephen's Chu Stockwell Primar Streatham Wells Suddoured Wells Suddoured Wells Suddoured Wells Suddoured Wells Suddoured Wells Suddoured Wells Suddoured Wells Wantut Tree Wall Woodmanuteme Wyvil Primary Sc Middle Deemed (32) Total/aven Secondary Sch Archtishop Tertis Behop Thomas G Charles Edward Dunraws Schward Lian Baylis Ted London Nautical	s Church of England Primary School	3502	753,866	26,530		0	45,348	0	0	48,026	22,17		45,719	0	0	941,662	201		No Variation Applied
S Stephen's Ch. Stockwell Primar Streatham Wels Sudourne Prima Sunnyhil Primar Tellerscot Prima The Orchard Sch Vauchall Primary Wahrut Tree Wal Woodmanneme Wyvil Primary Sc Middle Deemed (32) Total/aver Secondary Sch Archbishop Tenit Bishop Thomos Charles Edward Dunraws Sch La Retraite Rom Lilian Baylis Tack London Nautical	s Roman Catholic Primary School	5208	1,274,091	42,782		0	38,783	0	0	82,933	19,07		91,661	0	0	1,549,323	335		No Variation Applied
Stockwell Primar Streatharn Welss Sudbourne Prima Sunnyhill Primar Sunnyhill Primar The Forchard Stock Vauchall Primar Woodmarner Wyvil Primary Sc Middle Deernee (32) Total/aver Secondary Sch Archbishop Tomis Bishop Thomis Charles Edward Dunrawe School La Retraite Rom Ulian Baylis Tack London Nautical	ur's Church of England Primary School	3589	785,630	27,801		0	46,830	0	0	33,131	23,45		39,886	0	0	956,734	210	,	No Variation Applied
Streatham Wells Sudboure Wells Sudboure Wells Sunnyhill Primary Tellerscot Primar The Orchard Sch Vauxhall Primary Walnut Tree Well Woodmansterne Wyvil Primary Sc Middle Deemes (32) Total/avent Secondary Sch Archbishop Terils Bishop Thomas G Charles Edward Dunrawe Sono La Retraite Rom. Lilian Baylis Ted London Nautical	en's Church of England Primary School	3596	807,724	26,266		0	69,239	0	0	68,165	12,62		67,511	0	0	1,051,534	210	5,007	
Sudbourne Primi Sunnyhill Priman Tellersoch Prima The Forchard Sch Vasudall Priman The Orchard Sch Vasudall Priman Walnut Tree Wal Woodmaranem Wyvil Primary Sc Middle Deernee (32) Total/aver Secondary Sch Archbishop Tomis Bishop Thomis Charles Edward Dunrawe Sch La Retraite Rom Ulian Baylis Tack London Nautical		2902	1,727,610	56,442		0	125,162	0	0	148,127	56,81		102,368	0	0	2,216,524	450		
Sunnyfill Priman Tellerscot Prima Tellerscot Prima The Orchard Sch Vauxhall Primary Walnut Tree Wal Woodmanuteme Wyvil Primary Sc Middle Deemec (32) Total/aven Secondary Sch Archbishop Terris Behop Thomas Charles Edward Dunraws Schward Lin Baylis Ted London Nautical	m Wells Primary School	2895	895,746	29,538		0	68,481	0	0	50,862	25,07		60,945	0	0	1,130,642	234		No Variation Applied
Tellerscot Prima The Orchard Sch Vaundal Primary Wainut Tree Wal Woodmanner Wyori Primary Sc Middle Deemee (32) Total/aver Secondary Sch Archbishop Tente Bishop Throno La Retraite Rom Ulilian Baylis Tode London Nautical		2575	1,274,585			0	82,113		0	64,513	38,49		60,191	0	0	1,562,942	335		No Variation Applied
The Orchard Sch Vauxhall Primary Wainut Tree Wal Woodmansteme Wyvil Primary Sc Middle Deerner (32) Total/aver Secondary Sch Archbistop Teris Bishop Thomas t Charles Edward Dunrawe Sch La Retraite Rom. Lilian Baylis Ted London Nautical	•	2578	1,559,684			0	168,544		0	149,174	44,24		87,478	0	0	2,059,667	405	-,	No Variation Applied
Vauxhall Primary Wainut Tree Wait Woodmanateme Wyvil Primary Sc Middle Deemed (32) Total/aver Secondary Sch Archishsp Tenia Bishop Thomas Charles Edward Dunrawe Schward Lian Baylis Ted London Nautical		2591	870,299	28,709		0	37,411		0	46,331	27,64		45,953	0	0	1,056,343	228	4,643	No Variation Applied
Walnut Tree Wal Woodmansteme Wyvil Primary Sc Middle Deemer (32) Total/aver Secondary Sch Archbishop Teris Biehop Thomas G Charles Edward Dunrawe Scharle Life Bayls Tecl Life Bayls Tecl Liden Bayls Tecl Liden Bayls Tecl Liden Bayls Tecl Liden Bayls Tecl Liden Bayls Tecl Liden Martical		3642	894,581	29,348		0	74,474		0	45,013	16,18		50,416	 0	0	1,110,020	234		No Variation Applied
Woodmansterne Wyvil Primary Sc Middle Deernes (32) Total/aven Secondary Sch Archbishop Tenis Behop Thomas (Charles Edward o Dunrawa Forman Lilian Baylis Ted London Nautical		2617	805,677	26,320		0	96,956		0	117,326	47,41		93,932	 0	0	1,187,622	209		No Variation Applied
Wyvil Primary Sc Middle Deemed (32) Total/avers Secondary Sch Archbishop Tenis Bishop Thomas Charles Edward Dunrawen Schoo La Retraite Rom. Lilian Baylis Ted London Nautical	ree Walk Primary School	2626	996,826	32,416		0	78,626		0	90,630	56,19		65,240	0	0	1,319,933	260		No Variation Applied
Middle Deemed (32) Total/aver Secondary Sch Archbishop Tenis Bishop Thomas t Charles Edward I Dunrawen Schoo La Retraite Romu Lillian Baylis Tect London Nautical	ansterne Primary School	2657	1,794,668	58,869		0	105,614		0	135,471	57,52		49,421	0	0	2,201,567	468		No Variation Applied
(32) Total/averr Secondary Sch Archbishop Tenis Bishop Thomas 6 Charles Edward I Dunraven Schoo La Retraite Rom Lilian Baylis Tect London Nautical	mary School	2664	1,861,831	62,060		0	502,399		0	188,487	55,50	2	154,157	0	0	2,824,435	482	5,866	No Variation Applied
Secondary Sch Archbishop Tenis Bishop Thomas (Charles Edward I Dunraven Schoo La Retraite Roma Lilian Baylis Tect London Nautical	Deemed Primary Schools																		
Secondary Sch Archbishop Tenis Bishop Thomas (Charles Edward I Dunraven Schoo La Retraite Roma Lilian Baylis Tect London Nautical			(0		0	0	0	0	0		D	0	0		0	0	0	
Archbishop Tenis Bishop Thomas (Charles Edward I Dunraven Schoo La Retraite Roma Lilian Baylis Tech		ļ	76,045,841	2,540,158		0	8,229,148	C	0	5,918,541	2,076,26	0	4,964,523	0	0	99,774,470	19,927	5,007	1
Archbishop Tenis Bishop Thomas (Charles Edward I Dunraven Schoo La Retraite Roma Lilian Baylis Tech	tal/average Primary Schools																		
Bishop Thomas (Charles Edward Dunraven Schoo La Retraite Roma Lilian Baylis Tech			2.337.621	129.848	229,090		151.143			76.453	54.00	,	219.612	0		3.197.773	536	E 000	No Variation Applied
Charles Edward I Dunraven Schoo La Retraite Roma Lilian Baylis Tech London Nautical	ary Schools	E402	4,450,529	247,379	229,090	0	214,219	-	1 0	129,663	114,70		145,745	 0	0	5,302,236	933		No Variation Applied
Dunraven Schoo La Retraite Roma Lilian Baylis Tech London Nautical	iary Schools op Tenison's School	5403 5401	3,606,100	192,429	520.863	1 ^	214,219	-	1 -	220,552	96.73		347.628	 0	0	5,302,236	823	6.312	
La Retraite Roma Lilian Baylis Tech London Nautical	ary Schools op Tenison's School homas Grant Catholic Secondary School	5401	-,,	192,429		. 0	210,590		1	220,552 156 085	96,73		347,628	 0	0	7,160,328	1,196		No Variation Applied
Lilian Baylis Tech London Nautical	ary Schools op Tenison's School homas Grant Catholic Secondary School Edward Brooke School	5401 4509		189,182	903,524	1 ^	269,083 99,286	-		112,306	118,85		161.160	 n O	0	7,160,328 5,008,627	1,196		No Variation Applied
London Nautical	ary Schools op Tenison's School homas Gram Catholic Secondary School Edward Brooke School 6 School	5401 4509 5402	4,676,301		900,024	. 0	288,348		1 0	281,362	220,59		255,039	 0	0	4,191,774	624		No Variation Applied
	ary Schools op Tenison's School Tromas Grant Catholic Secondary School Edward Brooke School o School In School Ite Roman Catholic Girls' School	5401 4509 5402 5400	3,457,726											 0	0		660		No Variation Applied
	ary Schools op Tenison's School homas Grant Catholic Secondary School Edward Brobok School in School tie Roman Catholic Girls' School ight Technology School	5401 4509 5402 5400 4321	3,457,726 2,982,713	163,714	40£ 1£	0		-		72 160	02.20	n	143.803						
St Martin in the E	ary Schools op Tenison's School homas Gram Catholic Secondary School Eckward Brooke School in School lite Roman Catholic Girls' School lytis Technology School	5401 4509 5402 5400 4321 5405	3,457,726 2,982,713 2,714,801	163,714 1 150,698	496,161	0	171,950	0	0	72,160 190,838	92,38	7	143,803	0	0	3,841,953 4,710,572			
Stockwell Park S	ary Schools op Terision's School homas Grant Catholic Secondary School Edward Brooks School n School is Roman Catholic Girls' School yits Technology School suddical School	5401 4509 5402 5400 4321 5405 4223	3,457,726 2,982,713 2,714,801 3,560,218	3 163,714 1 150,698 3 198,928	171,180	0 0	171,950 240,872	0	0	190,838	158,09	7	190,438	0	0	4,710,572	787	5,985	No Variation Applied
The Elmgreen So	ary Schools op Tenison's School homas Gram Catholic Secondary School Edward Brooke School in School in School in Broman Catholic Girls' School yils' Technology School Valutical School I School I School I School I School	5401 4509 5402 5400 4321 5405 4223	3,457,726 2,982,713 2,714,801 3,560,218 3,415,692	3 163,714 1 150,698 3 198,928 2 189,764	,	0 0	171,950 240,872 235,623	0	0 0	190,838 98,329	158,09 91,90	7	190,438 163,353	0	0	4,710,572 5,188,372	787 885	5,985 5,863	No Variation Applied No Variation Applied
Middle Deemed	any Schools op Tension's School homas Gram Catholic Secondary School Edward Brooks School in School in School is Roman Catholic Girls' School yits Technology School Natural School School in the Fields High School for Girls	5401 4509 5402 5400 4321 5405 4223	3,457,726 2,982,713 2,714,801 3,560,218	3 163,714 1 150,698 3 198,928 2 189,764	171,180	0 0 0 0 0 0 0 0 0 0 0 0 0 0 0 0 0 0 0	171,950 240,872	0 0 0 0	0 0	190,838	158,09	7 4 2	190,438	0 0 0	0 0	4,710,572	787	5,985 5,863 6,372	No Variation Applied No Variation Applied No Variation Applied
	any Schools op Tension's School homas Gram Catholic Secondary School Edward Brooks School in School in School is Roman Catholic Girls' School yits Technology School Natural School School in the Fields High School for Girls	5401 4509 5402 5400 4321 5405 4223 5404 4322	3,457,726 2,982,713 2,714,801 3,560,218 3,415,692 4,727,546	3 163,714 1 150,698 3 198,928 2 189,764 5 261,049	171,180	0 0 0 0 0 0 0 0 0 0 0 0 0 0 0 0 0	171,950 240,872 235,623 420,010	0 0 0 0	0 0 0	190,838 98,329 429,820	158,09 91,90 162,26	7 4 2	190,438 163,353 307,322	0 0	0 0	4,710,572 5,188,372 6,308,009	787 885 990	5,985 5,863 6,372	No Variation Applied No Variation Applied
(33) Total/avera	ary Schools op Tenison's School homas Gram Catholic Secondary School Edward Brooke School of School ite Roman Catholic Girls' School ite Roman Catholic Girls' School Nautical School School In the Fleids High School for Girls II Park School	5401 4509 5402 5400 4321 5405 4223 5404 4322	3,457,726 2,982,713 2,714,801 3,560,218 3,415,692 4,727,546	3 163,714 1 150,698 3 198,928 2 189,764 5 261,049	171,180	0 0 0	171,950 240,872 235,623 420,010	0 0 0 0	0 0 0	190,838 98,329 429,820	158,09 91,90 162,26	7 4 2	190,438 163,353 307,322	0 0 0	0 0 0	4,710,572 5,188,372 6,308,009	787 885 990	5,985 5,863 6,372	No Variation Applied No Variation Applied No Variation Applied

TABLE 2: FUNDING PERIOD 3 (2010-11)

Children, Schools and Families Financial Data Collection

Year	2010-11	LEA Name
Contact	T Brandle	TEL.

							N	Memorandum Item:	3					
			(44)	(20)		Grants (22)	(23)	(24)	(25)	(26)		Other		Τ
	Nursery / Primary / Secondary schools		(19) SCHOOL STANDARDS GRANT	SCHOOL STANDARDS GRANT (PERSONALISATION)		SCHOOL EVELOPMENT	SCHOOL DEVELOPMENT GRANT - OTHER 2010-11	OTHÉR STANDARDS FUND ALLOCATION	THRESHOLD AND PERFORMANCE PAY	SUPPORT FOR SCHOOLS IN FINANCIAL DIFFICULTY	(27) NOTIONAL SEN BUDGET	(28) LSC Pupils (January 2010)	(29) SCHOOL OPENING / CLOSING	0
ng nn for orities use	(1) School name	(2) DCSF Number	£	£		£	£	£	£	£	£		C OR O	dd
	Reay Primary School	5206	40.638	6.405	_	25.676	10.425	23.255	0	0	112.584			╆
	Richard Atkins Primary School	2504	58,506	23,276		39,886	7,489	74,465	0	0	257,162			t
	Rosendale Primary School	2899	91,257	18,654		48,751	101,494	31,030	0	0	233,410			T
	St Andrew's Catholic Primary School	5204	67,245	10,701		36,201	69,653	54,355	0	0	158,766			T
	St Andrew's Church of England Primary School	3403	39,886	6,374		25,316	22,372	27,637	0	0	76,798			Т
	St Anne's Catholic Primary School	5201	62,355	17,621		35,887	7,860	88,330	0	0	262,822			
	St Bede's Catholic Infant School	5203	35,787	3,672		20,013	3,953	35,331	0	0	100,462			
	St Bernadette Catholic Junior School	5200	41,556	10,651		27,396	79,579	25,733	0	0	131,615			
	St Helen's Catholic School	3641	48,462	12,865		30,016	5,291	83,361	0	0	181,208			
	St John The Divine Church of England Primary School	3457	41,110	6,420		26,605	16,866	51,380	0	0	117,554			
	St John's Angell Town Church of England Primary School	3466	40,040	12,078		25,138	4,568	59,796	0	0	168,751			
	St Jude's Church of England Primary School	3491	37,950	7,725		22,372	24,402	27,697	0	0	88,009			
	St Leonard's Church of England Primary School	3493	37,808	5,907		23,189	10,048	19,050	0	0	84,699			
	St Luke's Church of England Primary School	3499	38,418	7,866		23,906	10,357	19,050	0	0	103,966			
	St Mark's Church of England Primary School	3502	38,190	7,617		23,471	4,128	35,174	0	0	93,373			
	St Mary's Roman Catholic Primary School	5208	53,554	8,724		32,053	12,303	51,583	0	0	121,716			_
	St Saviour's Church of England Primary School	3589	38,500	7,863		23,224	4,281	19,050	0	0	79,961			
	St Stephen's Church of England Primary School	3596	38,958	14,095	_	22,726	36,629	36,283	0	0	137,404			ـــــ
	Stockwell Primary School	2902	67,722	18,194	_	43,169	65,840	84,343	0	0	273,290			₩
	Streatham Wells Primary School	2895	41,164	8,524	_	25,855	42,784	28,112	0	0	119,343			┺
	Sudbourne Primary School	2575	53,343	10,859	_	33,908	60,173	34,424	0	0	146,625			₩
	Sunnyhill Primary School	2578	62,824	21,071	_	43,325	13,361	69,211	0	0	317,718			₩
	Telferscot Primary School	2591	40,375	6,804	_	24,104	21,597	19,050	0	0	83,741			┰
	The Orchard School Vauxhall Primary School	3642 2617	40,968 38,706	7,156 12,939	_	24,449 26.337	30,595	24,764 51,704	0	0	119,487			+
	Walnut Tree Walk Primary School	2617	44,321	12,939	-	26,337	10,222 10,490	49,505	0	0	214,282 169,257			+
	Woodmansterne Primary School	2657	70,186	22.340	-	43.046	112 008	66,601	0	0	241.085			+
	Wyvil Primary School	2664	73,773	27,522		47,580	75,604	104,469	0	0	690,885			-
	Middle Deemed Primary Schools													
	(32) Total/average Primary Schools		3,213,779	943,282		2,050,027	2,091,847	3,097,308	0	0	14,147,689			
	Secondary Schools				_			ı						_
	Archbishop Tenison's School	5403	95,915	47,116	<u> </u>	43,629	290,388	62,280	0	0	227,596	46		₩
	Bishop Thomas Grant Catholic Secondary School	5401	133,337	94,146	_	53,826	531,571	86,725	0	0	343,881	0		+
	Charles Edward Brooke School	4509	118,990	141,962	-	52,288	478,825	138,022	0	0	431,143	72	-	+
	Dunraven School	5402	167,480	113,532	—	59,360	479,331	82,008	0	0	425,168	218 168		+
	La Retraite Roman Catholic Girls' School	5400 4321	128,088	68,509	-	53,263	458,295	98,591	0	0	211,592	168		+
	Lilian Baylis Technology School London Nautical School	4321 5405	112,221 118,247	163,315 49,750	-	50,320 45,281	561,591 332,343	106,199 19,050	0	0	569,711 244,110	91		+
	Norwood School	4223	118,247	137,764	-	45,281 57,898	532,343 530,495	19,050	0	0	244,110 431,711	91		+
	St Martin in the Fields High School for Girls	4223 5404	119,437	137,764 78,709	-	57,898	530,495 478,162	86,218 95,411	0	0	431,711 333,953	169		+
	Stockwell Park School	4322	132,466	78,709 257,947	-	51,478 63,829	478,162 599,555	95,411 158,205	0	0	333,953 849,829	169		+
	The Elmgreen School	4322	143,813	257,947 89,418	-	51,917	255.469	19,050	0	0	433,710	0		\vdash
		4/31	143,813	09,418	<u> </u>	51,917	200,469	19,050	U		433,710	U		
	Middle Deemed Secondary Schools													匚

Special schools	(3) Total place-led funding	(4) Total Pupil-led Funding	(6) Total AEN- Learning needs associated with EAL		(10) Total AEN - Social Need	(11) Total Site- specific factors (Including pupil- led)	(12) Total School- specific factors (including pupil-led)	(13) Total budget adjustments	(14) Minimum funding guarantee	(15) TOT.	AL BUDGET SH <i>a</i>	ARE
(1) School name (2) DCS numbe	£	£	£		£	£	£	£	£		(16) January 2010 Pupil Count (FTE registered pupils)	(17) £ per pupil
 Elm Court School 71	1,190,499	172,266	o		26,180	146,690	136,934	1 0		1,672,569	100	16,726
 Lansdowne School 70		2 237,291	0		37,295	63,991	79,482	0	0	1,971,631	135	14,605
The Livity School 71			- 0		34,611	90,297	96,182	0	0	1,701,643	80	21,271
The Michael Tippett School 71		147,543	<u> </u>		26,492	95,277	81,309	0	0	1,736,276	80	21,703
Turney Primary and Secondary Special School 59		252,878	0		52,686	83,369	98,495	0	0	2,401,164	165	14,553
	.,,				32,000		,			_,,,,,,,,,		,
(34) Total/average Special Schools	7,429,115	904,878	0		177,264	479,623	492,403	0	0	9,483,283	560	16,934
(35) Total All Schools	124,653,695	6,406,748	4,665,636 0 10,896,	947 158,663 0	8,129,150	3,845,651	8,167,666	0	0	166,924,156	29,890	5,585
Memorandum items (36) Academy Funding for SEN pupils that would normally be delegated (37)Total ISB (38) Academy Specific Grants (39) Unallocated Specific Grants				3					I	166,924,156		
(40) Total Specific Grants												
(41) Unallocated Threshold and Performance Pay												
(42) Total Threshold and Performance Pay												
(43) Unallocated funding to support schools in financial difficulties												
(44) Total funding for schools in financial difficulty				-,								
	count when re	turned to DCSF	:	7								
(44) Total funding for schools in financial difficulty TABLE 2 Notes	count when re	turned to DCSF										

	Special schools		(3) Total place-led funding
	(1) School name	(2) DCSF number	£
In a sale		1	

The Livity School	7194	1,385,654
The Michael Tippett School	7195	1,385,654
Turney Primary and Secondary Special School	5950	1,913,736
(34) Total/average Special Schools		7,429,115

(34) Total/average Special Schools 7,429,

124,653,69

Memorandum items	

(35) Total All Schools

- (36) Academy Funding for SEN pupils that would normally be delegated
- (37)Total ISB
- (38) Academy Specific Grants
- (39) Unallocated Specific Grants
- (40) Total Specific Grants
- (41) Unallocated Threshold and Performance Pay
- (42) Total Threshold and Performance Pay
- (43) Unallocated funding to support schools in financial difficulties
- (44) Total funding for schools in financial difficulty

				N	Memorandum Item:	S	1			
	,		Grants					Other	•	
(19) SCHOOL STANDARDS GRANT	(20) SCHOOL STANDARDS GRANT (PERSONALISATION)		(22) SCHOOL DEVELOPMENT GRANT - MAIN 2010-11	(23) SCHOOL DEVELOPMENT GRANT - OTHER 2010-11	(24) OTHER STANDARDS FUND ALLOCATION	(25) THRESHOLD AND PERFORMANCE PAY	(26) SUPPORT FOR SCHOOLS IN FINANCIAL DIFFICULTY		(29) SCHOOL OPENING / CLOSING	(30) DATE OPENING / CLOSING
£	£		£	£	£	£	£		C OR O	dd mm yy
42,398			19,454	4,136	19,050		0			
43,895			27,229	4,530	19,050		0			
36,320			14,493	1,455	19,050		0			
42,103			20,642	3,100	19,050		0			
45,440	6,010		17,989	5,427	24,459	0	0			
210,156	27,771	[99,807	18,647	100,660	0	0			
4,942,202	2,213,222	[2,823,090	7,118,472	4,247,166	0	0	19,007,496 804]	

0	0	0
0	0	0

2,823,090 7,118,472 4,247,166

0

2010/2011 Section 52 Budget Statement

Table 3

Detailed School level information

Add School

TABLE 3a: FUNDING PERIOD 3 (2010-11)

TABLE 3	a: FUNI	DING PERIOD 3 (2010-11	1)																	nn nn	an ete
Children, S	Schools a	and Families Financial Data C	ollection							Tal	ole 3a - Sch	nool level i	nformation							Do not delete this column	Do not delete this column
Year		2010-11	LEA Name	Lambeth			LEA No.	208	Email Addr			lambeth.go	ov.uk							Do n	Do n
Contact	T Brandle		Tel No	020 7926 9	721		Version No.	1	Completion	Date	26 March 20	800									
		Table 3a		Pupils fund	ed by year/ag	ge groups - a	ge-weighted fu	ınding													
							Year 1	Year 2	Year 3	Year 4	Year 5	Year 6	Year 7	Year 8	Year 9	Year 10	Year 11				
		Nursery / Primary / Secondar	ry schools	nursery 3 yr olds	nursery 4 yr olds	Reception	Key Si	tage 1		Key S	Stage 2			Key Stage 3		Key Stage 4		Retakes (Year 12+)	(28) LSC Pupils (Jan 2010)	(16) Total January	
		Unit	t value Nursery (£	5230.20597	5230.20597															2010 Pupil	(3)
		Unit	t value Primary (£	4588,13768	4588,13768	4023.44381	4023,443808	4023,44381	3529.33667	3529.33667	3529.33667	3529.33667	3529.33667							Count(FTE	Total age-
Place-Led or	Sorting		alue Secondary (£	"									4552.84431	4552.84431	4552.8443	1 5117.53818	5117.53818	3		registered pupils)	weighted funding
Pupil-Led	column for Authorities		1	/																pupiis)	landing
Funding	own use	(1) School name	(2) DCSF number	Pupils	Pupils	Pupils	Pupils	Pupils	Pupils	Pupils	Pupils	Pupils	Pupils	Pupils	Pupils	Pupils	Pupils	Pupils	Pupils		£
,		Nursery		•				•									•				
Pupil-Led		Effra Nursery School and Early Years	1043	3 92	2 0															92	481,179
Pupil-Led		Ethelred Nursery School	1049	9 56	0															56	290,276
Pupil-Led		Holmewood Nursery School	1058	8 91	0															91	473,334
Pupil-Led		Maytree Nursery School	1055																	60	313,812
Pupil-Led		Triangle Nursery School	1027	7 60	0															60	311,197
		Nursery Total		356	2															358	1,869,799
		Primary		1						ı	ı	ı			1						
		Allen Edwards Primary School	2808			56				55										420	1,606,695
		Archbishop Sumner Church of Engla	r 3307			26				30										233	892,852
		Ashmole Primary School	2022			28 58				28 54	28 60									226 424	864,370 1,612,377
		Bonneville Primary School Christ Church (Brixton) Church of En	3324			30				25						+				181	682,785
		Christ Church (Streatham) Church of	3329		-					30										210	785,630
		Clapham Manor Primary School	2115		-	56				60										440	1,666,412
		Corpus Christi Catholic Primary Scho	5202			50				50					1					368	1,406,088
		Crown Lane Primary School	2783			56				55										418	1,587,778
		Durand Primary School	5207							115										845	3,236,966
		Elm Wood School	2794			30				30										218	838,288
		Fenstanton Primary School	2785				74			70	63	70	0							544	2,079,273
		Glenbrook Primary School	2836	6 20	6	60	55	57	51	48	44	50	10							401	1,527,779
		Granton Primary School	2265	5 26	0	58	55	54	60	52	58	60	0						_	423	1,602,954
		Heathbrook Primary School	2292			52				55										393	1,498,839
		Henry Cavendish Primary School	2295			50			55	54										420	1,616,789
		Henry Fawcett Primary School	2901			43				49										366	1,400,794
		Herbert Morrison Primary School	2868			22				26			-							196	752,031
		Hill Mead Primary School	2898			60				56										456	1,762,551
		Hitherfield Primary School	2900		8	57				52										425	1,632,565
		Holy Trinity Church of England Prima	3621	1 C	0	60	60	60	60	60	60	60	0							420	1,571,261

	NO	ERRORS/WARNINGS		Add Scl	hool														
TABLE :	3a: FUND	DING PERIOD 3 (2010-11)										ø				a		0
			-										Do not delete this column				Do not delete this column		Do not delete this column
Children,	Schools a	nd Families Financial Data C	ollection	•									다 다 당 다				9 t d		9 t g
	T			ī									o n siri				o n His		o n His
Year		2010-11	LEA Name										<u> </u>				۵.		۵+
Contact	T Brandle		Tel No	L															
																		A ENLL	
		Table 3a		Additional P	upil Led Funding									LSC Fundin	g			AEN-Learning associated v	
																	ì		1
				Pre-School		KS1 Alterna Rou		Teachers						LSC Grant	LSC Teachers	LSC		i	
				Pupil Led Funding	Pre-School Place Led Funding			Pay Grant 50%	Personalised	Practical Learning	LEA "Top-	Other Place led Funding		Allocation	Pay Grant	Teachers Pay Grant		EAL incl in	
		Nursery / Primary / Secondar	y schools	(Nursery	(Nursery Classes		Ghost-	Allocated on	Learning	Options	up" for Sixth Form Pupils	(treated as		Funding Sixth Form	50% allocated on	50%		(10)	
				Classes 3 & 4 year olds)	3 & 4 year olds)	Class -Based	Funding	Pupil Numbers			1 Omi i upiis	Pupil Led)		Pupils	Pupil	allocated on Actuals			
				year olus)				Nullibers					(4)		Numbers	Actuals			(6) Total AEN
		Unit	value Nursery (£)										Total						Learning
		Unit	value Primary (£)										Additional Pupil Led				(5) Total LSC		needs associated
Place-Led or	Sorting column for	Unit va	lue Secondary (£)										Funding				Funding		with EAL
Pupil-Led Funding	Authorities	(1) School name	(2) DCSF	£	£	£	£	£	£	£	£	£	£	£	£	£	£	£	£
	own use	(1) School hame	number				_		L	_			-	_				-	
				•															
Don't Last	1	Nursery	4040	T	171,003			0.000				1	100.071						
Pupil-Led Pupil-Led		Effra Nursery School and Early Years Ethelred Nursery School	1043 1049	-	171,003			9,969 6,014					180,971 123,578						0
Pupil-Led		Holmewood Nursery School	1058		192,378			9,806					202,184					\vdash	0
Pupil-Led		Maytree Nursery School	1055		128,252			6,501					134,753						0
Pupil-Led		Triangle Nursery School	1027		128,252			6,447					134,699						0
		Nursery Total			737,449		0	38,737	0	0			776,186						0
		Nuisery rotal	ļ		757,449	U	U	30,737	Ч	0		U	770,100						U
		Primary																	
		Allen Edwards Primary School	2808					25,341	27,738				53,079						0
		Archbishop Sumner Church of Engla	3307					14,082	15,496				29,578						0
		Ashmole Primary School Bonneville Primary School	2022 2897					13,633 25,152	14,725 28,338				28,358 53,490						0
		Christ Church (Brixton) Church of En	3324					10.769	12.927				23,696					 	0
		Christ Church (Streatham) Church of	3329					12,391	15,410				27,801						0
		Clapham Manor Primary School	2115					26,283	30,649				56,932						0
		Corpus Christi Catholic Primary Scho	5202					22,177	24,742				46,919						0
		Crown Lane Primary School	2783 5207					25,043 51,054	28,766 56,333				53,808 107,386						0
		Durand Primary School Elm Wood School	2794					13,222	14,040				27,262						0
		Fenstanton Primary School	2785					32,794	35,871				68,666						0
		Glenbrook Primary School	2836					23,540	26,112				49,651						0
		Granton Primary School	2265					25,282	29,022				54,304						0
		Heathbrook Primary School	2292					23,640	26,625				50,265						0
		Henry Cavendish Primary School Henry Fawcett Primary School	2295 2901					25,500 22,093	27,396 24,828				52,896 46,921					 	0
		Herbert Morrison Primary School	2868		-			11,861	13,099				24,960						0
		Hill Mead Primary School	2898		i			27,799	28,509				56,308						0
		Hitherfield Primary School	2900					25,749	27,310				53,059						0
		Holy Trinity Church of England Prima	3621					24,782	30,820				55,602						0

<u> </u>	NO	ERRORS/WARNINGS		Add Sci	2001													
	NU	ERRORS/WARNINGS		Add Sci	1001													
TABLE 20.	FLINID	INC DEDIOD 2 (2040 44)	`															
I ADLE 3a:	FUND	ING PERIOD 3 (2010-11))							Do not delete this column		Do not delete this column			Do not delete this column			Do not delete this column
Children, Sch	nools ar	nd Families Financial Data Co	ollection							e e		e la la la la la la la la la la la la la			e e			e del
										not is c		not s			not is o			not is c
		2010-11	LEA Name							음 두		8 €			용 =			용 =
Year		2010-11	LEA Name															
Contact T B	Brandle		Tel No															
	_	•																
		Table 3a		ΔEN - identif	ied Snecial	educational i	needs (pupil l	ed)			(8) Total AEN - id		AEN - Other I	earning need	e	AEN -Social	Need	
		Table 3a		ALIV - Identii	ieu opeciai	educationari	iceus (pupii i	euj		_	educational need	ds (non-pupil led)	ALIN - Other I	earning need	-	ALIN -SOCIAI	Neeu	_
	Ī			Pupils with	or without		or without	Pupils with										Ī
				statements	(pupil-led)		place-led and I-led)	statements treated as								AEN based on		
		Nursery / Primary / Secondary	v echoole	Named pupil			Proxy (Prior	Named pupil		1	Outreach					EAL, Mobility		
		Nuisely / Filliary / Secondary	y scrious	individually	Other	Direct (SA+ /Mobility)	Attainment)	individually assigned	Other		Outleach					and FSM (pupil-led)		
				assigned	Other	50%	50% /Other	resources	Other	(7) Total AEN						(pupii-ieu)		
				resources			100%	(Sp Umits)		Identified								
		Unit	value Nursery (£)							Special Educational		(8) Total AEN - identified Special			(9) Total AEN			(10) Total
9	Sorting		value Primary (£)							Needs (pupil-		educational needs			- Other			AEN -Social
Pupil-Led or colu	lumn for	Unit val	lue Secondary (£)							led)		(non-pupil led)			learning needs	3		Need
Funding Aut	uthorities wn use	(1) School name	(2) DCSF number	£	£	£	£	£	£	£	£	£	£	£	£	£	£	£
•																		ļ
<u> </u>		Nursery																
Pupil-Led Pupil-Led	_	Effra Nursery School and Early Years Ethelred Nursery School	1043 1049	0			12,979 12,979			12,979 12,979	31,733 31,733	31,733 31,733				17,940		17,940 17,011
Pupil-Led		Holmewood Nursery School	1058	7,781			12,979			20,760	31,733	31,733				24,494		24,494
Pupil-Led		Maytree Nursery School	1055	31,126			12,979			44,105	31,733	31,733			(19,871		19,871
Pupil-Led		Triangle Nursery School	1027	0			12,979			12,979	31,733	31,733			(15,622		15,622
			ı			1	1			1	11				il			1
		Nursery Total	l	38,907	0	0	64,895	0	0	103,802	158,663	158,663	0	((94,939		0 94,939
		Primary																
		Allen Edwards Primary School	2808	31,126			103,985			135,111		0			(167,914		167,914
		Archbishop Sumner Church of Englar	3307	54,470			52,159			106,629		0			(68,293		68,293
		Ashmole Primary School	2022	31,126			55,363			86,489		0			(73,031		73,031
⊢		Bonneville Primary School	2897	62,252			72,733			134,984		0			(113,827		113,827
⊢		Christ Church (Brixton) Church of End Christ Church (Streatham) Church of	3324 3329	46,689 15,563			53,741 26,092			100,430 41.655		0			(69,584		69,584 45.672
<u> </u>	_	Clapham Manor Primary School	2115	46,689			69,588			116,277		0				112,244		112,244
		Corpus Christi Catholic Primary Scho	5202	15,563			16,692			32,255		0				44,829		44,829
		Crown Lane Primary School	2783	62,252			107,148			169,399		0			(156,701		156,701
<u> </u>		Durand Primary School	5207	23,344		<u> </u>	165,976			189,321		0			(182,262		182,262
<u> </u>		Elm Wood School Fenstanton Primary School	2794 2785	46,689 116,722			41,817 168,071			88,506 284,793		0			,	65,135		65,135 244,589
<u> </u>		Glenbrook Primary School	2836	70,033			101,047			171,080		0			1	154,404		154,404
		Granton Primary School	2265	31,126			91,454			122,579		0			(129,580		129,580
		Heathbrook Primary School	2292	23,344			59,104			82,449		0			(97,477		97,477
		Henry Cavendish Primary School	2295	62,252			51,315			113,567		0			(67,212		67,212
		Henry Fawcett Primary School Herbert Morrison Primary School	2901 2868	46,689 15,563			101,715 34,216			148,404		0			(138,673		138,673
<u> </u>							34.216			49,779	1	0			. (66,351
												0			,			180 602
		Hill Mead Primary School Hitherfield Primary School	2898 2900	23,344 85,596			107,601 99,357			130,946 184,953		0			(189,692		189,692 149,525

Children, Scho	nools an		•	Site-specific for	actors(includi		Do not delete this column							Do not delete this column			Do not delete this column	Do not delete this column	Do not delete this column
Children, Scho	nools an	nd Families Financial Data Co	ollection LEA Name	Site-specific fa	actors(includi		Do not delet this column							Do not delet this column			Do not delet this column	Do not delet this column	Do not delet this column
Year	Brandle	2010-11	LEA Name	Site-specific fo	actors(includi		Do not de this cold							Do not de this colu			Do not de this colu	Do not de this colu	Do not de this colu
				Site-specific fa	actors(includi		Do no this							Do no this			Do no this	Do no this	Do no this
				Site-specific fa	actors(includi		-											_ -	
Contact T Bra			Tel No	Site-specific fa	actors(includi														
Contact T Bri			Tel No	Site-specific fa	actors(includi														
	-	Table 3a		Site-specific fa	actors(includi														
	-	Table 3a		Site-specific fa	actors(includi													1	
						ng pupil led)		School-spec	cific factors(in	ncluding pupi	l led)				Budget adju	stments			
							1							1			Ī		
		Nursery / Primary / Secondary	y schools	Premises Floor Area	NNDR	Capital Management Support	(11) Total Site-	Lump Sum	Small School Protection and Curriculum Protection	Split Site	Free School Meals Taken	Delegation of Paid Meals Subsidy	Teachers Pay Grant 50% Allocated on Actual	(12) Total School-	Transitional provision	Abatement of Secondary Funding			
		Unit	value Nursery (£))			specific factors							specific factors			(13)	(14) Minimum	(15) TOTAL
So	Sorting		value Primary (£))			(including							(including			Total budget	Funding	BUDGET
Punil-Led of colum	lumn for	Unit val	lue Secondary (£))			pupil led)							pupil led)			adjustments	Guarantee	SHARE
Funding Author	uthorities wn use	(1) School name	(2) DCSF number	£	£	£	£	£	£	£	£	£	£	£	£	£	£	£	£
•		N		•															-
Pupil-Led		Nursery Effra Nursery School and Early Years	1043	8,041	4,588	0	12,629	47,213	0		4,989		6,790	58,992			0	0	796,422
Pupil-Led		Ethelred Nursery School	1049	9,128	2,772	0	11,900	47,213	8,043		4,606		3,963	63,825			0	0	551,302
Pupil-Led		Holmewood Nursery School	1058	, -	5,550	0	12,811	47,213	0		8,060		11,076	66,349			0	0	001,001
Pupil-Led Pupil-Led		Maytree Nursery School	1055 1027	4,290 3,296	4,420 3,700	0	8,710 6,996	47,213 47,213	0 894		5,757 3,838		6,060 1,897	59,030 53,841			0	0	612,014 567,067
Fupii-Leu		Triangle Nursery School	1027	3,290	3,700	U	6,996	41,213	094		3,030		1,097	55,041			0	U	367,067
	1	Nursery Total		32,017	21,029	0	53,045	236,063	8,937	0	27,250	0	29,787	302,036	0	0	0	0	3,358,469
																1			
_		Primary		05.000	00.100						07.510			00.070					
\vdash		Allen Edwards Primary School Archbishop Sumner Church of Englar	2808 3307	25,823 11,078	23,100	0	48,923 11,078	11,514 23,027	0	0	67,549 34,542	0	17,311 750	96,373 58,319			0	0	2,108,095
\vdash		Ashmole Primary School	2022		11,781	0	26,471	23,027	0	0	31,088	0	9,409	63,524			0	0	1,142,242
		Bonneville Primary School	2897	29,890	22,754	0	52,644	11,514	0	0	52,197	0	18,136	81,846			0	0	
		Christ Church (Brixton) Church of End	3324		0	0	9,053	23,027	16,086	0	24,947	0	3,362	67,423			0	0	952,972
		Christ Church (Streatham) Church of	3329	9,871	0	0	9,871	23,027	0	0	26,098	0	12,661	61,787			0	0	972,416
<u> </u>		Clapham Manor Primary School	2115	36,772	27,170	0	63,942	11,514	0	22,544	48,359	25,095	44,735	152,247			0	0	2,168,053
⊢		Corpus Christi Catholic Primary Scho	5202 2783	18,125	0	0	18,125 34,307	23,027	0	22,544	16,503 64,095	29,442	23,790 28,999	115,308			0	0	1,663,524
⊢		Crown Lane Primary School Durand Primary School	5207	24,143 49,622	10,164	0	34,307 49,622	11,514 11,514	0	67,633	124,351	37,544	28,999	104,607 241,042			0	0	2,106,600
<u> </u>		Elm Wood School	2794	15,071	12,936	0	28,007	23,027	0	07,000	24,179	07,044	5,200	52,406			0	0	1,099,603
<u></u>		Fenstanton Primary School	2785	36,474	13,398	0	49,872	11,514	0	0	84,052	0	20,288	115,853			0	0	2,843,046
		Glenbrook Primary School	2836	40,810	18,942	0	59,752	11,514	0	0	69,084	0	25,127	105,725			0	0	2,068,391
	(Granton Primary School	2265	18,618	16,045	0	34,663	11,514	0	0	59,873	0	13,140	84,527			0	0	2,028,608
	ŀ	Heathbrook Primary School	2292	30,819	21,945	0	52,764	11,514	0	0	39,915	0	44,472	95,901			0	0	1,877,695
		Henry Cavendish Primary School	2295	27,587	23,562	0	51,149	11,514	0	0	28,785	0	33,314	73,613			0	0	1,975,226
<u> </u>		Henry Fawcett Primary School	2901	30,661	21,137	0	51,798	11,514	0	0	46,440	0	22,762	80,716			0	0	1,867,304
<u> </u>		Herbert Morrison Primary School	2868		12,012	0	23,452	23,027	26,811	0	33,774	0	17,942	101,555			0	0	1,018,127
⊢		Hill Mead Primary School	2898	30,234	26,450	0	56,683	11,514	0	0	91,344	12,152	6,381	121,391			0	0	2,317,571
—		Hitherfield Primary School Holy Trinity Church of England Prima	2900 3621	23,864 28,135	21,021	0	44,885 28,135	11,514 11,514	0	0	49,510 39,915	0	25,312 13,219	86,336 64,648			0	0	2,151,323

Children, Schools and Families Financial Data Collection

Year	2010-11	LEA Name	Lambeth	LEA No.	208	Email Address	Tbrandle@lambeth.gov.uk
Contact	T Brandle	Tel No	020 7926 9721	Version No.	1	Completion Date	26 March 2008

		Table 3a		Pupils funde	d by year/ag	ge groups - aç	ge-weighted fu	nding													
							Year 1	Year 2	Year 3	Year 4	Year 5	Year 6	Year 7	Year 8	Year 9	Year 10	Year 11				
		Nursery / Primary / Secondary	y schools	nursery 3 yr olds	nursery 4 yr olds	Reception	Key St	age 1		Key S	tage 2			Key Stage 3	•	Key S	Stage 4	Retakes (Year 12+)	(28) LSC Pupils (Jan 2010)	(16) Total January	
		Unit	value Nursery (£)	5230.20597	5230.20597															2010 Pupil	(3)
		Unit	value Primary (£)	4588,13768	4588.13768	4023.44381	4023.443808	4023.44381	3529.33667	3529.33667	3529.33667	3529.33667	3529.33667							Count(FTE	Total age-
Place-Led or	Sorting		ue Secondary (£)										4552.84431	4552.84431	4552.84431	5117.53818	5117.53818			registered pupils)	weighted funding
Pupil-Led Funding	column for Authorities own use	(1) School name	(2) DCSF number	Pupils	Pupils	Pupils	Pupils	Pupils	Pupils	Pupils	Pupils	Pupils	Pupils	Pupils	Pupils	Pupils	Pupils	Pupils	Pupils	pupiis)	£
		Immanuel and St Andrew Church of E	5205	18	7	30	30	30	30	30	28	29	0							232	887,452
		Jessop Primary School	2331	23			30	42	26	23										228	892,146
		Johanna Primary School	2332	23		25	30	30	24	20										190	740,102
		Jubilee Primary School	3000	25		50	54	55	52	53										389	1,479,004
		Julian's School	5209	0	0	30	29	60	30	30	30	30	0							239	902,310
		Kings Avenue School	2903	39	8	80	58	85	78	72	75	69	10							573	2,181,201
		Kingswood Primary School	2359	60	0	50	58	58	50	50	50	50	0							426	1,649,047
		Lark Hall Primary School (Including L	2371	27	7	55	50	58	49	41	53	52	0							392	1,497,745
		Loughborough Primary School	2905	48	13	58	57	59	55	60	60	56	0							465	1,790,644
		Macaulay Church of England Primary	3375	13	7	28	30	30	24	24	29	26	0							211	807,053
		Paxton Primary School	2459	0	0	25	25	25	24	24	24	22	0							169	633,516
		Reay Primary School	5206	22	3	27	30	30	30	30	30	27	0							229	875,381
		Richard Atkins Primary School	2504	27	0	55	50	56	51	44	47	50	10							390	1,482,286
		Rosendale Primary School	2899	26		88	88	88	88	90	90		0							648	2,442,689
		St Andrew's Catholic Primary School	5204	25	6	58	60	60	60	60	59									448	1,701,917
		St Andrew's Church of England Prima	3403	0	0	30	29	30	30	28	31	29								207	774,548
		St Anne's Catholic Primary School	5201	26		55	54	54	54	55	55	55	0							408	1,548,038
		St Bede's Catholic Infant School	5203	34	2	57	60	40	0	0	0	0	5							198	812,206
		St Bernadette Catholic Junior School	5200	0	0	0	0	0	59	55										233	822,335
		St Helen's Catholic School	3641	27		38	38	39	35	40	38									295	1,124,270
		St John The Divine Church of Englan	3457	26		30	29	30	30	30	30									234	897,369
		St John's Angell Town Church of Eng	3466	22	6	29	29	30	27	29	29									227	873,228
		St Jude's Church of England Primary	3491	0	0	30	30	30	27	30	30									207	775,042
		St Leonard's Church of England Prim	3493	0	0	30	30	30	28	29										202	757,396
		St Luke's Church of England Primary	3499	0	0	30	30	29	28	29	30									206	771,019
		St Mark's Church of England Primary	3502	0	0	30	30	30	30	27	29									201	753,866
		St Mary's Roman Catholic Primary Sc	5208	22	5	44	43	43	44	44	45	- 10								335	1,274,091
		St Saviour's Church of England Prima	3589	0	0	30	30	30	30	30										210	785,630
		St Stephen's Church of England Prim	3596	26		26	26	27	28	26										210	807,724
		Stockwell Primary School	2902	49		59	55	61	56	59										450	1,727,610
		Streatham Wells Primary School	2895 2575	16		30	30 45	30 45	30 45	30 44	30 45									234	895,746 1,274,585
	<u> </u>	Sudbourne Primary School Sunnyhill Primary School	2575 2578	17 39		41 55	45 55	45 53		44					-					335 405	1,274,585
	l	Surmyriiii Primary School	∠5/8	39	8	55	55	53	51	46	45	53	0		1	1	1			405	1,559,684

TABLE 3a: FUNDING PERIOD 3 (2010-11)

Year	2010-11	LEA Name
Contact	T Brandle	Tel No

Children,	Schools a	and Families Financial Data C	ollection	• • 1									Do not dele this colum				Do not dele this colum			Do not dele this colum
Year		2010-11	LEA Name										ă ≠				ă ≑			₫ ≑
Contact	T Brandle		Tel No	1																
				4																
		Table 3a		Additional P	upil Led Funding									LSC Fundir	g		_	AEN-Learnii EAL	ng needs as	sociated with
		Nursery / Primary / Secondar	ry schools	Pre-School Pupil Led Funding (Nursery Classes 3 & 4 year olds)	Pre-School Place Led Funding (Nursery Classes 3 & 4 year olds)	Rou	tive Funding utes Ghost- Funding	Teachers Pay Grant 50% Allocated on Pupil Numbers	Personalised Learning	Practical Learning Options	LEA "Top- up" for Sixth Form Pupils	Other Place led Funding (treated as Pupil Led)	(4)	LSC Grant Allocation Funding Sixth Form Pupils	LSC Teachers Pay Grant 50% allocated on Pupil Numbers	LSC Teachers Pay Grant 50% allocated on Actuals		EAL incl in (10)		(6) Total AEN
		Unit	value Nursery (£)										Total				(5)		<u> </u>	Learning
	Contin	Unit	value Primary (£)										Additional Pupil Led				(5) Total LSC			needs associated
Place-Led or	Sorting column for	Unit va	lue Secondary (£)										Funding				Funding			with EAL
Pupil-Led Funding	Authorities own use	(1) School name	(2) DCSF number	£	£	£	£	£	£	£	£	£	£	£	£	£	£	£	£	£
		Immanuel and St Andrew Church of E	5205					13,997	15,153				29,150							0
		Jessop Primary School	2331					14,071	13,955				28,026	5						0
		Johanna Primary School	2332					11,673	11,900				23,573	3						0
		Jubilee Primary School	3000					24,729	28,166				52,895	5						0
		Julian's School	5209					14,231	17,893				32,124	4						0
		Kings Avenue School	2903					33,845	37,412				71,258	3						0
		Kingswood Primary School	2359					26,009	27,053				53,062	2						0
		Lark Hall Primary School (Including L	2371					24,785	27,310				52,095	5					<u> </u>	0
		Loughborough Primary School	2905					28,242	29,707				57,950						<u> </u>	0
		Macaulay Church of England Primary	3375					12,729	13,955				26,684	l .						0
		Paxton Primary School	2459					9,992	12,328				22,320)					<u> </u>	0
		Reay Primary School	5206					13,807	15,153				28,960)						0
		Richard Atkins Primary School	2504					22,822	25,512				48,334	l .						0
		Rosendale Primary School	2899					38,526	45,717				84,243	3					├	0
		St Andrew's Catholic Primary School	5204					26,843	30,735				57,577						├	0
		St Andrew's Church of England Prima	3403					12,216	15,153				27,370)					├	0
		St Anne's Catholic Primary School	5201					24,416	27,995				52,411						├	0
		St Bede's Catholic Infant School	5203					12,532	8,561				21,093	3						0
		St Bernadette Catholic Junior School	5200					12,970	19,948				32,918							0
		St Helen's Catholic School	3641					17,732	19,691				37,423 29,392						-	0
		St John The Divine Church of Englan	3457		-			14,153	15,239				29,392	4						0
		St John's Angell Town Church of Eng	3466					13,773	14,640										-	0
	<u> </u>	St Jude's Church of England Primary	3491 3493	<u> </u>	-			12,224 11,946	15,153 14,725				27,377						 	0
		St Leonard's Church of England Prim St Luke's Church of England Primary	3493		-			12,161	15,068				27,228							0
		St Luke's Church of England Primary	3499		-			12,161	14,640				26,530	1					—	0
		St Mary's Roman Catholic Primary Se	5208		 			20,095	22,687				42,782							0
		St Saviour's Church of England Prima	3589		†			12,391	15,410				27,80						 	0
		St Stephen's Church of England Prim	3596		-			12,739	13,527				26,266							0
		Stockwell Primary School	2902		-			27,248	29,194				56,442	,						0
		Streatham Wells Primary School	2895					14,128	15,410				29,538							0
		Sudbourne Primary School	2575		<u> </u>			20,103	22,944				43,047							0
		Sunnyhill Primary School	2578	l	†			24,599	25,940				50,540							0
				•				,,,,,,	.,	•			,							

	NO	ERRORS/WARNINGS																				
	140	ERRORS/WARRINGS																				
TABLE 3	a: FUNI	DING PERIOD 3 (2010-11	1)							e -			9 _			e _			e _			9 -
Children	Sobools a	and Families Financial Data C	alloction							lum.			delet			de le le le le le le le le le le le le le			de le t			de le f
Children,	SCHOOLS a	inu rainilles rinanciai Data C	ollection							o to:			o de c			o 10 c			10t c			Do not delete this column
				Ī						Do not delete this column			Do not delete this column			Do not delete this column			Do not delete this column			Do r this
Year		2010-11	LEA Name																			
Contact	T Brandle		Tel No	Ì																		
				_																		
		Table 3a		AEN - identi	fied Special	educational r	needs (pupil l	ed)			(8) Total AEN - i		ial educational		er learning ne dependent)	eds (pupil	AEN - Other	learning need	ls	AEN -Social	Need	
						Pupils with	n or without	Pupils with	or without	1	noodo (non pap	II 100)	1		<u>аоронаон</u>	1		1	7			1 1
					or without (pupil-led)	statements (place-led and	statements	(place-led												I	
						pupi	il-led)	treated as Named pupil	pupii-iea)	1						(a) =				AEN based on EAL, Mobility	I	1 1
		Nursery / Primary / Secondar	ry schools	Named pupil individually		Direct (SA+	Proxy (Prior Attainment)	individually			Outreach					(9) Total AEN - Other				and FSM	I	
				assigned	Other	/Mobility) 50%	50% /Other	assigned resources	Other							learning				(pupil-led)	I	1 1
				resources		0070	100%	(Sp Umits)		(7) Total AEN Identified						needs (pupil dependent)					I	1 1
		Unit	t value Nursery (£)							Special			(8) Total AEN -			dependent			(0)			(40) T-1-1
	Sorting		t value Primary (£)							Educational Needs (pupil-			identified Special educational needs						(9) Total AEN - Other			(10) Total AEN -Social
Place-Led or Pupil-Led	column for	Unit va	lue Secondary (£)							led)			(non-pupil led)						learning needs	i		Need
Funding	Authorities own use	(1) School name	(2) DCSF number	£	£	£	£	£	£	£	£	£	£			£	£	£	£	£	£	£
		Immanuel and St Andrew Church of E	5205	62,252			39,794			102,046			0						C	56,592		56,592
		Jessop Primary School	2331	7,781			58,234			66,015			0						C	61,600		61,600
		Johanna Primary School	2332	23,344			40,583	004.700		63,927			0						C	70,616 139,035		70,616 139,035
		Jubilee Primary School Julian's School	3000 5209	54,470 23,344			92,996 25,997	604,793		752,259 49,342			0							36,527		36.527
		Kings Avenue School	2903	- 1-			155,526	305,690		531,250			0						C	212,038		212,038
		Kingswood Primary School	2359	46,689			101,893			148,581			0						C	141,326		141,326
		Lark Hall Primary School (Including L	2371	46,689			112,296	906,344		1,065,328			0						C	174,720		174,720
		Loughborough Primary School Macaulay Church of England Primary	2905 3375	62,252 62,252			92,324 21,116			154,576 83,368			0	-					0	171,909 24,522		171,909 24,522
		Paxton Primary School	2459	02,232			45,101			45,101			0							82,031		82,031
		Reay Primary School	5206	31,126			32,333			63,459			0							49,125		49,125
		Richard Atkins Primary School	2504	23,344			89,373			112,718			0						C	144,444		144,444
		Rosendale Primary School	2899	46,689			86,478			133,166			0						C	100,243		100,243
		St Andrew's Catholic Primary School	5204	38,907			35,911			74,818			0						C	83,947		83,947
	—	St Andrew's Church of England Prima	3403	46,689		}	30,975 70,156			30,975 116,845		ļ	0					1	1	45,824 145,978		45,824 145,978
	-	St Anne's Catholic Primary School St Bede's Catholic Infant School	5201 5203	46,689 15.563			70,156 25,872			116,845 41,435			0							145,978 59.027		145,978 59.027
		St Bernadette Catholic Junior School	5203	54,470			36,216			90,686			0							40,929		40,929
		St Helen's Catholic School	3641	15,563			47,363			62,926			0						C	118,282		118,282
		St John The Divine Church of Englan	3457	15,563			27,673			43,236			0						C	74,318		74,318
		St John's Angell Town Church of Eng	3466				51,606			74,950			0						C	93,801		93,801
	-	St Jude's Church of England Primary St Leonard's Church of England Prim	3491 3493	23,344 38,907			22,765 22,587			46,109 61,495			0						C	41,900 23,204		41,900 23,204
	-	St Leonard's Church of England Prim St Luke's Church of England Primary	3493 3499	38,907		1	33,693			72,600		1	0					1		23,204 31,365		31,365
		St Mark's Church of England Primary	3502				22,003			45,348			0							48,026		48,026
		St Mary's Roman Catholic Primary So	5208	7,781			31,002			38,783			0						C	82,933		82,933
		St Saviour's Church of England Prima	3589	15,563			31,267			46,830			0						C	33,131		33,131
		St Stephen's Church of England Prim	3596	31,126			38,113			69,239			0						C	68,165		68,165
		Stockwell Primary School	2902	46,689		ļ	78,474			125,162			0						C	148,127		148,127
		Streatham Wells Primary School Sudbourne Primary School	2895 2575	38,907 46,689			29,574 35,424			68,481 82,113			0						0	50,862 64,513		50,862 64,513
	-	Sunnyhill Primary School	2575			1	98,511			168,544		1	0						1	149,174		149,174

	NO ERRORS/WARNINGS 3a: FUNDING PERIOD 3 (2010-11)																				
	NO	ERRORS/WARNINGS				Add Sch	ool														
TABLE 3	a: FUNI	DING PERIOD 3 (2010-11	1)	-	Φ_				Ψ_							Φ_			Φ_	Ψ_	Φ_
		nd Families Financial Data C	<i>'</i>	-	Do not delete this column				Do not delete this column							Do not delete this column			Oo not delete this column	Oo not delete this column	this column
• · · · · · · · · · · · · · · · · · · ·	301.00.0 u			_	not o				not o							not o			not o	not o	not o
Year		2010-11	LEA Name		8 ∄				8 ₹							8 ±			8 €	8 ₹	8 ₹
Contact	T Brandle		Tel No	1																	
		Table 3a		AEN -Social Need (not po	upil dependent)	Site-specific f	actors(includi	ng pupil led)		School-spec	cific factors(ir	ncluding pupi	il led)				Budget adju	ustments			
		Nursery / Primary / Secondar	ry schools		(12 Total_AEN -Social Need (not_pupil_dependent)	Premises Floor Area	NNDR	Capital Management Support	(11) Total Site-	Lump Sum	Small School Protection and Curriculum Protection	Split Site	Free School Meals Taken	Delegation of Paid Meals Subsidy	Teachers Pay Grant 50% Allocated on Actual	(12) Total School-	Transitional provision	Abatement of Secondary Funding			
			value Nursery (£)	<u>dependent)</u>				specific factors							specific factors			(13)	(14) Minimum	(15) TOTAL
I	Sorting		value Primary (£)					(including							(including			Total budget	Funding	BUDGET
Place-Led or Pupil-Led	column for Authorities	Unit va	lue Secondary (£)	_				pupil led)							pupil led)			adjustments	Guarantee	SHARE
Funding	own use	(1) School name	(2) DCSF number		£	£	£	£	£	£	£	£	£	£	£	£	£	£	£	£	£
		Immanuel and St Andrew Church of E	5205			11,514	0	0	11,514	23,027	0	0	18,422	4,742		60,070			0	0	1,146,823
		Jessop Primary School Johanna Primary School	2331 2332		-	26,826 17,670	15,708 11,550	0	42,534 29,220	11,514 23,027	40.000	0	30,320 27,250	0	9,042 9,714	50,876 99,991			0	0	1,141,196 1,027,430
		Jubilee Primary School	3000			25,424	53.130	0	78.554	23,027	40,000	0	28,785	0	45,077	96,889			0	0	2.598.636
		Julian's School	5209			14,086	2,795	0	16,881	23,027	0	0	13,049	0	12,836	48,912			0	0	1,086,096
		Kings Avenue School	2903			40,067	26,565	0	66,632	23,027	0	22,544	81,749	0	14,798	142,118			0	0	3,204,497
		Kingswood Primary School	2359			27,922	21,021	0	48,943	11,514	0	0	70,235	0	13,309	95,058			0	0	2,136,017
		Lark Hall Primary School (Including L	2371			31,757	28,067	0	59,823	23,027	0	0	63,327	0	40,047	126,402			0	0	2,976,113
		Loughborough Primary School	2905		-	34,162	24,255	0	58,417	11,514	0	0	65,630	0	24,000	101,143			0	0	2,334,639
		Macaulay Church of England Primary Paxton Primary School	3375 2459		-	12,731 27,077	0	0	12,731 27,077	23,027 23,027	37,535	0	12,282 38,764	0	10,565	45,874 99,326			0	0	1,000,231 909,371
		Reay Primary School	5206			12,406	13,167	0	25,573	23,027	37,333	0	20,725	0	7,490	51,242			0	0	1,093,740
		Richard Atkins Primary School	2504			30,317	22,176	0	52,493	11,514	0	0	63,327	10,572	15,263	100,675			0	0	1,940,951
		Rosendale Primary School	2899			44,376	36,960	0	81,336	11,514	0	0	34,158	0	15,924	61,595			0	0	2,903,273
		St Andrew's Catholic Primary School	5204			22,239	0	0	22,239	11,514	0	0	20,725	21,934	43,682	97,854			0	0	2,038,353
		St Andrew's Church of England Prima	3403			10,168	0	0	10,168	23,027	0	0	17,655	0	4,973	45,655			0	0	934,539
		St Anne's Catholic Primary School	5201		1	18,515	0	0	18,515 10,586	11,514	10.000	0	42,602	18,772		78,806 98,679			0	0	1,960,593
		St Bede's Catholic Infant School St Bernadette Catholic Junior School	5203 5200		-	10,586 11,932	0	0	10,586	23,027 23,027	40,000	0	17,271 20,341	10,374 10,967	8,007 19,562	98,679 73,897			0	0	1,043,026 1,072,697
		St Helen's Catholic School	3641		+	15,665	0	0	15,665	23,027	0	0	33.391	10,967	28,423	73,897 84.841			0	0	1,072,697
		St John The Divine Church of Englan	3457			23,548	1,536	0	25,084	23,027	0	0	29,169	0	9,469	61,665			0	0	1,131,065
		St John's Angell Town Church of Eng	3466			10,706	0	0	10,706	23,027	0	0	32,623	0	15,751	71,401			0	0	1,152,500
		St Jude's Church of England Primary	3491			13,018	0	0	13,018	23,027	0	0	21,109	0	0,012	48,008			0	0	951,456
		St Leonard's Church of England Prim	3493			9,583	0	0	9,583	23,027	0	0	6,908	0	3,853	33,789			0	0	912,137
		St Luke's Church of England Primary	3499		+	9,425	0	0	9,425	23,027	0	0	17,271	0	9,433	49,731			0	0	961,369
		St Mark's Church of England Primary St Mary's Roman Catholic Primary So	3502 5208		-	22,174 19,073	0	0	22,174 19,073	23,027 23,027	0	0	16,887 22,260	22,823	5,805 23,551	45,719 91,661			0	0	941,662
		St Saviour's Church of England Primary	3589		+	23,455	0	0	23,455	23,027	0	0	11,514	22,823	5,345	39,886			0	0	956,734
		St Stephen's Church of England Prim	3596		1	12,628	0	0	12,628	23,027	10,724	0	30,320	0	3,440	67,511			0	0	1,051,534
		Stockwell Primary School	2902		1	29,556	27,258	0	56,814	11,514	0	0	56,035	13,338	21,482	102,368			0	0	2,216,524
		Streatham Wells Primary School	2895			11,672	13,398	0	25,070	23,027	0	0	19,190	0	18,728	60,945			0	0	1,130,642
		Sudbourne Primary School	2575			20,707	17,787	0	38,494	23,027	0	0	29,169	0	7,995	60,191			0	0	1,562,942
		Sunnyhill Primary School	2578	В		20,800	23,447	0	44,246	11,514	0	0	57,570	0	18,395	87,478			0	0	2,059,667

2010-11

Do not delete this column
_

ou.			LLX Numb				ELA NO.	200													
ontact	T Brandle		Tel No	020 7926 9	721		Version No.	1	Completion	Date	26 March 20	800		1							
		Table 3a		Pupils funde	ed by year/aç	ge groups - a	ige-weighted fu	nding													
							Year 1	Year 2	Year 3	Year 4	Year 5	Year 6	Year 7	Year 8	Year 9	Year 10	Year 11				
		Nursery / Primary / Seconda	ry schools	nursery 3 yr olds	nursery 4 yr olds	Reception												Retakes (Year 12+)	(28) LSC Pupils		
				olds	olas -		Key St	age 1		Key S	Stage 2			Key Stage 3		Key S	itage 4	(1041121)	(Jan 2010)	(16) Total January	
		Uni	t value Nursery (£	5230.20597	5230.20597															2010 Pupil	(3)
		Uni	it value Primary (£	4588.13768	4588.13768	4023.44381	4023.443808	4023.44381	3529.33667	3529.33667	3529.33667	3529.33667	3529.33667							Count(FTE registered	Total ag- weighte
ce-Led or	Sorting column for	Unit va	alue Secondary (£)									4552.84431	4552.84431	4552.84431	5117.53818	5117.53818			pupils)	funding
upil-Led unding	Authorities own use	(1) School name	(2) DCSF number	Pupils	Pupils	Pupils	Pupils	Pupils	Pupils	Pupils	Pupils	Pupils	Pupils	Pupils	Pupils	Pupils	Pupils	Pupils	Pupils		£
		Telferscot Primary School	2591	19		29	28	29	29	30	30	29								228	870,
		The Orchard School	3642			30		30					0							228	870,
		Vauxhall Primary School	2617	25		24		29		29										209	805,
		Walnut Tree Walk Primary School	2626			35		31				35	0							260	996,
		Woodmansterne Primary School	2657			60							0							468	1,794,
		Wyvil Primary School	2664																	482	1,861,
		Primary Total (excluding middle	•	1,437	214			2,764		2,574	2,562		40			0				19,927	76,045
			deemed)	1,437	214	2,040	2,023	2,764	2,363	2,374	2,302	2,403	40	U	U	Ū	Ų			19,927	76,043
		Primary Middle Deemed	1	1	1		1			ı —		1	l							0	
							ı													-	
		Middle Deemed Primary Total		0	0	(0	C	0	0	0	0	0	0	0	0	0			0	
					1	li .	1			1	1	1	ľ							1	
		Primary Total		1,437	214	2,643	2,625	2,764	2,585	2,574	2,562	2,483	40	0	0	0	0			19,927	76,045,
		running for SEN primary pupils or receipt of individually assigned re																			
		Secondary																			
		Archbishop Tenison's School	5403	3									100	100	101	92	97		46	536	2,337,
		Bishop Thomas Grant Catholic Seco	r 5401										189		201	186	173		0	933	4,450
		Charles Edward Brooke School	4509										142		136	146	185		72	823	3,606,
		Dunraven School	5402										194		192	200	196		218	1,196	4,676
		La Retraite Roman Catholic Girls' Sc	5400										143	143	143	148	146		168	891	3,457
		Lilian Baylis Technology School	4321										125		126	124	127		0	624	2,982
	\vdash	London Nautical School Norwood School	5405 4223						-	 		 	114 155	118 155	117 155	110	110 144	 	91	660 787	2,714, 3,560,
	\vdash	St Martin in the Fields High School fo							_				145		150	138	138		169	885	3,560,
		Stockwell Park School	4322										200	200	200	195	195		109	990	4,727,
		The Elmgreen School	4731										180	180	180	180	193		0	720	3,379,
		Secondary Total (excluding midd	tle deemed)						0	0	0	0	1,687	1,685	1,701	1,657	1,511	0	804	9,045	39,308
		Secondary Middle Deemed									ı .		1							0	
		Middle Deemed Secondary Total													d	0					
		wilding peeried Secondary Total											<u> </u>		ı y	0	. 9			ч	
		Secondary Total							0	0	0	0	1,687	1,685	1,701	1,657	1,511	0	804	9,045	39,308,
									-										-		
		running for SEN secondary pupi receint of individually assigned re																			

	NO	ERRORS/WARNINGS																		
ABLE 3	a: FUND	DING PERIOD 3 (2010-11)										ete u				ete			ete
hildren, S	Schools a	nd Families Financial Data C	ollection	•									Do not delete this column				Do not delete this column			Do not delete this column
ear		2010-11	LEA Name										Port				Don			Don
ontact	T Brandle		Tel No	1																
		Table 3a		Additional P	upil Led Funding								<u> </u>	LSC Fundir	ng			AEN-Learni EAL	ng needs as	ssociated with
		Nursery / Primary / Secondar		Pre-School Pupil Led Funding (Nursery Classes 3 & 4 year olds)	Pre-School Place Led Funding (Nursery Classes 3 & 4 year olds)	KS1 Alterna Roi Class -Based		Teachers Pay Grant 50% Allocated on Pupil Numbers	Personalised Learning	Practical Learning Options	LEA "Top- up" for Sixth Form Pupils	Other Place led Funding (treated as Pupil Led)	_(4)	LSC Grant Allocation Funding Sixth Form Pupils	LSC Teachers Pay Grant 50% allocated on Pupil Numbers	LSC Teachers Pay Grant 50% allocated on Actuals		EAL incl in (10)		(6) Total AEN
			value Nursery (£)										Total Additional				(5)		 	Learning needs
lace-Led or Pupil-Led	Sorting column for		lue Secondary (£)										Pupil Led Funding				Total LSC Funding			associated with EAL
Funding	Authorities own use	(1) School name	(2) DCSF number	£	£	£	£	£	£	£	£	£	£	£	£	£	£	£	£	£
- 1		Telferscot Primary School The Orchard School	2591 3642	-				13,726 14,109	14,982 15,239				28,709 29,348					-	├──	
		Vauxhall Primary School	2617					12,707	13,612 16.694				26,320 32,416							
ŀ		Walnut Tree Walk Primary School Woodmansterne Primary School	2626 2657					15,722 28,306	30,564				58,869						 	1
[Wyvil Primary School	2664					30,469	31,591				62,060							
[Primary Total (excluding middle of Primary Middle Deemed	deemed)		0	0	0	1,200,842	1,339,315	0		0	2,540,158					C		
		Middle Deemed Primary Total		C	0	0	0	0	0	0		0	0					0	0	
		Primary Total		C	0	0	0	1,200,842	1,339,315	0		0	2,540,158					d	, c	,
		runding for Serv primary pupils vi																		
		Secondary	5403							47			400 5 :-	040 5 **	40		000			
}		Archbishop Tenison's School Bishop Thomas Grant Catholic Secon	5401		<u> </u>			34,554 65,786	77,998 148,740	17,296 32,853			129,848 247,379	210,049	(0) ()		
		Charles Edward Brooke School	4509					53,304	108,834	30,291			192,429	495,179	,			3		
		Dunraven School La Retraite Roman Catholic Girls' Sci	5402 5400					69,124 51,111	150,813 111,166	36,239 26,905			256,176 189,182	1,301,801 867,404	22,802	2 26,509	903,524	1	\vdash	
		Lilian Baylis Technology School	4321					44,090	96,655	22,970			163,714	0) (0) (
}		London Nautical School Norwood School	5405 4223	—				40,129 52,626	90,436 120,495	20,133 25,807			150,698 198,928	473,213 171,180	11,882	11,066	496,161		\vdash	
		St Martin in the Fields High School fo	5404					50,490	114,017	25,258			189,764	961,006	12,150	20,550	993,706	3		
ŀ		Stockwell Park School The Elmgreen School	4322 4731					69,881 49,958	155,477 139,930	35,690 16,472			261,049 206,359	0) (0 0) (\vdash	<u> </u>
		Secondary Total (excluding midd		C	0	0	0	581,053	1,314,560	289,914	0	0	2,185,527	4,479,833	92,902	92,902	4,665,636	6 O	C	
Г		Secondary Middle Deemed	ı						1	ı			n			1	1 (ol		_
L		Middle Deemed Secondary Total			0	0	0	0	0	0	0	0	0	0) (0 0		·
		Consolution Tatal		C	0	0	0	581,053	1,314,560	289,914	0	0	2,185,527	4,479,833	92,902	92,902	4,665,636	S 0	c	
		Secondary Total	ļ											L	11	<u> </u>		<u> </u>	Щ	
		running for SEN secondary pupil receint of individually assigned re	S WILL DEIN III																	

	NC	ERRORS/WARNINGS																				
TABLE 3	a: FUN	DING PERIOD 3 (2010-11	1)							ete L			ete ur			ete E			ete L			ete L
Children, S	Schools a	and Families Financial Data C	Collection							Do not delete this column			Do not delete this column			Do not delete this column			Do not delete this column			Do not delete this column
Year		2010-11	LEA Name]						Do n this			Do n this			Do n this			Do n this			Do n this
Contact	T Brandle		Tel No																			
		Table 3a		AEN - identi	ified Special	educational	needs (pupil				(8) Total AEN - i needs (non-pupi		cial educational	AEN - Oti	her learning no dependent)		AEN - Other I	earning need	s	AEN -Social I	Need	
				Pupils with statements	n or without s (pupil-led)	statements	h or without (place-led and il-led)	statements treated as	h or without s (place-led s pupil-led)											AEN based on		
		Nursery / Primary / Seconda	ry schools	Named pupil individually assigned resources	Other	Direct (SA+ /Mobility) 50%	Proxy (Prior Attainment) 50% /Other 100%	Named pupil individually assigned resources (Sp Umits)	Other	(7) Total AEN	Outreach					(9) Total AEN - Other learning needs (pupil dependent)				EAL, Mobility and FSM (pupil-led)		
			t value Nursery (£))						Special Educational			(8) Total AEN - identified Special			dependent			(9) Total AEN			(10) Total
Place-Led or	Sorting column for		t value Primary (£)		 	1	1	1	1	Needs (pupil- led)			educational needs (non-pupil led)		}	ł			- Other learning needs			AEN -Social Need
Pupil-Led Funding	Authorities own use	(1) School name	(2) DCSF number	£	£	£	£	£	£	£	£	£	£			£	£	£	£	£	£	£
•		Telferscot Primary School	2591 3642	7,781 46,689			29,629 27,785			37,411 74,474			0						0	46,331 45,013		46,331 45,013
		The Orchard School Vauxhall Primary School	2617	38,907			58,049			96,956			0		1				0	117,326		117,326
		Walnut Tree Walk Primary School Woodmansterne Primary School	2626 2657	31,126 38,907			47,501 66,707			78,626 105.614			0						0	90,630 135,471		90,630 135,471
		Wyvil Primary School	2657				104,057	312,746		502,399			0						0	188,487		188,487
		Primary Total (excluding middle	deemed)	2,357,776	(0 0	3,741,799	2,129,573	(8,229,148	0	0	0	0) (0	0	0	0	5,918,541	0	5,918,541
		Primary Middle Deemed	1	1	1	1	1	1	1	1 0	1		0	il	1	1	1		0			0
		Middle Deemed Primary Total		0		0 0	0 0	0		0	0	0	0			0	0	0	0	0	0	0
		Primary Total		2,357,776	(0 0	3,741,799	2,129,573		8,229,148	0	0	0			0	0	0	0	5,918,541	0	5,918,541
		runging for Selv primary pupils v																				
		Secondary																				
		Archbishop Tenison's School Bishop Thomas Grant Catholic Seco	5403 r 5401				76,300 111,270			151,143 214,219			0		-	0			0	76,453 129,663		76,453 129,663
		Charles Edward Brooke School	4509	25,895			184,695			210,590			0			0			0	220,552		220,552
		Dunraven School La Retraite Roman Catholic Girls' Sc	5402 5400			<u> </u>	138,659 80,338			269,083 99,286			0		 	0			0	156,085 112,306		156,085 112,306
		Lilian Baylis Technology School	4321	70,107			218,242			288,348			0			0			0	281,362		281,362
		London Nautical School Norwood School	5405 4223			-	67,422 182.450			171,950 240,872			0		<u> </u>	0			0	72,160 190,838		72,160 190,838
		St Martin in the Fields High School for	5404	51,790			100,271	83,562		235,623			0			0			0	98,329		98,329
		Stockwell Park School The Elmgreen School	4322 4731				346,114 135,291			420,010 262,872			0		<u> </u>	0			0	429,820 170,838		429,820 170,838
'		Secondary Total (excluding midd		839,384	(0 0	1,641,051	83,562	(2,563,997	0	0	0	O) (0	0	0	0	1,938,407	0	1,938,407
ı		Secondary Middle Deemed		L			<u> </u>		L				0	1	<u> </u>	0			0			0
		Middle Deemed Secondary Total		0		0 0	0	0	(O	0	0	0	ı		0	0	0	0	0	0	0
		Secondary Total		839,384	(0 0	1,641,051	83,562	. (2,563,997	0	0	0			0	0	0	0	1,938,407	0	1,938,407
		runding for Selv secondary pupi receipt of individually assigned re	IS WILL DEIN III				-			0												

	NO	ERRORS/WARNINGS					Add Sch	ool														
TABLE :	3a: FUNI	DING PERIOD 3 (2010-11	1)			9 c				9 c							9 c			9 c	9 c	9 c
Children,	Schools a	nd Families Financial Data C	Collection	•		Do not delete this column				Do not delete this column							Do not delete this column			Do not delete this column	Do not delete this column	Do not delete this column
Year		2010-11	LEA Name			Don				Don							Do this			Don	Don	Don
Contact	T Brandle		Tel No]																		
		Table 3a		AEN -Social N	Need (not pur	oil dependent)	Site-specific f	actors(includ	ing pupil led)		School-spec	cific factors(ir	ncluding pup	il led)				Budget adju	ustments			
												Small School				Teachers						
		Nursery / Primary / Seconda	ry schools			(12 Total AEN -Social Need (not	Premises Floor Area	NNDR	Capital Management Support		Lump Sum	Protection and Curriculum Protection	Split Site	Free School Meals Taken	Delegation of Paid Meals Subsidy	Pay Grant 50% Allocated on Actual		Transitional provision	Abatement of Secondary Funding	of		
						pupil dependent)				(11) Total Site-		Trocodon				7101001	(12) Total School-					
			t value Nursery (£)			dependenty				specific factors							specific factors			(13)	(14) Minimum	(15) TOTAL
Place-Led or	Sorting column for		t value Primary (£) alue Secondary (£)							(including pupil led)							(including pupil led)			 Total budget adjustments 	Funding Guarantee	BUDGET SHARE
Pupil-Led Funding	Authorities own use	(1) School name	(2) DCSF number			£	£	£	£	£	£	£	£	£	£	£	£	£	£	£	£	£
		Telferscot Primary School The Orchard School	2591 3642				14,012	13,629	0	27,641 16,188	23,027 23,027	0	0	17,271 15,352	0 11,658	5,655	45,953 50,416				0	1,056,343 1,110,020
		Vauxhall Primary School	2617				16,188 30,317	17,094	0	47,411	23,027	12,512	0	47,591	0 0	379 10,802	93,932				0 0	1,110,020
		Walnut Tree Walk Primary School	2626				38,869	17,325		56,194	23,027	0	0	31,472	0	10,741	65,240			-	0	1,319,933
		Woodmansterne Primary School Wyvil Primary School	2657 2664				26,801 30,438	30,723 25,064		57,524 55,502	11,514 23,027	0	0	28,017 72,154	0	9,890 58,975	49,421 154,157				0 0	2,201,567 2,824,435
		Primary Total (excluding middle	deemed)	0	0	o	1,351,190	725,070	0	2,076,260	1,105,303	183,668	135,266	2,338,493	229,414	972,379	4,964,523	C		0	0 0	99,774,470
		Primary Middle Deemed	1	I I					1	1 0			I	I	I		0		1		0	0
		Middle Deemed Primary Total					0	0	0	C	0	0	0	0	0	0	0	(0	0 0	0
																			1			
		Primary Total					1,351,190	725,070	0	2,076,260	1,105,303	183,668	135,266	2,338,493	229,414	972,379	4,964,523	C)	D	0	99,774,470
		running for SEN primary pupils v receipt of individually assigned re	WILLI DEIN III																			
		Secondary																				
		Archbishop Tenison's School Bishop Thomas Grant Catholic Seco	5403 r 5401			0	54,007 114,702	0	0	54,007 114,702	34,541 11,514	75,000	0	28,869 56,924		81,203 77,307	219,612 145,745		ļ	1	0 0	3,197,773 5,302,236
		Charles Edward Brooke School	4509			0	96,731	0	0	96,731	11,514	0	112,721	121,167		102,226	347,628				0	5,194,894
		Dunraven School	5402			0	118,851	0	0	118,851	11,514	0	67,633	115,881		137,694	332,721				0	7,160,328
		La Retraite Roman Catholic Girls' Sc Lilian Baylis Technology School	5400 4321			0	85,442 78,300	142,296	0	85,442 220,596	11,514 23,027	0	0	54,891 171,585		94,756 60,427	161,160 255,039		-	-	0 (5,008,627 4,191,774
		London Nautical School	5405			0	92,380	142,290	0	92,380	23,027	1,860	0	47,166		71,750	143,803				0 0	3,841,953
		Norwood School	4223			0	98,037	60,060	0	158,097	11,514	0	0	94,331		84,593	190,438				0 0	4,710,572
		St Martin in the Fields High School for	5404			0	91,904	0	0	91,904	11,514	0	0	78,474		73,366	163,353) 0	5,188,372
		Stockwell Park School The Elmgreen School	4322 4731			0	146,693 24,194	15,569 17,556		162,262 41,750	11,514 34,541	0	0	260,224 107,342		35,585	307,322 141,883			1	0	6,308,009 4,203,396
		Secondary Total (excluding midd	•	0	0	0	1,001,242	235,481		1,236,723	195,731	76,860	180,354	•	0	818,906	2,408,704	C		0	0 0	54,307,934
		Secondary Middle Deemed				0						<u> </u>	L	L			0				0	0
		Middle Deemed Secondary Total	1				0	0	0	C	0	0	0	0	0	0	0	(0	0	0
		Secondary Total					1,001,242	235,481	0	1,236,723	195,731	76,860	180,354	1,136,854	0	818,906	2,408,704	C		0	o 0	54,307,934
		runding for SEN secondary pupi	IS WILL SEIN III																			
		receint of individually assigned re-	ni samunse																			

NO ERRORS/WARNINGS

Add School

TABLE 3b: FUNDING PERIOD 3 (2010-11)

Children,	Schools and Families Financial D	Data Collec	tion						Та	ble 3b - Sch	nool level ii	nformation	<u>s</u>	Do not de this colur
Year	2010-11	LEA Name	Lambeth			LEA No.	208	Email Addr	ess	Tbrandle@I	ambeth.gov.u	uk	_ 8 ∄	₫ ∓
Contact	T Brandle	TEL.	020 7926 972	1		Version No.	1	Completion	Date	26 March 20	800		1	
	Table 3b		Place-led fund	ding										
	Special schools		Band 1	Band 2	Band 3	Outreach							(16) Total	(3) Total Place-led
Sorting column for		Unit value (£)	19039.5206	13750.7649	10577.5114	5288.755723							places	funding
Authorities own use	(1) School name	(2) DCSF number	Places	Places	Places	Places	Places	Places	Places	Places	Places	Places		£
			_											
	Elm Court School	7115		59	32								100	
	Lansdowne School The Livity School	7001 7194		56	69	10 10							135 80	1,553,572 1,385,654
	The Michael Tippett School	7194		0	0								80	1,385,654
	Turney Primary and Secondary Special Sc			70	85								165	
	Special Total		140	185	186	50	C	0	(0	0	0	560	7,429,115

Add School

TABLE 3b: FUNDING PERIOD 3 (2010-11)

Children, Schools and Families Financial Data Collect

Year	2010-11	LEA Name
Contact	T Brandle	TEL.

	able 3b		Pupil-led Fu	unding								
Sorting	Special schools		Nursery	KS1	KS2	KS3	KS4	Sixth Form	Teachers Pay Grant 50% Allocated on Pupil Numbers	Personalised Learning	Practical Learning Options	(4) Total Pupil-led
column for		Unit value (£)										funding
Authorities own use	(1) School name	(2) DCSF number	£	£	£	£	£	£	£	£	£	£
Eli	lm Court School	7115	0	0	0	73,281	56,082	6,055	21,740	12,179	2,928	172,266
La	ansdowne School	7001	0	0	0	102,906	75,360	8,074	29,914	17,102	3,935	237,291
Th	he Livity School	7194	4,714	24,802	48,347	0	0	0	12,500	4,537	0	94,899
Th	he Michael Tippett School	7195	0	0	0	48,334	26,288	44,406	19,108	8,033	1,373	147,543
Tυ	urney Primary and Secondary Special Sc	5950	0	28,935	56,807	43,657	45,567	30,277	32,949	12,307	2,379	252,878

Special Total

4,714 53,737 105,154 268,178 203,297 88,813 116,211 54,159 10,616 904,878

his column

	NO ERRORS/WARNINGS		Add Sch	nool											
	Bb: FUNDING PERIOD 3 (20° Schools and Families Financial D			not delete is column		Do not delete this column				Do not delete this column					Do not delete this column
Year	2010-11	LEA Name		Do no this		8 ≢				8 €					8 ‡
Contact	T Brandle	TEL.													
	Table 3b		AEN -Learnir associated w	•	AEN -Social	Need	Site-specifi	c factors (including pu	pil-led)	School-spe	cific factors	s (including	pupil led)	
	Special schools		EAL incl in (10)	(6) Total AEN - Learning needs associated	AEN based on EAL, Mobility and FSM (pupil- led)	(10) Total AEN -Social Need	Premises Floor Area	NNDR	Capital Management Support	(11) Total Site-specific factors (including	Lump Sum	Split Site	Free School Meals Taken	Teachers Pay Grant 50% Allocated on Actual	(12) Total School- specific factors (including
Sorting column for		Unit value (£)		with EAL						pupil-led)					pupil led)
Authorities own use	(1) School name	(2) DCSF number	£	£	£	£	£	£	£	£	£	£	£	£	£
	Elm Court School	7115		0	20,.00	26,180		(0	146,690	70,331	0	20,101	45,867	136,934
	Lansdowne School	7001		0	37,295	37,295		(0	63,991	35,166	0	19,110	25,206	79,482
	The Livity School	7194		0	34,611	34,611	90,297	(0	90,297	70,331	0	16,503	9,348	96,182
	The Michael Tippett School	7195		0	26,492	26,492		(0	95,277	70,331	0	10,978	05.050	81,309
	Turney Primary and Secondary Special So	5950		0	52,686	52,686	83,369	(0	83,369	35,166	0	27,979	35,350	98,495
	Special Total		0	0	177,264	177,264	479,623	(0	479,623	281,325	0	95,308	115,771	492,403

NO ERRORS/WARNINGS Add School Do not delete this column Do not delete this column Do not delete this column TABLE 3b: FUNDING PERIOD 3 (2010-11) Children, Schools and Families Financial Data Collect Year 2010-11 LEA Name TEL. Contact T Brandle Budget adjustments Table 3b Transitional Special schools (14) provision (15)(13)Minimum TOTAL Total budget Funding **BUDGET** Sorting Unit value (£) SHARE adjustments Guarantee column for Authorities (2) DCSF £ (1) School name £ £ £ own use number Elm Court School 7115 1,672,569 7001 Lansdowne School 1,971,631 The Livity School 7194 1,701,643 The Michael Tippett School 7195 0 1,736,276 Turney Primary and Secondary Special So 0 2,401,164 5950 Special Total 9,483,283

2010/2011 Section 52 Budget Statement

Table 4

Funding Factors Methodology

		ERIOD 3 20		ction				т	able 4: Funding Fact
									Tbrandle@lambeth.c
•		10-11		Lambeth		LEA No	208	Email Address	<u>.uk</u>
act	T Brandle		Tel.	020 7926 9721		Version No.	1	Completion Date	26/03/2008
	(1) Nurse	GEMENTS (2) Method of pupil o	Age group (131st Au	ndary Scho	(3) Band, Range or Level Weighting Ratios (8) 1.3 1.14 1.14 1.14 1.14 1.19 1 1.29 1.29 1.45 1.45 Re-takes (Year 12+)		(5) Total allocated through factor Nursery 1,869,798.63 Primary: 76,045,840.86 Secondary: 39,308,940.13 0.00 Secondary	(6) % of Nursery, Primary & Secondary budgets 1.19% 48.30% 24.97%	Pupil numbers (9
inancial ye Due to the Year 7)	ear. Clapham Par	al pupil number k Housing Pro	rs from the Diject some sci	hools' rolls wer	e appropriate: LASC to calculate the e protected with addition		Nursery:	0.00%	
n/a		Method an	d worked exa	ample(s) where	e appropriate:				
	OOL Place-Le	d Funding (Nu	rsery Classe	s) (11)					
		Nursery 3	3-4 year olds		345	2,138	Nursery: 737,449 Primary:	0.47%	
		Method an	d worked exa	ample(s) where	appropriate:		0	0.00%	
				n capacity of pl	aces at the school whe	ere Nursery			

KS 1 ALTERNATIVE FUNDING ROUTES FROM 1/9/03 (i.e. not by AWPU) (1	12)			
Class-based		Nursery: 0	0.00%	
Class-based		Primary:	0.00%	
		Nursery:		
Ghost funding		0 Primary:	0.00%	
Ghost funding		0	0.00%	
Method and worked example(s) where appropriate:				
wiethed and worked example(s) where appropriate.				
n/a				
Difference in funding for pupils educated additionally at F.E colleges, work based learning providers or other providers of more practical learning options				
Method and worked example(s) where appropriate:				
n/a				
FUNDING OF SIXTH FORM PUPILS FROM LEA FUNDS (13)				
"Top-up"		0	0.00%	
Торгар		0	0.0070	
		Secondary:		
Method and worked example(s) where appropriate:				
n/a				
OTHER PLACE-LED FUNDING TREATED AS PUPIL-LED such as in boarding units	and hostels (14)			
OTHER TENDED LEST ON SING THE MEDIA OF THE LEST SOCIAL IN SOCIAL IN SOCIAL IN SOCIAL IN SOCIAL IN SOCIAL IN SOCIAL IN SOCIAL IN SOCIAL IN SOCIAL IN SOCIAL IN SOCIAL IN SOCIAL IN SOCIAL IN SOCIETA IN SOCIAL	and nosicis (14)			
Teachers Pay Grant 5	0% Weighted pupil units	Nursery:		
Allocated on Pupil Numbers		38,737	0.00%	
Teachers Pay Grant 5	0% Weighted pupil units			
Allocated on Pupil Numbers		Primary:	4 (24)(2)	
Personalised Learning		2,540,158	1.61%	
Teachers Pay Grant 5t Allocated on Pupil Numbers	0% Weighted pupil units			
Personalised Learning Practical Learning	259.13 91.51	Secondary: 2,185,527	1.39%	
	31.31	2,100,521	1.0070	
Method and worked example(s) where appropriate: Fifty percent of the Teachers Pay Grant is allocated based on weighted January PLAS	SC pupil numbers.			
Personalised Learning Grant is allocated based on pupil numbers as at January PLAS	SC.			
Practical Learning Options Grant is allocated based on actual KS4 pupils as at Januar	ry PLASC.			
LSC GRANT ALLOCATION FUNDING SIXTH FORM PUPILS (15)				
FTE Pupils (LSC Funded)	804	4,479,833	2.85%	
The Full (Loo Full day)				
The Folia (Lee Funded)		Secondary:		
TTE T Opilo (EGG T dilided)		4,665,636		
Method and worked example(s) where appropriate:				
	eceived from the LSC			
Method and worked example(s) where appropriate: The Authority has funded schools with sixth forms in accordance with the allocation re				

AEN -Learning needs associated with EAL (16)				
			0	0.00%
			Nursery: 0	
			0 Primary:	0.00%
			0	0.00%
			Secondary:	
Method and worked example(s) w	vhere appropriate:			
n/a				
AEN Identified Special Educational Needs (pupil led) (17)				
SEN - pupils with or without statements (pupil-led) Named Pu	upil Individually Assigned R	esources (18)		
Nursery				
Nulsery	Statements	7,781.44	Nursery:	0.02%
Primary	Statements	7,701.44	38,907	0.0270
	Statements	7,781.44	Primary: 2,357,776	1.50%
Secondary	Statements with EBD	3,473.75	Secondary:	
	Statements without EBD	3,157.95	839,384	0.53%
SEN - pupils with or without statements (pupil-led) Other (19)				
Nursery				
	Non-Statemented SEN	12,979.00	Nursery: 64,895	0.04%
Primary				
	Prior Attainment Free School Meals	318.94 263.40	Primary:	2.38%
Secondary	1-166 Oction inleads	203.40	3,741,799	2.3076
	Prior Attainment	185.22	Secondary:	
	Free School Meals	264.26	1,641,051	1.04%

Method and worked example(s) where appropriate:

Nursery and Primary Schools receive an allocation based on the number of statements as recorded on the January PLASC/SLASC. Secondary Schools receive an allocation on the number of statements with and without behavioural difficulties in their statement as recorded on January PLASC.

Nursery Schools receive equal allocations for non statemented SEN Pupils.

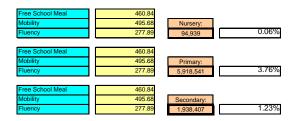
Primary Schools receive their non statemented SEN Allocation based on Proxy Indicators (FSM Eligibility Prior Attainment). Some Primary Schools also receive a separate allocation for pupils in Special Units attached to their schools.

Secondary Schools receive their non statemented SEN Allocation based on Proxy Indicators (FSM Eligibility Prior Attainment). Some Secondary Schools also receive a separate allocation for pupils in Special Units attached to their schools.

Resources (20) Nursery Primary 1.35% Secondary 0.05% Method and worked example(s) where appropriate: Primary Schools with Special Units with a designated special education need specialism attract additional funding calculated on places and pupils variables. Secondary Schools with Special Units with a designated special education need specialism attract additional funding calculated on places. SEN - pupils with or without statements (place-led treated as pupil-led) Other (21) Nursery 0.00% Primary 0.00% Secondary Method and worked example(s) where appropriate: AEN - Identified Special Educational Needs (not pupil led) (22) 0.10% 0.00% 0.00% Method and worked example(s) where appropriate: ursery Schools receive places funding for Outreach work AEN - Other Learning Needs (23) 0.00 0.00% 0.00 0.00% 0.00 0.00%

SEN - pupils with or without statements (place-led treated as pupil-led) Named Pupil Individually Assigned

AEN - Social Needs (24)



Method and worked example(s) where appropriate:

The Additional Education Needs budget is 5% of the ISB planned budget. The AEN budget is split 60% allocated to Free School Meals, 30% to Fluency in English and 10% to inward mobility. Unit values are obtained by dividing the available budgets by the unit values in all schools.

Site - Specific Factors (including pupil-led) (25)

Nursery			
	Premises	9.29	
	NNDR	Actuals	Nursery:
	Capital Management	30,000.00	53,045
Primary			
	Premises	9.29	
	NNDR	Actuals	Primary:
	Capital Management	30,000.00	2,076,260
Secondary			
	Premises	11.34	
	NNDR	Actuals	Secondary
	Capital Management	30,000.00	1,236,723

Method and worked example(s) where appropriate:

Available budget for floor area is allocated on actual internal floor area.

National Non Domestic Rate allocations are based on actuals.

Capital Management support is one-off sum available to eligible schools undertaking capital programmes

School-Specific Factors (including pupil led) (26)

Nursery			
,	Lump Sum	47,212.57	
	Small School Protection	1,787.37	
	Split Site	n/a	
	Free School Meals	2.02	
	Delegation of Paid Meals	n/a	Nursery:
	Teachers Pay Grant 50%	Actuals	302,036
Primary			
	Lump Sum	11,513.58	
	Small School Protection	1,787.37	
	Split Site	22,544.29	
	Free School Meals	2.02	
	Delegation of Paid Meals	0.52	Primary:
	Teachers Pay Grant 50%	Actuals	4,964,523
Secondary			
	Lump Sum	11,513.58	
	Curriculum Protection	1,859.86	
	Split Site	22,544.29	
	Free School Meals	2.14	
	Delegation of Paid Meals	n/a	Secondary:
	Teachers Pay Grant 50%	Actuals	2,408,704

Method and worked example(s) where appropriate:

Nursery Schools receive equal lump sums. Primary and Secondary schools receive an allocation on the pasis of points for planned size ranges.

Small schools allocations are made to nursery schools where the roll falls below 60 pupils. Primary schools receive an allocation when their roll (excluding Nursery roll) falls below 190 pupils, a ceiling of £40,000 applies.

Secondary Schools receive Curriculum Protection where their roll (excluding Sixth form pupils) falls below 570, a ceiling of £75,000 applies.

Split site allocations are determined on the bases of points by derived by ranges of distance and major oads between sites.

The Free School Meal Take up allocation is determined by mulitpliying the number of of meals taken on PLASC day by 190 by the unit value.


Primary Schools receive an allocation for paid school meals subsidy using the January PLASC.

Fifty percent of the Teachers Pay Grant is allocated as a percentage of actual payments for for 2005/06

BUDGET ADJUSTMENTS (27)	
TRANSITIONAL PROVISION (28)	
	Nursery:
	Primary:
	0 Secondary:
	0
Method and worked example(s) where appropriate:	
weated and worked example(s) where appropriate.	
n/a	
ABATEMENT OF Secondary (11-16) FUNDING arising from operation of the LEA's formula (29)	
	Secondary:
Method and worked example(s) where appropriate:	0
Metriod and worked example(s) where appropriate.	
n/a	
MINIMUM FUNDING GUARANTEE (30)	Numana
	Nursery: 0
	Primary:
	0 Secondary:
	0
Method and worked example(s) where appropriate:	
Some schools receive an additional top-up allocation in order to meet the Minimum Funding Guarantee	
level of funding.	
TOTAL FUNDS AVAILABLE TO MAINSTREAM SCHOOLS (31)	
, ,	Nursery:
	3,358,469 Primary:
	99,774,470
	Secondary: 54,307,934
Method and worked example(s) where appropriate:	,,,,,,,,,,,,,,,,,,,,,,,,,,,,,,,,,,,,,,,
n/a	

SPECIAL SCHOOLS (32)

PLACE-LED FUNDING (33)



19,039.52
13,750.76
10,577.51
5,288.76

Method and worked example(s) where appropriate:

Places in one or more bands are allocated based on approved designation and are allocated to each

Band 1: Pupils with severe cognitive delay, diagnosed with autistic spectrum disorders and other complex disabilities, profound and multiple learning difficulties, medical needs, rare chromosome syndromes and physical sensory needs.

Band 2: Pupils have a severe cognitive delay, are profoundly deaf, educationally blind or have profound sensory impairment

Band 3: Pupils with social and communication needs, including a diagnosis of autism, with a combination of special educational needs such as; hearing impairment, visual impairment and speech and language difficulty.

Band 4: Identifies pupils suitable for Outreach Services. Pupils working a key stage below age related expectations who may have; speech and language diffuculty, hearing or visual impairments, social and communication difficulty, specific learning difficulty needs

PUPIL-LED FUNDING (34)

Nursery	1,571.26
KS1	1,377.88
KS2	1,208.66
KS3	1,559.18
KS4	1,752.56
Sixth Form	2,018.47
Teachers Pay Grant 50% Allocated on Pupil numbers	Weighted pupil units
Personalised Learning	85.61
Personalised Learning	259.13
Practical Learning	91.51

Method and worked example(s) where appropriate:

The Authority uses actual pupil numbers from the January PLASC return to calculate weigheted key stage funding for the financial year.

Fifty percent of the Teachers Pay Grant is allocated based on weighted January PLASC pupil numbers.

Personalised Learning Grant is allocated based on pupil numbers as at January PLASC.

Practical Learning Options Grant is allocated based on actual KS4 pupils as at January PLASC.

AEN - LEARNING NEEDS ASSOCIATED WITH EAL (35)





Method and worked example(s) where appropriate:

AEN - SOCIAL NEED (36)

Free School Meal	461
Mobility	496
Fluency	278
•	•

Method and worked example(s) where appropriate:

The Additional Education Needs budget is 5% of the ISB planned budget. The AEN budget is split 60% allocated to Free School Meals, 30% to Fluency in English and 10% to inward mobility.

Unit values are obtained by dividing the available budgets by the unit values in all schools.

SITE - SPECIFIC FACTORS (Including pupil-led) (37)



33.47
Actuals
30,000.00

Special 479 623

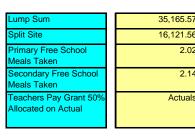
Method and worked example(s) where appropriate:

Available budget for floor area is allocated on actual internal floor area.

National Non Domestic Rate allocations are based on actuals.

Capital Management support is one-off sum available to eligible schools undertaking capital programmes exceeding £1.5M

SCHOOL - SPECIFIC FACTORS (Including pupil-led) (38)



Special 492,403

2.02 2.14

Actuals

Method and worked example(s) where appropriate:

Special schools receive an allocation on the basis of points for planned size range.

Split site allocations are determined on the bases of points by derived by ranges of distance and major roads between sites.

The Free School Meal Take up allocation is determined by mulitpliying the number of of meals taken on PLASC day by 190 by the unit value.

Fifty percent of the Teachers Pay Grant is allocated as a percentage of actual payments for for 2005/06.

BUDGET ADJUSTMENTS e.g transitional provision

Special

Method and worked example(s) where appropriate:

MINIMUM FUNDING GUARANTEE (40)

Special

Method and worked example(s) where appropriate:

Some schools receive an additional top-up allocation in order to meet the Minimum Funding Guarantee level of funding.

TOTAL FUNDS AVAILABLE TO SPECIAL SCHOOLS (41)

Special 9.483.283

TOTAL FUNDS AVAILABLE TO ALL SCHOOLS (42)

All Schools 166,924,156



PART B

Fair Funding The Resource Allocation Formula for Nursery, Primary, Secondary and Special Schools 2008/09 to 2010/11

FOREWORD

This booklet sets out the formula funding allocations for each nursery, primary, secondary and special school for the financial year 2008/09 to 2010/11. It also sets out how the total available for distribution was determined from the 2007/08 base, and how the increase has been distributed through the various formula factors.

SCHOOL FUNDING ARRANGEMENTS 2006-2008

On 12th November 2007 the new funding arrangements for schools applicable from April 2008 was announced by Jim Knight, the Minister of State for Schools and 14-19 Learning. These new arrangements build on the DCSF's vision for schools with the following key features: a continuation of the spend plus methodology for DSG distribution; a Minimum Funding Guarantee (MFG) dependent on average cost pressures, but with efficiency taken into account; further measures to broaden the membership of schools forums, particularly from early years and 14-19 stakeholders; a staged approach to the reform of early years funding; and additional funding for diplomas to be provided through a specific formula grant, with local discretion on how this funding is used to pay for provision.

The overall level of schools funding will increase by 4.3% in 2008/09, 4.7% in 2009/10 and 5.3% in 2010/11. This includes funding for key priorities as outlined by the DCSF: the personalisation of teaching and learning, support for all pupils to make good progress, the extension of the early years offer to parents, and extended children's services provided from schools.

From 2008, schools will receive budgets for the three years 2008/09 to 2010/11. School budgets on an academic year basis will not be introduced.

The Minimum Funding Guarantee for nursery, primary, secondary and special schools will operate in 2008/09. The calculation of the minimum funding guarantee will be consistent from 2008/09 to 2010/11 as follows:

Sector	2008-09
Nursery and Primary Schools	2.1%
Secondary Schools (excl. sixth forms)	2.1%
Special Schools	2.1%

The purpose of these arrangements is to guarantee the delivery of the government's commitment to increase spending on schools in every local authority area, to provide schools with the tools to take a strategic approach to their financial planning, to reduce bureaucracy, to ensure stability and to enable schools to focus on raising standards for all pupils.

Finally, I would like to thank all Headteachers who have contributed to the funding process for the new financial year. This includes the School Revenue Funding Working Group, Lambeth Schools Forum and other Headteachers who have contributed individually.

Phyllis Dunipace

Executive Director of Children and Young Peoples' Service

CONTENTS

- 1. Introduction and context
- 2. General Description
- 3. Minimum Funding Guarantee
- 4. Single Pupil Count
- 5. Planned Places
- 6. Teachers Pay Grant
- 7. Personalised Learning
- 8. Practical Learning Options
- 9. Premises
- 10. School Meals Delegated Budget
 - 10.1 Primary Schools
 - 10.2 Special Schools
 - 10.3 Secondary Schools
- 11. Free School Meals Take up
- 12. Adult Meals
- 13. Additional Educational Needs Register
 - 13.2 Free School Meals Eligibility
 - 13.3 Fluency in English
 - 13.4 Mobility
- 14. SEN Code of Practice School Action Plus, Statutory Assessment and Statement
- 15. National Non Domestic Rates (NNDR)
- 16. Lump Sums
- 17. Capital Management Support
- 18. Small Schools Protection (Primary)
- 19. Curriculum Protection (Secondary)
- 20. Split Sites
- 21. New or significantly reorganised schools and school closures
- 22. Contingency
- 23. Maternity
- 24. January PLASC

Appendix 1Bands of Learning Difficulty

Fair Funding in Lambeth The Resource Allocation Formula for Schools for 2008/09

1. INTRODUCTION AND CONTEXT

- 1.1 This document sets out the funding formula arrangements for Nursery, Primary, Secondary and Special schools. It should be read in conjunction with the revised Authority's Section 48 Scheme for Financing Schools, which will be available for reference at each school, at the Authority's offices and on the Lambeth website.
- 1.2 These funding formula arrangements build on the DCSF vision for schools as set out in the Five Year Strategy for Children and Learners and include:

The ring-fenced Dedicated Schools Grant (DSG):

This grant will be given by the DCSF to each local authority. The DSG is the Schools Budget which is divided into the Individual Schools Budget (ISB) and the Centrally Retained Items (CRI). The ISB covers expenditure on direct educational provision for pupils and is distributed to all maintained schools in the Borough via the funding formula. The CRI covers expenditure not spent by maintained schools – for example, spending on non-maintained special schools.

Multi year budgets for schools:

From April 2008, schools will receive three year budgets for the financial years 2008/09 to 2010/11. Schools will receive multi year budgets, enabling them to plan further ahead, to take better long term decisions, to use their budgets more efficiently and strategically over a three year period.

Standards Fund Grant and Specific Grants:

A list of the grants is available on the TeacherNet website. Some grants will remain separate because they are targeted at particular schools, or time-limited.

1.3 The MFG per pupil for all schools will operate over 2008/09 to 2010/11 taking into account the average cost pressures facing schools in those years but with efficiency taken into account. The calculation of the MFG has been amended from previous years. The MFG for 2008/09 has been set as follows:

Sector	2008-09
Nursery and Primary Schools	2.1%
Secondary Schools (excl. sixth forms)	2.1%
Special Schools	2.1%

These increases will be delivered through the Individual Schools Budget (ISB). In 2008/09 the Age Weighted Pupil Unit Funding for all sectors has been increased by a minimum of 4.6%. Unit values for small schools, split site, curriculum protection and lump sum have been inflated by 9% and floor area by 10% from 2007/08 values. The ceiling for Small Schools was held static at £40k and the ceiling for Curriculum Protection held constant at £75k. The funding for secondary school with sixth form pupils is in accordance with the Learning Skills Council (LSC) allocation as notified to both schools and the LA.

Teachers Pay Grant, Personalised Learning (including extended opportunities outside the school day at Key Stage 2 and 3) and Practical Learning Options at KS4 are included in the DSG for distribution through the funding formula.

Schools will also receive an increase in the per pupil amount of Standards Fund, Schools Standards Grant and funding from the Learning Skills Council (LSC) (where applicable) in line or in addition to the minimum guarantee.

Funding for Additional Educational Needs has once again been maintained at 5% of the total funding available and now includes the nursery sector.

- 1.4 The arrangement for the funding of maintained schools is set out in the School Standards and Framework Act 1998 (SSFA) Chapter IV as amended by the Education Act 2005 and all relevant regulations. All Local Authorities (LAs) are required to determine school budget shares to be allocated to schools each financial year by a resource allocation formula which must be developed following consultation with all governing bodies and headteachers. The formula used must be objective, measurable and predictable in effect, clearly expressed and simple to understand. Budget shares must be determined in advance of the financial year to which they apply.
- 1.5 The Fair Funding Resource Allocation Formula for Lambeth schools (nursery, primary, secondary and special) for 2008/09 has been developed throughout the year in consultation with the Schools Forum (SF), the School Revenue Funding Working Group (SRFWG) and in a consultation exercise with governing bodies and Headteachers during December 2007 January 2008. To further inform the 2008/09 funding review process, two twilight briefing sessions were held for Headteachers and Chairs of Governors. The formula will be used to determine the budget shares of all primary, secondary and special schools from 1 April 2008. The formula will continue to be reviewed annually in consultation with the Schools Forum and all schools will be consulted prior to any changes in 2009/08.

Pupil Referral Units are not classified as schools and therefore are also outside the scope of the Formula and Scheme. They are directly funded by Children & Young Peoples' Service.

2. GENERAL DESCRIPTION

- 2.1 The resource allocation formula is a method of dividing the available budget between schools by means of agreed rules and criteria, which are applied to relevant and objective factors. The overall sum is known as the Individual Schools Budget (ISB) and is broken down across a number of different allocation factors, each of which has its own specific allocation basis.
- 2.2 The DCSF prescribes that 75% of the amount delegated to schools by the Individual Schools Budget (ISB) be distributed through the pupil related factors. However, this authority has delegated 90% of funds via the pupil related factors in 2008/09.

The pupil-related factors applicable in calculating the percentage are:

- A Pupil/Place Element for nursery schools. (The place related factor is based on the maximum capacity of places for pupils at the school).
- The Age Weighted Pupil Unit (AWPU) which is age weighted at the various key stages for primary, secondary and special schools.
- The number of planned places for special schools.
- Additional educational needs and special educational needs.
- Earmarked formula funding allocated per pupil.

In addition to pupil-related and place-related funding, the SSFA as amended defined Regulations prescribe other factors that Authorities may include in a resource allocation formula. They must not make use of any factors other than those prescribed.

- 2.3 Schools receive funding via allocations under various formula headings (e.g. Additional Education Needs or Lump Sum). These separate allocations are added together to form the school's Budget Share. Generally, funds under each heading are allocated in accordance with a school's position relative to other schools. So, for example, a school which has 5% of the total Key Stage 2 pupils in the overall system will receive 5% of the funding allocated in relation to Key Stage 2 pupils. The usual mechanism for this is to calculate a 'unit value' (cash amount per pupil) under each formula factor by dividing the overall budget for the factor by the overall number of units (pupils). Each school's allocation is then determined by multiplying the overall unit value by the number of units at the school.
- 2.4 Unit values may change from year to year as a result of variations in either the budget or the number of relevant units to be funded. However, the formula is capable of maintaining the relative levels of funding for the constituent elements of some factors even where actual cash values may change. So, for example, in the absence of any policy changes the funding for pupils at Key Stage 1 relative to those at Key Stage 2 will be held constant through any change in budgets or pupil numbers. This is done by applying a 'weighting' to unit values to calculate allocations.
- 2.5 In a small number of cases (for example, NNDR rates) the Regulations permit the Authority to allocate funds on the basis of the actual or estimated costs falling on individual schools.
- 2.6 Data for the formula calculations are collected each year, partly through the DCSF PLASC data census each January and partly through other special returns. As each allocation can only be finally derived once complete data is available it is essential that all schools co-operate to ensure that deadlines for submission of data are met. Otherwise the calculation and issuing of budget shares is unavoidably delayed.
- 2.7 The remainder of this document sets out in detail the different factors in the formula and the way in which allocations are calculated under each factor. It also makes provision for contingency payments in exceptional circumstances.

3. MINIMUM FUNDING GUARANTEE (MFG)

3.1 The MFG has been calculated for the nursery, primary, secondary and special sectors in accordance with DCSF guidance and as per the DCSF minimum funding guarantee exemplifier, which can be found at on the Teachernet website: http://www.teachernet.gov.uk/ doc/12226/ACFC941.xls

4. SINGLE PUPIL COUNT FOR ALL SECTORS

4.1 Pupil numbers are determined on the basis of the returns made by schools for the purposes of the annual DCSF PLASC/SLASC data census each January. As part of the funding arrangements all local authorities have to use a single pupil count based on the return for the January immediately preceding the financial year for budget share calculations.

The budget share calculation for 2008/09 will therefore be based on the January 2008 pupil count. Pupils attending nursery classes and nursery schools for only one session each day are counted as 0.5 full time equivalent (FTE).

4.2 For resource allocation purposes, pupil numbers are grouped under the appropriate National Curriculum Key Stage (where applicable) and the relativities between the funding levels for each group are as follows:

Resourced Group	Weighting
Nursery classes	1.30
Key Stage 1	1.14
Key Stage 2	1.00
Key Stage 3	1.29
Key Stage 4	1.45
Special Sixth Form	1.67

4.3 Where pupils are placed for teaching purposes in a group other than the one in which pupils of their chronological age would normally be found, they are resourced at the level that applies to the teaching group. So, for example, a pupil transferring early to secondary school is funded at the Key Stage 3 level, whereas a 16-year old repeating a GCSE course by 'infilling' Year 11 classes, or who is one year behind his/her age group due to particular circumstances relevant to that pupil is resourced at Key Stage 4.

5. PLANNED PLACES

- 5.1 Planned places are the mechanism by which schools receive funding they require to enable them to discharge their duties. Planned places for 2008/09 at each Special school have been determined on the following basis.
 - The planned place of a special school has been linked to its current approved designation to ensure that schools admit pupils they are approved to admit (unless there are other relevant circumstances that have been agreed with the LA). Subsequently, each special school has received funding based on its banding allocation and its approved designation.
 - The actual number of planned places has been determined based upon the number of pupils on roll, known planned referral dates (e.g. 11+ transfer analysis of Section S322's) etc.
 - The Band weightings as illustrated below have been used in the funding formula to reflect the requirements in DES Circular 11/90 on the staffing ratios appropriate to support various learning difficulties. A description of the Bands of Learning Difficulty is given in Appendix 1.

Band	Weighting
Band 1	1.80
Band 2	1.30
Band 3	1.00
Band 4: Outreach	0.50

- Statutory outreach in support of pupils in mainstream schools is included as band 4 in the formula at a weighting of 0.5.
- Nursery schools receive "Nursery PPE Outreach" as an additional factor in their delegated budget. The funding for this factor is derived from the special schools PPE. This funding will enable nursery schools to support pupils with SEN during the transitional phase from nursery to primary school. This funding continues to promote the Authority's policy of early intervention and social inclusion in schools.

- 5.2 Special units attached to mainstream schools to provide for specific special educational needs (e.g. for pupils with autistic difficulties), or as specially designated resourced centre to support particular needs have been funded on the same basis as special schools in relation to the following factors:
 - the relevant value of the weighted bands for planned places and
 - special schools age weighted pupil funding for pupils.

6. TEACHERS PAY GRANT

- 6.1 From 2006/07 the teachers' pay grant has been included in each local authority's baseline for calculating the Dedicated Schools Grant (DSG) for distribution through the funding formula. In determining the amount of teachers pay grant to be transferred to the DSG, the DCSF has removed an element that relates to post-16 provision which has been transferred to the Learning Skills Council (LSC). The authority has retained £158,039 of this grant in 2008/09 for the Pupil Referral Units.
- 6.2 The DCSF concluded that local authorities can determine the approach of distributing this grant that best suits their needs in consultation with their Schools Forum. Following consultation with the Schools Forum and schools it was agreed that this grant would be distributed on the following basis:
 - 50% based on actual costs. The basis of the 50% actual costs allocation was calculated as the % of school actual costs based on payments through the cash summary relating to 2005/06 and
 - 50% based on roll numbers based on current January PLASC returns.

7. PERSONALISED LEARNING

7.1 In November 2005, the DCSF announced its priorities for personalised learning by earmarking additional funding within the DSG at KS2 and KS3.

For 2008/09 Lambeth has allocated £1,206,371 for KS2 and £1,215,517 for KS3 for personalised learning, which will be included in the overall DSG settlement.

Following consultation with schools and the schools forum it was agreed that this funding would be distributed through the formula on the following basis for 2008-11:

- KS2 is distributed through the current January PLASC for pupils aged 5 10 years.
- KS3 is distributed through the current January PLASC for pupils aged 11 13 years.

8. PRACTICAL LEARNING OPTIONS

- 8.1 In 2006 the DCSF also announced its intention to provide funding through the DSG for more practical learning options for pupils at Key Stage 4 to maintain their engagement for learning. The DCSF distributed this funding to all local authorities on the basis of pupil number aged 11-15. The funding for 2008/09 is £246,721.
- 8.2 Following consultation with schools and the schools forum it was agreed that this funding would be distributed through the formula on the following basis for 2008/09 to 2010/11:
 - Based on KS4 pupil numbers as at current January PLASC data.

9. PREMISES

- 9.1 Premises' funding for the nursery, primary, secondary and special schools sector has been allocated on the following basis:
 - Allocated on floor area. Floor areas are the same as those used in the relevant cleaning contracts, adjusted as necessary for any subsequent increases or decreases in accommodation. Any adjustments to floor area taken as at the budget setting date and no in year adjustments are made for increases or decreases to the floor area.
 - Special schools that have hydrotherapy pools receive a supplement of 1000 m² to their basic floor area in calculating their area-related funding under Section 7.1 above.

School	Unit Cost for Floor
Sector	Area 2008/09
Nursery/Primary	£7.89
Secondary	£9.63
Special	£28.44

 Schools have delegated responsibility for ensuring that they have insurance cover for buildings and contents which is as least as good as that which would be arranged by the LA.

10. SCHOOL MEALS DELEGATED BUDGET

10.1 **Primary Schools**

The budget for Foundation schools and those schools that opt to receive a delegated annual budget is based upon the actual take up of free and paid meals as at the DCSF PLASC data census count date in January.

The sum delegated for free meals is equivalent to the unit cost of meals provided under the Authority's meals contract. The unit cost for 2008/09 is £2.02.

The sum delegated for paid meals is equivalent to the net subsidy. The subsidy is the difference between the unit cost and the selling price. The selling price for a primary meal charged by the Authority in 2008/09 is to be £1.50. The net subsidy is 52p.

10.2 Special Schools

The budget for Foundation schools and those schools that opt to receive a delegated annual budget is based upon the actual take up of free and paid meals as at the DCSF PLASC data census count date in January.

The formula funding for special schools in relation to free school meals reflects the all age provision in special schools. Therefore the sum delegated for primary and secondary free meals is equivalent to the unit cost of meals provided under the Authority's meals contract. The unit cost for 2008/09 for a primary free meal is £2.02 and a secondary free meal is £2.14.

10.3 Secondary Schools

The budget delegated to secondary schools in 2008/09 to 2010/11 is based upon the actual take up of free and paid meals as at the DCSF PLASC data census count date in January.

The sum delegated for free meals is equivalent to the unit cost of meals provided under the Authority's meals contract. The unit cost for 2008/09 is £2.14.

There is no additional funding in respect of paid meals as this service is not subject to an LA subsidy.

11. FREE SCHOOL MEALS – TAKE UP

11.1 Those schools that do not receive an annual delegated budget receive an allocation based on the number of take up of free school meals as reported on the DCSF PLASC/SLASC data census count date in January. The unit value each year is determined in accordance with the unit cost of meals provided under the Authority's meals contract. Under the Authority's meals contract the sum recovered from schools will be equal to the sum delegated and recovered in full. The current arrangements for the administration of free school meals and the procedure for the recovery of the delegated sum will continue for 2008/09 to 2010/11.

12. ADULT MEALS

- 12.1 The cost of adult free meals is the responsibility of schools and funding for this item is included in the Age Weighted Pupils Unit (AWPU) of the formula.
- 12.2 As a general principle school staff are provided with a free meal when undertaking duties during the lunch period. These meals are provided at the discretion of the Headteacher. Some staff, such as Nursery Nurses, may be provided with free meals as a condition of contract.

13. ADDITIONAL EDUCATIONAL NEEDS (AEN) REGISTER

13.1 The Additional Educational Needs Register consists of the three indicators shown below and is funded at 5% of the ISB. This 5% is distributed via the formula to the three indicators within the register (as detailed below) on the following percentage basis as agreed with the SF and SRFWG:

Free School Meals – Eligibility	60%
Fluency in English	30%
Inward Mobility	10%

13.2 Free School Meals – Eligibility

Schools receive funding in relation to the number of pupils eligible for free school meals, as reported on DCSF PLASC data census count date in January. Free school meals are used nationally as a 'proxy' measure to distribute resources to address social and educational deprivation. The per school allocation is also intended to support pupils identified as being at Stages 1 and 2 of the Code of Practice of Special Needs. The unit value is determined each year in accordance with the available budget and the number of qualifying pupils.

13.3 Fluency in English

In 2008/09, schools will receive an allocation related to the number of pupils not fully fluent in English (Stages 1-3), as recorded in the Authority's annual Pupil Survey for 2007 (subject to any agreed moderation or updating). In January 2008 Schools were consulted on the distribution the AEN element based on Fluency (EAL) where

issues were raised on quality of the data and fluency assessment of pupils. Subsequently proposals were made for an equal weighting factor to be applied to all 3 Fluency stages and the proposals were ratified by the Schools Forum. Therefore the cash values allocated for pupils at each of the three stages in the attainment of English will be equal.

The relative funding levels for each Stage for 2008/09 to 2010/11 have equal weighting factor applied as follows:

Stage	Weighting
Stage 1	1.0
Stage 2	1.0
Stage 3	1.0

13.4 **Mobility**

Schools receive an allocation related to the numbers of inwardly mobile pupils who joined the school other than at the start of the school year. Data used is per information submitted by schools to the Research and Information Unit for the previous academic year. For the 2008/09 budget Inward Mobility data for the 2007/07 academic year has been utilised. The unit value is determined each year in accordance with the available budget and the number of qualifying pupils.

14. SEN CODE OF PRACTICE – STATEMENTS BUDGET AND DIRECT AND PROXY INDICATORS FOR NON STATEMENTED BUDGET

The nursery, primary and secondary sectors receive funds, which reflect the different needs within each sector.

Funding to meet the needs of mainstream pupils with special educational needs (i.e. under Statutory Assessment or holding a signed Statement of SEN) will be given to schools in 2 ways: through delegated funding (direct to schools through their ISB) and devolved funding (through payments to schools by the LA).

The total available budget for SEN delegation will be split between the primary and secondary sectors to reflect the different needs within each sector as follows:

- 68.5% of the budget distributed to the primary sector
- 31.5% of the budget distributed to the secondary sector.

The SEN Budget for each sector is applied to fund the statements and the remaining budget funds the SEN Non Statemented Budget.

14.1.1 Delegated funding for SEN statements:

Delegated funding for <u>nursery</u> and <u>primary</u> school statements:

Funding to meet the needs of nursery and primary pupils with statements of SEN will be delegated to primary schools through the Fair Funding Formula based on:

•	Statements at PLASC	Calculated	at	15	hours	per
		statement				

Delegated funding for secondary school statements:

To protect funding available to secondary schools for statements of SEN issued before 1st April 2003, funding to meet the specific provision outlined in these has

continued to be delegated to secondary schools. However this transitional arrangement (TA) will cease after the 2008/09 budget.

TA (LSA) equivalent hours for the financial year:

The funding to meet the needs of secondary pupils with statements will be delegated to secondary schools through the Fair Funding Formula based on the following factors:

TA (LSA) hours	As above the unit value per hour	
, ,	is supplied by SEN Finance.	

In 2008/09 the remaining earmarked SEN Statemented budget has then allocated as follows:

•	SEN (with 'Emotional Behavioural Difficulties') Statement (stage 5)	26.5% of the secondary delegated budget
•	SEN – (without 'Emotional Behavioural Difficulties') Statement (stage 5)	73.5% of the secondary delegated budget

14.1.2 Non Statemented SEN funding:

In January 2007, Schools were consulted on the distribution of non-statemented SEN using proxy factors and the proposals were ratified by the Schools Forum. Accordingly the subsequent budgets shall be formulated using prior attainment and free school meals to fund non-statemented SEN.

In order to minimize undue turbulence, the change will be phased in over 3 years. Consequently in 2007-08 only 25% of the loss or gain was be passed on to schools, rising to 50% in 2008-09 and thereafter to 100% in 2009-10. Nursery Schools, who were consulted separately, opted to move 100% to a new non statemented budget allocation in 2007/08. The non statemented budget for primary and secondary schools is therefore calculated 100% under the direct and 100% under the indirect methods, the relevant percentage from each year's calculation is then allocated to the school. In 2008/ 09 a schools allocation is therefore 50% of the direct indicators allocation and 50% of the proxy indicators allocation.

Nurseries Non Statemented Budget Allocation:

Nursery schools notional SEN Budget Allocation is divided between all Nursery Schools so they receive equal allocations.

Primary Non Statemented Budget Allocation

Direct Indicators:

The overall non statemented budget allocation is divided as per the below table. The budget pots (10:30:60) are then divided by the unit values or total number of pupils in that category to obtain a unit value.

Pupil Mobility	10% of the primary delegated	
,	budget	

 School Action Plus (with ' Behaviour, Emotional and Specific Difficulties') 	30% of the primary delegated budget
 School Action Plus (without Behaviour, Emotional and Specific Difficulties') 	60% of the primary delegated budget

Indirect Indicators:

The overall non statemented budget allocation is divided as per the table below. The budget pots (50:50) are then divided by the unit values or total number of pupils in that category to obtain a unit value.

The prior attainment units are number of pupils not reaching KS1 level 2 in each of writing, reading, or maths in the previous years' PLASC year 3, 4 and 5 cohorts. For 2008/09 PLASC 2007 data is utilised. The number of pupils "not achieving" includes; pupils who took the tests and did not achieve the level; pupils who did not take the test due to absence and pupils who were not in the education system when the tests took place. Pupils are counted as having achieved if they have attained Level 2 at Key Stage 1, including those attaining Level 2c.

Prior Attainment	50% of the primary delegated budget
Free School Meal Eligibility	50% of the primary delegated budget

Secondary Non Statemented Budget Allocation

Direct Indicators:

The overall non statemented budget allocation is divided as per the below table. The budget pots (10:45:45) are then divided by the unit values or total number of pupils in that category to obtain a unit value.

•	Pupil Mobility	10% of the secondary delegated budget
•	SEN (with 'Emotional Behavioural Difficulties') School Action Plus Statement (stage 5)	45% of the secondary delegated budget
•	SEN – (without 'Emotional Behavioural Difficulties') School Action Plus Statement (stage 5)	45% of the secondary delegated budget

Indirect Indicators:

The overall non statemented budget allocation is divided as per the below table. The budget pots (50:50) are then divided by the unit values or total number of pupils in that category to obtain a unit value.

The prior attainment units are number of pupils not achieving KS2 Level 4 in each of English, Maths and Science in the previous years' PLASC Year 7, 8 & 9 cohorts. For 2008/09 PLASC 2007 data is utilised.

The number of pupils "not achieving" includes; pupils who took the tests and did not achieve the level; pupils who did not take the test due to absence and pupils who

were not in the education system when the tests took place. Pupils are counted as having achieved if they have attained Level 4 at Key Stage 2.

Prior Attainment	50% of the primary delegated budget
Free School Meal Eligibility	50% of the primary delegated budget

14.2 Devolved Funding

Lambeth CYPS will retain an element of resources to provide schools with funding for support written into Statements of SEN where:

- The statement is for Lambeth resident pupils whose prime need has been classed as a "low incident need".
- The statement is the financial responsibility of another Local Authority and the allocated resources exceed the "high incident need" threshold.

In both cases, it is expected that resources delegated to mainstream schools will provide up to 15 hours cash equivalent LSA per statement i.e. high incident. Schools may choose to provide over or under this level, as they feel appropriate to meet the needs of the child.

15. NATIONAL NON-DOMESTIC RATES (NNDR)

15.1 Schools receive an allocation related to their estimated liability for NNDR. The NNDR allocation is calculated by multiplying the rateable value of the school property by the appropriate years 'multiplier' as supplied by Revenue Services (Revenue Services are responsible for Business Rates and Council Tax). This is the same calculation used to calculate the actual rate demand value. The amounts allocated will not subsequently be adjusted in the light of actual rate demands unless there have been material errors of fact or calculation (material being defined as a difference greater that 2% between the estimate and the actual).

16. LUMP SUMS

16.1 Nursery, primary, secondary and special schools receive a lump sum allocation as a 'core' element of funding. Since fixed costs are a proportionately greater burden on the budget of a small school, those in the lower size ranges receive a higher lump sum than larger schools. Allocations are determined on the basis of points score related to *planned size* (excluding nursery classes and sixth form pupils), as follows:

School type	Roll range	Score
Primary schools	Below 350	2 points
Primary schools	350 or more	1 point
Secondary schools	Below 520	3 points
Secondary schools	520 to 679	2 points
Secondary schools	680 or more	1 point
Special schools	Below 50 places	3 points
Special schools	50 to 99 places	2 points
Special schools	100 or more places	1 Point

- 16.2 Nursery Schools allocation for lump sum is equal between schools. Therefore the total available nursery lump sum budget is divided by the total number of nursery schools.
- 16.3 Primary Schools with attached Special Units continue to receive one additional lump sum point. Unit values are inflated in line with the available budget and the number of points scored.

17 CAPITAL MANAGEMENT SUPPORT

- 17.1 There will be a financial management support sum of money available to eligible schools undergoing major capital projects exceeding £1.5 million. This is intended to contribute to the increased senior management staff costs incurred by schools during the project.
- 17.2 This is payable as a single "one-off" payment and is included in the eligible schools budget share allocation. However, the Capital Management Support funding is excluded from the Minimum Funding Guarantee calculation.

18 SMALL SCHOOLS PROTECTION (NURSERY PRIMARY)

- 18.1 The funds allocated through the main formula elements are intended to provide for schools in the normal planned size range of one to three forms of entry. However, schools which fall significantly below this size range are likely to have difficulty in sustaining the full curriculum without additional financial support. Primary schools whose roll (excluding nursery classes) is below 190 pupils receive a supplementary allocation related to the difference between their roll total and 190. In the nursery sector this is less than 60 pupils.
- 18.2 Support in the primary sector is limited to a maximum of £40,000 per school

19. CURRICULUM PROTECTION (SECONDARY)

- 19.1 The funds allocated through the main formula elements are intended to provide for schools in the normal planned size range of four to six forms of entry. However, schools that fall significantly below this size range are likely to have difficulty in sustaining the full curriculum without additional financial support. Secondary schools whose roll (excluding sixth form) is below 570 pupils receive a supplementary allocation related to the difference between their roll total and 570.
- 19.2 Support is limited to a maximum of £75,000 per school.

20. SPLIT SITES

- 20.1 Schools whose accommodation is on two or more sites separated by a main road and necessitating movement between sites of staff and/or pupils during the school day receive a supplementary allocation related to a points score.
- 20.2 Points scores for 2008/09 are as follows:

Primary school	
on two sites less than 1/4 mile apart	1 point
Primary school	
on two sites more than 1/4 mile apart	3 points
Secondary school	
on two sites less than 1/4 mile apart	3 points
Secondary school	
on two sites more than 1/4 mile apart	5 points

21. NEW OR SIGNIFICANTLY REORGANISED SCHOOLS AND SCHOOL CLOSURES

- 21.1 When a new or significantly reorganised school is opened, pupil numbers for the first two full financial years of operation will be based on an estimate by the Authority in consultation with the school, rather than on actual DCSF PLASC data census totals. The budget shares for these years will not be redetermined downwards if actual numbers do not match the estimate.
- 21.2 Where a school phases in new cohorts, each new cohort will be funded on planned places until PLASC data is available
- 21.3 Schools have been funded on the basis of those open at 1 April 2006. Where a school closes during the financial year, the budget share will be reduced pro rata to the number of months of operation. Details will be provided directly to the schools concerned

22. CONTINGENCY

22.1 The Authority may make a supplementary payment in respect of expenditure at a school if, in the opinion of the Executive Director of Children & Young Peoples' Service, it is expenditure without which the education of pupils at the school would be seriously impaired and which because of both its size and unexpectedness it would not be reasonable to expect the governing body to meet from the school's budget share.

23. MATERNITY

- 23.1 Maternity provision in 2008/09 to 2010/11 will be subsided from the DSG.
- 23.2 Maternity claims will continue to be processed by Human Resources and Schools Finance. Schools are required to submit claims by the end of January. In the event that the maternity budget is over subscribed then all claims will be paid on a pro-rata basis. Schools will have to plan to meet any shortfall for maternity payments from within their delegated budget.

24. JANUARY PLASC

24.1 Schools are required to give access to any and all records in relation to school resourcing including January PLASC for verification as requested by the Authority.

BANDS OF LEARNING DIFFICULTY

Band 1

- Pupils with intensive complex needs.
- Pupils with severe cognitive delay.
- Pupils with profound and multiple learning difficulties.
- Pupils with medical needs such as epilepsy, gastrostomy, trachiostemy, rare chromosome syndromes and physical sensory needs.
- Pupils diagnosed with autistic spectrum disorders and other complex disabilities.

Band 2

Pupils have a combination of needs within the categories below:

- Non ambulant young people with complex needs
- · Pupils with no communication skills
- · Pupils who have one or more profound sensory impairments; profoundly deaf or educationally blind
- Pupils with SEBD resulting in physically challenging behaviour which prevents their access to the curriculum

Band 3

Pupils with a combination of special educational needs, which may include:

- a cognitive need
- those working a key stage below age related expectations
- speech and language
- hearing impairment
- visual impairment
- social and communication needs
- medical needs

Band 4

Outreach services will facilitate a young person attending a mainstream school, a special school, project or other setting for at least one session per week if appropriate. This promotes community inclusion

Pupils working a key stage below age related expectations who may have one of the following needs:

- speech and language needs
- social and communication
- hearing impairment
- visual impairment
- specific learning difficulty
- medical needs (e.g. Ducheyne)
- SEBD

PART C



Section 48 Scheme for Financing Schools 2008-2011

LAMBETH SCHOOLS FINANCE

L.B.LAMBETH SCHEME FOR FINANCING SCHOOLS

Foreword

Lambeth Council is committed to working in partnership with schools, parents, the community and other stakeholders to raise the standards of educational achievement. This scheme for the Financing of Schools contributes to the objective by setting out the framework for resourcing of schools and the Council. The scheme, and the associated Funding Formula, have been compiled in conjunction with school governors, headteachers and other interested parties and has been the subject of a consultation process. The scheme and formula are based on the following principles:

The Council recognises that each school is a self-managing organisation working within a policy framework set by the government and the Council. Our aim is to raise standards of achievement, not to control day to day management and activity within schools.

The Council takes into account the social and economic factors presented by the nature of Lambeth as an inner city borough with a multi-ethnic population in determining its approach to school improvement and the planning and resourcing of the education service.

The Council intends to concentrate on the following educational functions:

- Strategic management and planning of the service and the provision of school places.
- Supporting school improvement as exemplified in the Education Development Plan.
- Monitoring and evaluating the performance of schools.
- Intervening and supporting schools where schools are not meeting the educational needs of their pupils.
- Addressing issues of social exclusion.
- Providing opportunities for learning including pre school (under fives), youth service, supplementary schools and holiday activities.

The Council will deliver its core functions at a level that aims to achieve best value and to maximise resources available to schools.

Where appropriate the Council will seek to enable other agencies to provide services to schools. The Council will offer support services to schools where these can demonstrate that they add value and are delivered in a cost-effective manner.

L.B.LAMBETH SCHEME FOR FINANCING SCHOOLS

LIST OF CONTENTS

1. INTRODUCTION

- 1.1. The funding framework
- 1.2. The role of the scheme
- 1.3. Application of the scheme to the Authority and maintained schools
- 1.4. Publication of the scheme
- 1.5. Revision of the scheme
- **1.6.** Delegation of powers to the headteacher
- 1.7. Maintenance of Schools

2. FINANCIAL CONTROLS

- 2.1 Application of financial controls to schools
 - 2.1.2 Provision of financial information and reports
 - 2.1.3 Payment of salaries
 - 2.1.4 Control of assets
 - 2.1.5 Accounting policies (including year-end procedures)
 - 2.1.6 Writing off of debts
- 2.2 Basis of accounting
- 2.3 Submission of budget plans
 - 2.3.1 Submission of Financial Forecasts
- 2.4 Best value
- 2.5 Virement
- 2.6 Audit: General
- 2.7 Separate external audits
- 2.8 Audit of voluntary and private funds
- 2.9 Register of business interests
- 2.10 Purchasing, tendering and contracting requirements
- 2.11 Application of contracts to schools
- 2.12 Central funds and earmarking
- 2.13 Spending for the purposes of the school
- 2.14 Capital spending from budget shares
- 2.15 Financial Management Standard

3. INSTALMENTS OF BUDGET SHARE; BANKING ARRANGEMENTS

- 3.1 Frequency of installments
- 3.2 Proportion of budget share payable at each installment
- 3.3 Interest claw back
 - 3.3.1 Interest on late budget share payments
- 3.4 Budget shares for closing schools
- 3.5 Bank and building society accounts
 - 3.5.1 Restrictions on accounts
- 3.6 Borrowing by schools
- 3.7 Credit Cards
- 3.8 Other provisions

4. THE TREATMENT OF SURPLUSES AND DEFICIT BALANCES ARISING IN RELATION TO BUDGET SHARES

- 4.1 Right to carry forward surplus balances
- 4.2 Controls on surplus balances
- 4.3 Interest on surplus balances
- 4.4 Obligation to carry forward deficit balances
- 4.5 Planning for deficit balances
- 4.6 Charging of interest on deficit balances
- 4.7 Writing off deficits
- 4.8 Balances of closing and amalgamating schools
- 4.9 Licensed deficits
- 4.10 GM schools' balances

5. INCOME

- 5.1 Income from lettings
- 5.2 Income from fees and charges
- 5.3 Income from fund raising activities
- 5.4 Income from the sale of assets
- 5.5 Administrative procedures for the collection of income
- 5.6 Purposes for which income may be used

6. THE CHARGING OF SCHOOL BUDGET SHARES

- 6.1 General provision
 - 6.1.2 Charging of salaries at actual costs
- 6.2 Circumstances in which charges may be made
- 6.3 General Teaching Council

7. TAXATION

- 7.1 Value Added Tax
- 7.2 CITS
- 7.3 P11D

8. THE PROVISION OF SERVICES AND FACILITIES BY THE AUTHORITY

- 8.1 Provision of services from centrally retained budgets
- 8.2 Provision of services bought back from the Authority using delegated budgets
 - 8.2.1 Packaging
- 8.3 Service level agreements
- 8.4 Teachers Pensions

9. PFI/PPP CLAUSES

9.1 PFI/PPP Regulations

10. INSURANCE

10.1 Insurance cover

11. MISCELLANEOUS

- 11.1 Right of access to information
- 11.2 Liability of governors
- 11.3 Governors expenses
- 11.4 Responsibility for legal costs
- 11.5 Health and Safety
- 11.6 Right of attendance for Chief Finance Officer
- 11.7 Delegation to new schools
- 11.8 Optional Delegated Funding
- 11.9 Special Educational Needs
- 11.10 Interest on Late Payments
- 11.11 'Whistle Blowing'
- 11.12 Child Protection
- 11.13 School Meals
- 11.14 Statutory Requirements

12. GM AND GM SPECIAL SCHOOLS

12.1 Balances of schools which were formerly GM and GM Special Schools

13. RESPONSIBILITY FOR REPAIRS AND MAINTENANCE

14. COMMUNITY FACILITIES

- 14.1 Introduction
- 14.2 Consultation with the Authority
- 14.3 Funding Agreements
- 14.4 Other prohibitions, restrictions and limitations
- 14.5 Supply of Financial Information
- 14.6 Audit
- 14.7 Treatment of Income
- 14.8 Health and Safety Matters
- 14.9 Insurance
- 14.10 Tax
- 14.11 Banking

ANNEX A: RESPONSIBILITY FOR REPAIRS AND MAINTENANCE

ANNEX B: PRINCIPLES OF BEST VALUE

ANNEX C: PAYMENT TO SCHOOLS PURCHASING / NOT PURCHASING THE

COUNCIL'S PAYROLL SERVICE

ANNEX D: APPLICATION OF SCHEMES FOR FINANCING SCHOOLS TO THE

COMMUNITY FACILITIES POWER

ANNEX E: LIST OF SCHOOLS WHICH THE AUTHORITY WILL BE

MAINTAINING

L.B.LAMBETH SCHEME FOR FINANCING SCHOOLS

SECTION 1: INTRODUCTION

1.1 The Funding Framework Main Features

The funding framework which replaces Local Management of Schools is based on the legislative provisions in sections 45-53 of the School Standards and Framework Act 1998.

Under this legislation, local authorities determine for themselves the size of their Schools Budget and Local Authority Budget – although at a minimum a local authority must appropriate all of its Dedicated Schools Grant to their Schools Budget. The categories of expenditure which fall within the two budgets are prescribed under regulations made by the Secretary of State, but included within the two, taken together, is all expenditure, direct and indirect, on an authority's maintained schools except for capital and certain miscellaneous items. Local authorities may centrally retain funding in the Schools Budget for purposes defined in regulations made by the Secretary of State under s.45A of the Act. The amounts to be retained centrally are decided by the authority, subject to any limits or conditions (including gaining the approval of their School Forum or the Secretary of State in certain instances) as prescribed by the Secretary of State. The balance of the Schools Budget left after deduction of centrally retained funds is termed the Individual Schools Budget (ISB). Expenditure items in the local authority's budget must be retained centrally (although earmarked allocations may be made to schools).

Local authorities must distribute the ISB amongst their maintained schools using a formula which accords with regulations made by the Secretary of State, and enables the calculation of a budget share for each maintained school. This budget share is then delegated to the governing body of the school concerned, unless the school is a new school which has not yet received a delegated budget, or the right to a delegated budget has been suspended in accordance with s.51 of the Act. The financial controls within which delegation works are set out in a scheme made by the local authority in accordance with s.48 of the Act and approved by the Secretary of State. All revisions to the scheme must also be approved by the Secretary of State, who has power to modify schemes or impose one.

Subject to provisions of the scheme, governing bodies of schools may spend budget shares for the purposes of their school. They may also spend budget shares on any additional purposes prescribed by the Secretary of State in regulations made under s.50.

The Authority may suspend a school's right to a delegated budget if the provisions of the school financing scheme (or rules applied by the scheme) have been substantially or persistently breached, or if the budget share has not been managed satisfactorily. There is a right of appeal to the Secretary of State. A school's right to a delegated budget share may also be suspended for other reasons (s.17 of the SSAF Act 1998) but in that case there is no right of appeal.

The Authority is obliged to publish each year a statement setting out details of its planned Schools Budget and Local Authority Budget, showing the amounts to be centrally retained, the budget share for each school, the formula used to calculate those budget shares, and the detailed calculation for each school. After each financial

year the authority must publish a statement showing out-turn expenditure at both central level and for each school, and the balances held in respect of each school.

The detailed publication requirements for financial statements are set out in regulations, but each school must receive a copy of the scheme and any amendment, and each year's budget and out-turn statements so far as they relate to that school or central expenditure.

Regulations also require the authority to publish their scheme and any amendments to it in a manner they determine.

1.2 The Role of the Scheme

This scheme sets out the financial relationship between the Authority and the maintained schools that it funds. It contains requirements relating to financial management and associated issues, which are binding on both the Authority and on the schools.

1.2.1 Application of the Scheme to the Authority and Maintained Schools

This scheme applies to all community, nursery, voluntary, foundation, community special and foundation special schools in the area of the Authority. Annex E lists school maintained by The Authority.

Pupil Referral Units are not maintained schools within the meaning of S20 of the Act and are not covered by this scheme.

1.3 Publication of the Scheme

A copy of the scheme will be supplied to the governing body and the headteacher of each school covered by the scheme and will be placed on a publicly accessible website, and any approved revisions will be notified to each such school.

1.4 Revision of the Scheme

Any proposed revisions to the scheme will be the subject of consultation with all schools and will require approval by the Secretary of State.

1.5 Delegation of Powers to the Headteacher

Each Governing body is required to consider the extent to which it wishes to delegate its financial powers to the headteacher and to record its decision (and any revisions) in the minutes of the governing body. This should include the responsibilities of the headteacher and governing body in respect of the annual budget plan. However, the first formal budget plan of each financial year must be approved by the governing body or by a committee of the governing body. The Authority considers that it would be appropriate to review the level of delegation as part of the approval process for the annual budget.

1.6 Maintenance of Schools

The Authority is responsible for maintaining the schools covered by the scheme, and this includes the duty of defraying all the expenses of maintaining them (except in the case of a voluntary school where some of the expenses are, by statute, payable by the

governing body). Part of the way an authority maintains schools is through the funding system put in place under sections 45 to 53 of the Act ¹ .

¹ The School Standards and Framework Act 1998.

SECTION 2: FINANCIAL REQUIREMENTS: AUDIT

2.1.1 Application of Financial Controls to Schools

In managing their delegated budgets schools must abide by the Authority's requirements on financial controls and monitoring. Certain of these are directly referred to in this scheme while others are included in the School Financial Procedures Manual.

2.1.2 Provision of Financial Information and Reports

Schools are required to provide the Authority with details of expected and actual expenditure and income, in a form and at times determined by the Authority, consistent with ensuring that the local authority's role in ensuring proper use of public funds is achieved. Information will normally be required on a quarterly basis. However, if, in the view of the Authority, a school's financial position and/or its financial systems are weak, or the school is in its first year of operation, submission of information on a monthly basis may be required. The Executive Director, Children and Young People's Service or his/her nominated representative will inform such schools in writing of this requirement.

All schools may submit information for reimbursement of VAT on a monthly basis. (See Section 7).

2.1.3 Payment of Salaries

The procedures for these will vary according to the choices schools make about the buying back of the authority's payroll service. The procedures which, apply to the different choices made by schools are as follows:

- For schools that choose to purchase the Council's payroll service payments will be made monthly to employees on the 15th of each month (or on the last working day before the 15th where this falls either on a Saturday, Sunday or Public Holiday).
- For schools that purchase a payroll service from an external provider, or provide their own payroll service the arrangements are for schools to determine.
 The Authority will make transfers of funds on or before the 13th of each month.

2.1.4 Control of Assets

Each school must maintain an inventory of its moveable non-capital assets and setting out the basic authorisation procedures for disposal of assets.

The format of the required inventory and the basic authorisation procedures for disposal of assets worth £1,000 or more are as set out in the School Financial Procedures Manual.

2.1.5 Accounting Policies (including year-end procedures)

Schools must abide by procedures issued by the authority in relation to accounting policies and year-end procedures and as outlined in the School Financial Procedures Manual. Schools must comply with the accounting timetable. Circumstances,

which prevent a school from achieving this must be notified to the Authority in writing prior to the timetable deadline.

2.1.6 Writing off of debts

Governing bodies are only authorised to write off debts up to £250. In the case of larger debts the school must consult with the Authority's Chief Finance Officer through the Executive Director, Children and Young People's Service or his/her nominated representative.

2.2 Basis of accounting

Reports and accounts furnished to the Authority must be on an accruals basis and in line with UK Generally Accepted Accounting Practice (GAAP).

2.3 Submission of budget plans

Each school is required to submit a final budget plan, approved by the governing body to the Authority by the 1st of June each year. The budget plan should take full account of the estimated surplus or deficit as at the previous 31st March.

The budget plan must show the school's intentions for expenditure in the current financial year and the assumptions underpinning the budget plan.

The format of the budget plan shall be as set out in the Authority's annual Budget Preparation Pack, which, is distributed to schools each January.

The school's formal annual budget plan must be approved by the governing body or a committee of the governing body.

The authority may also require the submission of revised plans where the authority deems it necessary. Such revised plans shall not be required at intervals of less than three months. Revised plans will be required where it is evident that the original approved budget plan is no longer sustainable. The Authority will supply schools with all income and expenditure data which, it holds and which is necessary to efficient planning by schools.

2.3.1 Submission of Financial Forecasts

The authority may require schools to submit a financial forecast covering each year of a multi-year period for which schools have been notified of budget shares beyond the current year.

LAs should consider the extent to which such forecasts may be used for more than just confirming schools are undertaking effective financial planning or not. For instance: they could be used as evidence to support the LA's responsibility for declaring their schools' adherence to the Financial Management Standard in Schools and/or used in support of the LA's balance control mechanism. However, the requirement to submit a financial forecast should not place undue burdens on schools and should be proportionate to need. In requesting such forecasts LAs should state the purposes for which they intend to use this forecast: such a forecast may be used in conjunction with a LA's balance control mechanism.

2.4 Best value

Given the very high proportion of local authority spending which flows through delegated budgets the government considers it is desirable that schools should demonstrate that they are following best value principles in their expenditure. To meet this intention, when submitting the annual budget plan, the governing body of each school shall submit a statement setting out what steps it will be taking in the course of the year to ensure that expenditure, particularly in respect of large service contracts, will reflect the principles of the best value regime. To assist schools in doing this the principles of 'best value' are set out in Annex B.

2.5 Virement

Schools are free to vire between budget heads in the expenditure of their budget shares but governors are advised to establish criteria for virements and financial limits above which the approval of the governors is required.

2.6 Audit: General

Schools are required to co-operate both with auditors employed by the Authority (internal audit) and auditors appointed by the Audit Commission to audit the local authority itself (external audit). Schools are required to give access to any and all records as requested by the auditors.

With regard to internal audit, all schools fall within the audit regime determined by the Authority. Price Waterhouse Coopers (PWC) largely carry out the Council's internal audit function under contract. PWC carry out school audits on a cyclical basis.

In relation to external audit all schools come within the Authority external audit regime as determined by the Audit Commission.

2.7 Separate External Audits

In instances where a school wishes to seek an additional source of assurance at its own expense, a governing body is permitted to spend funds from its budget share to obtain external audit certification of its accounts, separate from any local authority internal or external audit process. Where a school chooses to seek such an additional audit it does not remove the requirement that the school must also cooperate with the Authority's internal and external auditors. There is no expectation by the Secretary of State that routine annual external audit at school level of budget share expenditure should be a usual feature of the funding system; merely that schools should not be prevented from seeking an additional source of assurance at their own expense.

2.8 Audit of Voluntary and Private Funds

In addition to the normal internal and external audits, schools must provide audit certificates in respect of any voluntary and private funds they hold and of the accounts of any trading organisations controlled by the school. The procedures for furnishing these audit certificates and advice on the handling of such voluntary and private funds will be set out in a supplement to the School Financial Procedures Manual.

2.9 Register of Business Interests

The governing body of each school is required to maintain a register which lists for each member of the governing body and the headteacher, any business interests they or any member of their immediate family have. Schools are required to keep the register up to date with notification of changes and through annual review of entries, and to make the register available for inspection by governors, staff and parents and the Authority. More detailed guidance on the maintenance of such a register will be made available to schools.

2.10 Purchasing, Tendering and Contracting requirements

Schools are required to abide by the Authority's financial regulations and standing orders in purchasing, tendering and contracting matters¹. This includes a requirement to assess in advance, where relevant, the health and safety competence of contractors, taking account of the Authority's policies and procedures.

2.11 Application of Contracts to Schools

Schools have the right to opt out of Authority-arranged contracts except where they have lost that right for particular contracts (whenever started) in accordance with a specified written procedure: in which case they will be bound into the contract for its length (although the contract might contain clauses allowing variance of its terms and conditions). Schools may not opt out of:

- Local Authority arranged contracts where they have agreed to be covered by in respect of services for which funding was delegated to the Authority prior to 1st April 1999
- Local Authority arranged contracts where they agree to be covered by in respect of services for which funding is delegated by the Authority after 1st April 1999 and for
- Certain contracts listed in the scheme as approved by the Secretary of State for services for which funding is delegated after 1st April 1999, irrespective of the agreement of schools.

Although governing bodies are empowered under paragraph 3 of schedule 10 to the School Standards and Framework Act 1998 to enter into contracts, in most cases they do so on behalf of the Authority as maintainer of the school and the owner of the funds in the budget share. The School Financial Procedures Manual sets out levels of contract, which require Local Authority approval.

Other contracts may however be made solely on behalf of the governing body, when the governing body has clear statutory obligations – for example, contracts made by aided or foundation schools for the employment of staff.

2.12 Central funds and earmarking

1

¹ <u>However</u>, any section of the Authority's financial regulations and standing orders shall not apply if it requires schools:a. to do anything incompatible with any of the provisions of this scheme, or any statutory provision, or any EU Procurement Directive;b. to seek LEA officer countersignature for any contracts for good or services for a value below £60,000 in any one year;c. to select suppliers only from an approved list or permit schools to seek fewer than three tenders in respect of any contract with a value exceeding £10,000 in any one year.

The Authority is authorised to make sums available to schools from central funds, in the form of allocations, which are additional to and separate from the schools' budget shares (the Standards Fund regulations will <u>require</u> local authority's to do this with many grants). Such allocations shall be subject to conditions setting out the purpose or purposes for which the funds may be used: and while these conditions need not preclude virement (except, of course, where the funding is supported by a specific grant which the local authority itself is not permitted to vire), this should not be carried to the point of assimilating the allocations into the school's budget share.

The Authority will not make any deduction in respect of interest costs incurred by the Authority from payments of devolved specific or special grant.

Such earmarked funding from centrally retained funds is to be spent only on the purposes for which it is given, or on other budget heads for which earmarked funding is given, and is not to be vired into the school's budget share. Where earmarked funds are not spent on the purposes for which they were given the Authority will recoup the monies.

To assist schools to demonstrate compliance with this requirement specific accounting guidance will be issued.

2.13 Spending for the purposes of the school

Governing bodies are free² to spend budget shares 'for the purposes of the school', subject to any provisions of this scheme.

2.14 Capital spending from budget shares

Governing bodies are permitted to use their budget shares to meet the cost of capital expenditure on the school premises³.

If the expected capital expenditure from the budget share in any one year will exceed £15,000, the governing body must notify the Authority and take into account any advice from the Executive Director, Children and Young People's Service as to the merits of the proposed expenditure.

Where the Authority owns the premises, or the school has voluntary controlled status, then the governing body shall seek the consent of the Authority to the proposed works, but such consent will only be withheld on health and safety grounds.

2.15 Financial Management Standard

The Authority will require maintained schools must demonstrate compliance with the DCSF' Financial Management Standard in Schools in line with the timetable determined by the authority, and at any time thereafter.

² In accordance with s.50(3) of the School Standards and Framework Act 1998 (the SSAF Act 1998). Under s.50(3) (b) the Sof S may prescribe additional purposes for which expenditure of the budget share may occur. This has been done in the School Budget Shares (Prescribed Purposes)(England) Regulations 2002 (SI 2002/378),which have been amended by the School Budget Shares (Prescribed Purposes)(England) (Amendments) Regulations 2004 (SI 2004/444)

³ This includes expenditure by the governing body of a voluntary aided school on work which is their responsibility under paragraph 3 of Schedule 3 of the SSAF Act 1998.

The authority may require schools to demonstrate compliance through the submission of evidence showing that the school has undergone an external assessment. External assessment must be carried out by the authority or by a third party that has been approved to carry out such assessment by either the DCSF or the local authority. Where the Authority considers it necessary for the school to undergo an external assessment against the Standard, this will be funded from the school's delegated budget. The Authority will provide an approved list of external assessors for the school to choose from.

The Financial Management Standard & Toolkit (FMS&T) was developed and released to schools as a self-management package in June 2004. The standard and toolkit is available at:

http://www.ipfbenchmarking.net/consultancy_dfes_update/

As local authorities will be responsible for declaring their schools' adherence to the Standard, it will be up to them to decide how that compliance is delivered. The evidence to support the declaration is a matter for the CFO's judgement - it need not rely on formal FMSiS assessment of every individual school.

This provision is designed to assist local authorities in getting compliance with FMSiS, by allowing them to impose a requirement on schools to demonstrate achievement of and maintain the FMSiS, and to declare external assessment of the standard compulsory for their schools.

If schools do not have an external assessment, a review of their self-assessment may provide the LA with the appropriate information to make a judgement. CFOs will of course also take account of relevant comments in the reports of auditors, advisers and inspectors, of budgetary and accounting performance, and of any other relevant information available. Where schools are subject to a local authority-led assessment of the standard the local authority should set out clearly what such an assessment will entail. Where a school chooses to gain external assessment of the standard, despite it not being a requirement of the local scheme, such external assessment should, unless there are exceptional circumstances, be accepted in place of the local authority led assessment.

2.16 Notice of concern

The scheme must include a provision that allows the authority to issue a notice of concern to any of its maintained schools. Model text is provided below but the Department will be willing to consider alternative wording, including any additional conditions, prohibitions or limitations a local authority considers to be relevant in support of a notice of concern.

The authority may issue a notice of concern to the governing body of any school it maintains where, in the opinion of the Chief Finance Officer and the Chief Education Officer/Director of Children's Services, the school has failed to comply with any provisions of the scheme, or where actions need to be taken to safeguard the financial position of the local authority or the school.

Such a notice will set out the reasons and evidence for it being made and may place on the governing body restrictions, limitations or prohibitions in relation to the management of funds delegated to it.

These may include:

- insisting that relevant staff undertake appropriate training to address any identified weaknesses in the financial management of the school;
- insisting that an appropriately trained/qualified person chairs the finance committee of the governing body;
- placing more stringent restrictions or conditions on the day to day financial management of a school than the scheme requires for all schools – such as the provision of monthly accounts to the local authority;
- insisting on regular financial monitoring meetings at the school attended by local authority officers;
- requiring a governing body to buy into a local authority's financial management systems; and
- imposing restrictions or limitations on the manner in which a school manages extended school activity funded from within its delegated budget share – for example by requiring a school to submit income projections and/or financial monitoring reports on such activities.

The notice will clearly state what these requirements are and the way in which and the time by which such requirements must be complied with in order for the notice to be withdrawn. It will also state the actions that the authority may take where the governing body does not comply with the notice.

The purpose of this provision is to enable a local authority to set out formally any concerns it has regarding the financial management of a school it maintains and require a governing body to comply with any requirements it deems necessary. The principal criterion for issuing a notice, and determining the requirements included within it, must be to safeguard the financial position of the local authority or school.

It should not be used in place of withdrawal of financial delegation where that is the appropriate action to take; however, it may provide a way of making a governing body aware of the authority's concerns short of withdrawing delegation and identifying the actions a governing body should take in order to improve their financial management to avoid withdrawal.

Where a local authority issues a notice of concern the scheme must provide for the notice to be withdrawn once the governing body has complied with the requirements it imposes.

In placing this provision in their scheme, a local authority may wish to consider the way in which a dispute between it and the school it is issuing a notice to regarding any aspect of the notice may be resolved.

SECTION 3: INSTALMENTS OF THE BUDGET SHARE; BANKING ARRANGEMENTS

3.1 Frequency of Installments

The budget share will be made available to governing bodies monthly, on or before the 13th of each month. Payment will normally be by bank transfer (either BACS or CHAPS).

Any adjustments to the January PLASC data resulting in minor funding amendments will be made via the cash summary as a one off payment by the June of the year they relate to.

3.2 Proportion of Budget Share Payable at each Installment

The proportion of the budget share to be made available to schools shall be calculated as set out in Annex C.

3.3 Interest Claw back

The Authority will make no deduction from budget share installments to cover the estimated interest lost by the Authority in making available the budget share in advance.

3.3.1 Interest on Late Budget Share Payments

The Authority will add interest to late payments of budget share installments, where such late payment is the result of Authority's error. The interest rate used will be the current Bank of England base rate.

3.4 Budget Shares for Closing Schools

Budget shares of schools for which DCSF approval for closure has been secured, will be made available until closure on a monthly basis even where a different basis was previously used.

3.5 Bank and Building Society Accounts

All schools must have a bank account into which their budget share installments (as determined by other provisions) are paid. Where schools have such accounts they shall be allowed to retain all interest payable on the account unless they choose to have an account within a local authority contract, which makes other provision.

New bank account arrangements may only be made with effect from the beginning of each financial year. If a school chooses to open an external bank account the Authority will, on request from the school, transfer immediately to the account an amount agreed by the school and Authority as the estimated surplus bank balance in respect of the school's budget share. These will then be an adjusted when the accounts for the relevant financial year are closed and the final amount is known.

3.5.1 Restrictions on Accounts

Accounts may only be held for the receipt of budget share payments, at the following banks or building societies:

National Westminster, Lloyds, HSBC(Midland), Co-operative Bank, Northern Rock, Bank of Scotland, Barclays, Halifax, Royal Bank of Scotland, Woolwich, Abbey National, Nationwide, Bradford and Bingley BS, Britannia BS, Yorkshire BS, Birmingham & Midshires BS, Portman BS, Coventry BS, Skipton BS, Chelsea BS or Leeds & Holbeck BS⁴.

Any school closing an account which used to receive its budget share, and opening another, must select the new bank or building society from the approved list, even if the closed account was not with an institution on that list.

Schools are allowed to have accounts for budget share purposes, which are in the name of the school rather than the Authority. However, if a school has such an account the account mandate should provide that the Authority is the owner of the funds in the account; that it is entitled to receive statements; and that it can take control of the account if the school's right to a delegated budget is suspended by the Authority.

The Authority will continue with the arrangements negotiated with National Westminster Bank whereby the accounts are in the name of the Authority but specific to each school, for schools who wish to use such arrangements.

3.6 Borrowing by schools

Governing bodies may borrow money only with the written permission of the Secretary of State⁵. For the purposes of this document, "borrow" includes entry into any arrangement, which commits the school to payments over a period of more than twelve months. Borrowing will include:

- Bank Overdraft
- Finance Leases
- Credit Arrangements
- Hire Purchase

3.7 Credit Cards

Schools are explicitly barred from using credit cards. However this restriction does not apply to debit cards.

If the Governing Body or Headteacher is in any doubt as to the effects of any financial arrangement they must contact the Executive Director, Children and Young People's Service or his/her nominated representative.

3.8 Other Provisions

-

⁴ Former GM schools and special schools are allowed to nominate as the account for budget share payments the account used in 1998-99 for payments of AMG by the FAS, even if it is not on the above list.

⁵ This does not apply to Trustees and Foundations, whose borrowing, as private bodies, makes no impact on Government accounts. These debts may not be serviced directly from the delegated budgets, but schools are free to agree a charge for a service which the Trustees or Foundation are able to provide as a consequence of their own borrowing. Governing bodies do not act as agents of the Authority when repaying loans.

The Authority may make other provisions from time to time, which affect the operation of school bank accounts. The Authority will seek to give at least one month's notice of any changes.

SECTION 4: THE TREATMENT OF SURPLUS AND DEFICIT BALANCES ARISING IN RELATION TO BUDGET SHARES

4.1 The right to carry forward surplus balances

Schools will carry forward from one financial year to the next any surplus/deficit in net expenditure relative to the school's budget share for the year plus/minus any balance brought forward from the previous year⁶.

4.2 Controls on surplus balances

Surplus balances held by schools as permitted under this scheme are subject to the following restrictions with effect from 1 April 2007:

- a. the authority shall calculate by 31 May each year the surplus balance, if any, held by each school as at the preceding 31 March. For this purpose the balance will be the recurrent balance as defined in the Consistent Financial Reporting Framework;
- b. the authority shall deduct from the calculated balance any amounts for which the school has a prior year commitment to pay from the surplus balance and any unspent Standards Fund grant for the previous financial year;
- c. the authority shall then deduct from the resulting sum any amounts which the governing body of the school has declared to be assigned for specific purposes permitted by the authority, and which the authority is satisfied are properly assigned. To count as properly assigned, amounts must not be retained beyond the period stipulated for the purpose in question, without the consent of the Authority. In considering whether any sums are properly assigned the Authority may also take into account any previously declared assignment of such sums but may not take any change in planned assignments to be the sole reason for considering that a sum is not properly assigned.

The condition outlined here is intended to ensure schools can build up reserves towards particular projects but cannot defer implementation indefinitely. In deciding whether a sum is properly assigned a scheme may make explicit the right of an Authority to take account of a school's previous plans for any surplus balances in the event that such plans have changed. However, an Authority may not take a change in the plans of a school as the only criterion by which it can consider a sum to be properly assigned or not.

d. if the result of steps a-c is a sum greater than 5% of the current year's budget share for secondary schools, 8% for primary and special schools, or £10,000 (where that is greater than either percentage threshold), then the authority shall deduct from the current year's budget share an amount equal to the excess.

163

⁶ A school's surplus or deficit balance at 1 April shall be equal to that at the preceding 31 March.

The thresholds set out in paragraph (d) above are the maximum permitted. The department will accept (a) lower thresholds or (b) higher thresholds for particular types of schools where local authorities can justify them

Funds deriving from sources other than the authority will be taken into account in this calculation if paid into the budget share account of the school, whether under provisions in this scheme or otherwise.

Funds held in relation to a school's exercise of powers under s.27 of the Education Act 2002 (community facilities) will not be taken into account unless added to the budget share surplus by the school as permitted by the authority.

The total of any amounts deducted from schools' budget shares by the authority under this provision are to be applied to the Schools Budget of the authority.

4.3 Interest on surplus balances

Where balances are held by the Authority on behalf of schools, interest will be paid on the basis of negotiations with the Council's Treasury Manager.

4.4 Obligation to carry forward deficit balances

Deficit balances will be carried forward by the deduction of the relevant amounts from the following year's budget share (see also 4.9).

The Authority has the power to schedule repayments of deficits that already existed at schools maintained by the Authority on 31 March 1999.

4.5 Planning for deficit budgets

Schools may only plan for a deficit budget in accordance with the terms of paragraph 4.9 below.

4.6 Charging of interest on deficit balances

The Authority will not charge interest on any deficit balance, except where the deficit has been incurred through the school ignoring advice of the Authority. The basis of the calculation of interest shall be on the basis of Base Rate plus 2%. This provision does not apply to deficits of former Grant maintained Schools if the deficit was incurred prior to April 1st 1999.

4.7 Writing off deficits

The Authority has no power to write off the deficit balance of any school. The Authority if it wishes may give assistance towards elimination of a deficit balance through the allocation of a cash sum.

4.8 Balances of closing (and replacement) schools

When a school closes any balance (whether surplus or deficit) shall revert to the Authority; it cannot be transferred as a balance to any other school, even where the school is a successor to the closing school.

4.9 Licensed deficits

The Authority will permit schools to plan for a deficit budget in particular circumstances. The funding to allow such a deficit budget shall be provided from the collective surplus of school balances held by the authority on behalf of schools⁷.

The maximum length over which schools may repay the deficit (i.e. reach at least a zero balance) is three years. The Executive Director, CYPS or his/her nominated representative will meet termly with the Chair and Headteacher of each school with a licensed deficit to review progress against the agreed deficit repayment plan.

Deficits will normally only be agreed for items of a one off nature and may not be agreed to support recurrent spending.

The maximum deficit will normally be 2% of the school's formula funding for the year in which the deficit is applied for. Deficits will not be licensed for sums less than £3,000 – these must be contained by budget reductions.

The total amount of licensed deficits will be backed by the collective balances of all schools. A maximum of 40% of the total surpluses may be used to support licensed deficits

Applications for licensed deficits will be copied to the Authority's Chief Finance Officer and he/she (or accredited representative) will have the right to attend any meetings to discuss licensed deficits with individual schools.

The detailed arrangements applying to this scheme are set out in the School Financial Procedures Manual. The above provisions do not apply in respect of deficits held prior to April 1999. These will be reviewed and brought into balance as agreed with individual schools.

If a school with a licensed deficit proposes to spend amounts received in respect of School Standards Grant on purposes other than reducing the deficit, the Authority will agree to such a proposal unless in its view the proposed expenditure is unreasonable in the school's financial circumstances.

4.10 GM schools' balances

See section 12.

⁷ Although it is open to the Authority, in circumstances where there is no such surplus, to make alternative arrangements if it can do so within the relevant local authority finance legislation.

SECTION 5: INCOME

Schools shall be able to retain income except in certain specified circumstances.

5.1 Income from lettings

Schools may retain income from lettings of the school premises which would otherwise accrue to the Authority, subject to alternative provisions arising from any joint use or PFI agreements. Schools are permitted to cross-subsidise lettings for community and voluntary use with income from other lettings, provided there is no net cost to the budget share. However, schools whose premises are owned by the Authority shall be required to have regard to directions issued by the Authority as to the use of school premises. Income from lettings should not be payable into voluntary or private funds held by the school.

1) Voluntary Schools

The occupation and use of the premises of the following, both during and outside school hours, shall be under the control of the governing body, subject to any directions given by the local education authority.

2) Voluntary Controlled Schools

The governing body of a voluntary controlled school may determine the use to which the school premises (or any part of them) are put on a Saturday when not required

- for the purposes of the school or
- by the Authority for the provision accommodation in connection with the education and welfare of the young.

Foundation governors may determine the use to which the premises are put on a Sunday.

3) Voluntary Aided Schools

The Authority may direct the governing body of a voluntary aided school to provide accommodation when not needed for the purpose of the school, on any weekday for no more than three days for any purpose connected with the education and welfare of the young if it is satisfied that there is no suitable alternative accommodation in their area.

The accommodation is to be provided free of charge and governors of voluntary schools in exercising control, occupation and use of premises outside school hours shall have regard of those premises being made available for community use.

4) Control Agreements

The governing body of any voluntary school shall have the power to enter into a transfer of control agreement with any body or person if their purpose is to promote community use of the whole or part of the school premises.

The governing body of any voluntary school shall not enter into any transfer of control agreement which makes or includes provision for the use of the whole or any part of

the school premises during school hours unless they have first obtained the Authority's consent to the agreement in so far as it makes such a provision.

5.2 Income from Fees and Charges

Schools may retain income from fees and charges except where a service is provided by the Authority from centrally retained funds. However, schools are required to have regard to any policy statements on charging produced by the Authority.

5.3 Income from Fund-Raising Activities

Schools may retain income from fund-raising activities.

5.4 Income from the Sale of Assets

Schools may retain the proceeds of sale of assets except in cases where the asset was purchased with non-delegated funds (in which case it should be for the Authority to decide whether the school should retain the proceeds), or the asset concerned is land or buildings forming part of the school premises and is owned by the Authority.

5.5 Administrative Procedures for the Collection of Income

Because of the potential VAT implications of providing services, which lead to fees and charges, fund raising activities and the sale of assets, the Authority has established administrative procedures for the collection of income, which are set out in the School Financial Procedures Manual.

5.6 Purposes for which income may be used

Income from the sale of assets purchased with delegated funds may only be spent for the purposes of the school.

SECTION 6: THE CHARGING OF SCHOOL BUDGET SHARES

6.1 General provision

The budget share of a school may be charged by the Authority without the consent of the governing body only in circumstances set out in 6.2 below.

6.1.2 The Authority is required to charge school budget shares with the salaries of school based staff at actual cost. For schools using the Council's payroll provider this will be done using the payroll systems employed and by adjustments to the schools' cash advances.

The Authority shall consult a school as to the intention to so charge, and shall notify a school when it has been done.

Schools are reminded that the Authority cannot act unreasonably in the exercise of any power given by this scheme, or it may be the subject of a direction under s.496 of the Education Act 1996.

The Authority will make arrangements for a disputes procedure to operate in relation to such charges.

6.2 Circumstances in which charges may be made

- 1) Where premature retirement costs have been incurred without the prior written agreement of the Authority to bear such costs (the amount chargeable being only the excess over any amount agreed by the Authority).
- 2) Other expenditure incurred to secure resignations and redundancies where the school had not followed Authority advice.
- 3) Awards by courts and industrial tribunals or out of court settlements against the Authority arising from action or inaction by the governing body contrary to the Authority's advice. Awards made against a governing body directly would fall to be met from the budget share. Where the Authority is joined with the governing body in the action and has expenditure as a result of the governing body not taking Authority advice the charging of the budget share protects the Authority's position.
- 4) Expenditure by the Authority in carrying out health and safety work or capital expenditure for which the Authority is liable where funds have been delegated to the governing body for such work, but the governing body has failed to carry out the required work.
- 5) Expenditure by the Authority incurred in making good defects in building work funded by capital spending from budget shares, where the premises are owned by the Authority or the school has voluntary controlled status.
- 6) Expenditure incurred by the Authority in insuring its own interests in a school where funding has been delegated but the school has failed to demonstrate that it has arranged cover at least as good as that which would be arranged by the Authority.
- 7) Recovery of monies due from a school for services provided to the school, where a dispute over the monies due has been referred to a disputes procedure set out in a service level agreement, and the result is that monies are owed by the school to the Authority.

- 8) Recovery of penalties imposed on the Authority by the Board of Inland Revenue, the Contributions Agency, Teachers Pensions, HM Customs and Excise or regulatory authorities as a result of school negligence.
- 9) Correction of Authority errors in calculating charges to a budget share (e.g. pension deductions).
- 10) Additional transport costs incurred by the Authority arising from decisions by the governing body on the length of the school day, and failure to notify the Authority of non-pupil days resulting in unnecessary transport costs.
- 11) Legal costs which are incurred by the Authority because the governing body did not accept the advice of the Authority (see also section 11).
- 12) Costs of necessary health and safety training for staff employed by the Authority, where funding for training has been delegated but the necessary training not carried out.
- 13) Compensation paid to a lender where a school enters into a contract for borrowing beyond its legal powers, and the contract is of no effect.
- 14) Cost of work done in respect of teacher pension remittance and records for schools using non-local authority payroll contractors, the charge to be the minimum needed to meet the cost of the Authority's compliance with its statutory obligations;
- 15) Costs incurred by the Authority in securing provision specified in a statement of SEN where the governing body of a school fails to secure such provision despite the delegation of funds in respect of that statement;
- 16) Costs incurred by the Authority due to submission by the school of incorrect data;
- 17) Recovery of amounts spent from specific grants on ineligible purposes;
- 18) Costs incurred by the Authority as a result of the governing body being in breach of the terms of a contract.

6.3 General Teaching Council

Fees to be deducted from teachers' salaries and remitted to the General Teaching Council for England

The General Teaching Council for England (Deduction of Fees) Regulations 2001 ("the Regulations", S.I. 2001 No. 3993) came into force on 10 January 2002. The Regulations apply to teachers at maintained schools registered with the General Teaching Council for England ("the GTC") or required to be so registered by the Teachers (Compulsory Registration) (England) Regulations 2001 (S.I. 2001 No.1266). The Regulations place a duty on the employer of such teachers to deduct and remit the GTC fee in respect of a teacher who has not already paid the fee to the GTC where the GTC has notified the employer to deduct and remit the fee of that teacher. This includes teachers who have indicated to the GTC that they wish to pay the fee by a salary deduction as well as teachers who have not indicated how they wish to pay the fee.

In order to ensure the performance of the duties to deduct and remit the fee imposed on employers by the Regulations the following conditions are imposed on the Authority and governing bodies of all maintained schools covered by this Scheme in relation to their budget shares.

- (1) By virtue of section 46 of the School Standards and Framework Act 1998 and the regulations made under that section (at present the Financing of Maintained Schools (England) Regulations 2001 (S.I. 2001 No.475, Part II and Schedule 1) the costs of payroll administration for teachers in the Authority's maintained schools fall to be met from the budget shares which are allocated to governing bodies pursuant to section 47 of the Act, and which are delegated to them pursuant to sections 49-50. Accordingly, by virtue of Chapter IV of Part II of that Act and this Scheme, governing bodies of maintained schools are responsible for making suitable arrangements (or ensuring that such arrangements are made) for the administration of payroll services in respect of their teachers.
- (2) A governing body of a community school, community special school or a voluntary controlled school, though not the employer of the teachers at such a school, shall where:-
 - the governing body has entered into any arrangement or agreement with the Authority to provide payroll services, ensure that any such arrangement or agreement is amended to allow for the deduction and remittance of fees by the Authority to the GTC. The governing body shall meet any consequential costs from the school's budget share;
 - the governing body has entered into any arrangement or agreement with a
 person other than the Authority to provide payroll services, ensure that any
 such arrangement or agreement is amended to allow for the deduction and
 remittance of fees by that person to the Authority or directly to the GTC
 where this has been agreed between the GTC and the Authority. The
 governing body shall meet any consequential costs from the school's budget
 share; and
 - the governing body directly administers the payroll, deduct and remit the fees to the Authority or directly to the GTC where this has been agreed between the GTC and the Authority. The governing body shall meet any consequential costs from the school's budget share.
- (3) A governing body of a foundation school, a foundation special school or a voluntary aided school, as the employer of its teachers, is by virtue of the Regulations under a duty to deduct (or arrange for the deduction of) the fee and to remit the fee to the GTC. Accordingly, a governing body shall where:-
 - the governing body has entered into any arrangement or agreement with the Authority to provide payroll services, ensure that any such arrangement or agreement is amended to allow for the deduction and remittance of the fees by the Authority to the GTC on the governing body's behalf. The Authority shall agree to any such amendment. The governing body shall meet any consequential costs from the school's budget share;
 - the governing body has entered into any arrangement or agreement with a person other than the Authority to provide payroll services, ensure that any

such arrangement or agreement is amended to allow for the deduction and remittance of the fees by that person to the GTC or to the governing body for onward transmission to GTC. The governing body shall meet any consequential costs from the school's budget share; and

- the governing body directly administers the payroll, deduct and remit the fees to the GTC. The governing body shall meet any consequential costs from the school's budget share.
- (4) All this shall be done whether the funding for the salary payments is paid to the Authority by the school from budget share installments which have been held by the school in an independent bank account, or the salary costs are directly charged by the Authority to the school's budget share account.

SECTION 7: TAXATION

7.1 VALUE ADDED TAX

HM Revenue and Customs have agreed that VAT incurred by schools when spending any funding made available by the local authority is treated as being incurred by the authority and qualifies for reclaim by the local authority (separate provisions apply to VAT incurred by voluntary aided schools on capital expenditure –see below).

The Authority has established procedures to enable schools to utilise the Authority's ability to reclaim VAT on expenditure relating to non-business activity. These are set out in separate guidance in the School Financial Procedures Manual.

However, VAT incurred on expenditure by the governors of a voluntary aided school when carrying out their statutory responsibilities to maintain the external fabric of their buildings is reclaimed directly from the DCSF and not through the monthly return to the Authority.

Schools are expected to submit regular monthly VAT returns detailing the VAT paid and collected during that period. The Authority will reimburse legitimate VAT expenditure to schools during the following period upon receipt of the VAT reports.

7.2 CIS (Construction Industry taxation Scheme)

Schools are required to abide by procedures issued by the Authority in connection with CIS.

7.3 P11D

Schools are required to abide by procedures issued by the Authority in connection with personal taxation and taxable benefits.

SECTION 8: THE PROVISION OF SERVICES AND FACILITIES BY THE AUTHORITY

8.1 Provision of services from centrally retained budgets

The Authority shall determine on what basis services from centrally retained funds will be provided to schools. The Authority is debarred from discriminating in its provision of services on the basis of categories of schools except where (a) funding has been delegated to some schools only or (b) such discrimination is justified by differences in statutory duties.

8.2 Provision of services bought back from the Local Authority using delegated budgets

Centrally arranged premises and liability insurance are excluded from the requirements set out in this paragraph and 8.3 as to service supply, as the limitations envisaged may be impracticable for insurance purposes.

The term of any arrangement with a school starting on or after 1 April 1999 to buy services or facilities from the Authority shall be for a minimum of one year and a maximum of three years from the inception of the scheme or the date of the agreement, whichever is the later, and periods not exceeding five years for any subsequent agreement relating to the same services. However, schemes may contain an extension to five and seven years respectively for contracts for supply of catering services.

When a service is provided for which expenditure is not retainable centrally by the Authority under the Regulations made under section 46 of the Act, it must be offered at prices, which are intended to generate income, which is no less than the cost of providing those services. The total cost of the service must be met by the total income, even if schools are charged differentially.

8.2.1 Packaging

The Authority may provide any services for which funding has been delegated. This will be on a service level agreement/buyback arrangement. The Authority does not intend to offer such services in a way, which unreasonably restricts schools' freedom of choice among the services available. Schools will not have to receive one service as a condition of receiving another service that is available separately.

8.3 Service Level Agreements

- **8.3.1** If services or facilities are provided under a service level agreement whether free or on a buyback basis the terms of any such agreement starting on or after the inception of the scheme:
 - will be in place by the end of January to be effective for the following financial year, and schools will have at least a month to consider them:
 - will be reviewed at least every three years.
- **8.3.2** Services, if offered at all by the Authority, shall be available on a basis, which is not related to an extended agreement, as well as on the basis of such agreements.

8.3.3 Services purchased from the Local Authority by schools will normally charged through the provision of an invoice to the school and fees will be collected via direct debit effective from 1st April 2005.

8.4 Teachers' Pensions

In order to ensure that the performance of the duty on the Authority to supply Teachers Pensions with information under the Teachers' Pensions Regulations 1997, the following conditions are imposed on the Authority and governing bodies of all maintained schools covered by this Scheme in relation to their budget shares.

The conditions only apply to governing bodies of maintained schools that have not entered into an arrangement with the Authority to provide payroll services.

A governing body of any maintained school, whether or not the employer of the teachers at such a school, which has entered into any arrangement or agreement with a person other than the Authority to provide payroll services, shall ensure that any such arrangement or agreement is varied to require that person to supply salary, service and pensions data to the Authority which the Authority requires to submit its annual return of salary and service to Teachers' Pensions and to produce its audited contributions certificate. The Authority will advise schools each year of the timing, format and specification of the information required. A governing body shall also ensure that any such arrangement or agreement is varied to require that Additional Voluntary Contributions (AVCs) are passed to the Authority within the time limit specified in the AVC scheme. The governing body shall meet any consequential costs from the school's budget share.

A governing body of any maintained school, which directly administers its payroll shall supply salary, service and pensions data to the Authority which the Authority requires to submit its annual return of salary and service to Teachers' Pensions and to produce its audited contributions certificate. The Authority will advise schools each year of the timing, format and specification of the information required from each school. A governing body shall also ensure that Additional Voluntary Contributions (AVCs) are passed to the Authority within the time limit specified in the AVC scheme. The governing body shall meet any consequential costs from the school's budget share.

SECTION 9: PFI/PPP

9.1 PFI/PPP Regulations

The Authority shall have the power to issue regulations from time to time relating to PFI/PPP projects. The Authority will consult with schools on the content of any such regulations and, if required, will seek Department for Education and Skills approval. Amongst other issues these may deal with the reaching of agreements with the governing bodies of schools as to the basis of charges relating to such schemes; and the treatment of monies withheld from contractors due to poor performance.

SECTION 10: INSURANCE

10.1 Insurance cover

The Authority may require any school to demonstrate that cover relevant to an Authority's insurable interests, under a policy arranged by the governing body, is at least as good as the relevant minimum cover arranged by the Authority if the Authority makes such arrangements, either paid for from central funds or from contributions from schools' delegated budgets.

The Authority will have regard to the actual risks which might reasonably be expected to arise at the school in question in operating such a requirement, rather than applying an arbitrary minimum level of cover for all schools.

They will also take into account the local authority Financial Guidance for schools issued by the Department in July 1999, where the following guideline cover levels were suggested for non-property insurance:

Business interruption: £100,000 to £250,000

Contract works: £500,000

Money: £25,000 but cheques £250,000

Fidelity guarantee: £250,000

Employers and public liability: at least £10m any one incident

Governors' liability: £500,000

Libel and slander £100,000 any one incident

Legal expenses: £100,000

These categories are not exhaustive.

Further guidance on insurance for schools can be found at: http://publications.teachernet.gov.uk/eOrderingDownload/DfES-0256-2003.pdf

SECTION 11: MISCELLANEOUS

11.1 Right of access to information

Governing bodies shall supply to the Authority all financial and other information which might reasonably be required to enable the Authority to satisfy itself as to the school's management of its delegated budget share, or the use made of any central expenditure by the Authority (e.g. earmarked funds) on the school.

11.2 Liability of governors

Because the governing body is a corporate body⁸, governors of maintained schools will not incur personal liability in the exercise of their power to spend the delegated budget share provided they act in good faith.

11.3 Governors' expenses

The Authority shall have the power to delegate to the governing body of a school yet to receive a delegated budget, funds to meet governors' expenses.

Only allowances in respect of purposes specified in regulations⁹ may be paid to governors from a school's delegated budget share. Schools are expressly forbidden from paying any other allowances to governors. The Authority will publish occasional guidance as to what it considers to be reasonable expenses.

Schools are also barred from payment of expenses duplicating those paid by the Secretary of State to additional governors appointed by him to schools under special measures.

11.4 Responsibility for legal costs

Legal costs (not the costs of legal advice) incurred by the governing body, although the responsibility of the Authority as part of the cost of maintaining the school unless they relate to the statutory responsibility of aided school governors for buildings, may be charged to the school's budget share unless the governing body acts in accordance with the advice of the Authority.

Where advice is required that may result in a conflict of interest then the following procedure must be followed:

- The Authority or a school requiring advice may contact legal service for that advice
- A file note will be made that the advice or the case may lead to a conflict of interest
- Legal services will normally treat the Authority as its main client and a school will be advised of a potential conflict of interest with the Authority and offered the use of the Council's main or reserve legal contractors.
- If however advice has already been given to a school then the Authority will be offered the use of the Council's main or reserve legal contractors.

⁸ and because of the terms of s.50(7) of the SSAF Act

⁹ schedule 11 of the School Standards and Framework Act 1998,

11.5 Health and Safety

In expending the delegated budget Governing bodies are required to have due regard to duties placed on the Authority in relation to health and safety, and the Authority's policy on health and safety matters.

11.6 Right of attendance for Chief Finance Officer

Governing bodies are required to permit the Executive Director, CYPS or his/her representative, to attend meetings of the governing body at which any agenda items are relevant to the exercise of her or his responsibilities.

The Chief Finance Officer's attendance shall normally be limited to items, which relate to issues of probity or overall financial management and shall not be regarded as routine. Where possible prior notice will be given of attendance.

11.7 Delegation to New Schools

The Authority is empowered to delegate selectively and optionally to the governing bodies of schools, which have yet to receive delegated budgets.

11.8 Optional Delegated Funding

Where schools have the option to receive or not receive delegated or devolved funding for an item the option may only be exercised once in any financial year and by the end of January prior to the financial year in question.

11.9 Special Educational Needs

The Authority requires schools to use their best endeavours in spending the budget share, to secure the special educational needs of their pupils, and reserves the right to suspend delegation where a situation is serious enough to warrant it (this would not normally relate to an individual pupil).

11.10 Interest on late payments

Statutory requirements have now been introduced on this matter.

11.11 'Whistleblowing'

If persons working at a school or school governors wish to complain about financial management or financial propriety at the school, they should follow the Authority's agreed procedure. The Council's Corporate Complaints Unit is the main point of contact for reporting an incident using the whistleblowing procedure.

11.12 Child Protection

The Authority will release staff to attend child protection case conferences and other related events. The funding for school staff to attend child protection case conferences and other related events are included in the Schools S52 budget share. In exceptional cases schools can apply to the Executive Director of CYPS for funding from School Specific Contingency.

11.13 School Meals

The Authority's produced a school meals policy briefing paper that sets out the responsibilities for governing bodies with regard to discharging their duties in relation to school meals where those have been delegated along with funding.

11.14 Suspension of Delegation – under Schedule 15 of the SSFA

Delegation may be suspended where it appears to the Authority that the governing body of a school with a delegated budget:

- 1) have been guilty of a substantial or persistent failure to comply with any delegation requirement or restriction, **or**
- 2) are not managing the school's budget share in a satisfactory manner

The Authority will

- give in normal circumstance not less than one month's notice of suspension as required
- in urgent cases specify a notice period of less than one month and will in that event state the reasons why the Authority considers a shorter period appropriate.

The notice will

- a) be in writing
- b) specify the grounds for suspension
- c) be sent to the school's governing body and headteacher
- d) inform the governing body of its right to appeal to the Secretary of State and of the limit for appeal

A copy of the notice will be sent to the Secretary of State

The Authority may use its powers under Sections 14 –17 of SSFA 1998 to suspend delegation where a school has been found to have serious weaknesses or to require special measures, or where a school has failed to respond satisfactorily to a formal warning under Section 15.

SECTION 12: GM AND GM SPECIAL SCHOOLS

12.1 Balances of schools which were formerly GM and GM special schools

Such schools continue to have the right to spend any surplus balances which they bring with them from the period during which the FAS funded them. Where a deficit balance exists at the end of FAS funding, that is carried forward; and that any schedule for eliminating the deficit agreed with the FAS (or the Authority in the case of deficits incurred when the school was previously maintained by the Authority, and carried over into the change of status under the GM Finance Regulations) will continue to be adhered to.

SECTION 13: RESPONSIBILITY FOR REPAIRS AND MAINTENANCE

- 13.1 The attached Annex A sets out the categories of work which governing bodies must finance from their budget shares.
- 13.2 The Authority has delegated responsibility for repairs and maintenance to schools. Only capital expenditure is retained by the Authority¹⁰. The current de *minimis* limit for capital expenditure is £10,000 for vehicles and equipment, £20,000 for land and buildings. Schools are responsible for setting their own *de minimis* for capital expenditure.
- 13.3 For voluntary aided schools, the liability of the Authority for repairs and maintenance (albeit met by delegation of funds through the budget share) is the same as for other maintained schools, and no separate list of responsibilities is necessary for such schools. However, eligibility for capital grant from the Secretary of State for capital works at voluntary aided schools depends on the *de minimis* limit applied by DCSF to categorise such work, not the *de minimis* limit used by the Authority.
- 13.4 The Authority can retain monies centrally for repairs and maintenance of kitchen and kitchen equipment in schools, which have not had school meals delegated.

181

¹⁰ For these purposes, expenditure may be treated as capital only if it fits the definition of capital used by the local authority for financial accounting purposes in line with the CIPFA Code of Practice on local authority accounting. The actual interpretation of the Code is a matter for the local authority.

SECTION 14 COMMUNITY FACILITIES

14.1 Introduction

14.1.1 Schools, which choose to exercise the power conferred by s.27 (1) of the Education Act 2002 to provide community facilities will be subject to a range of controls. First, regulations made under s.28 (2), if made, can specify activities, which may not be undertaken at all under the main enabling power. Secondly, the school is obliged to consult its local authority and have regard to advice from the authority. Thirdly, the Secretary of State issues guidance to governing bodies about a range of issues connected with exercise of the power, and a school must have regard to that.

However, under s.28(1), the main limitations and restrictions on the power will be:

- a. those contained in schools' own instruments of government, if any; and
- b. in the maintaining local authority's scheme for financing schools made under section 48 of the School Standards and Framework Act 1998. Paragraph 2 of Schedule 3 to the Education Act 2002 extends the coverage of schemes to the powers of governing bodies to provide community facilities.

Schools are therefore subject to prohibitions, restrictions and limitations in the scheme for financing schools.

This section of the scheme does not extend to joint-use agreements; transfer of control agreements, or agreements between the Authority and schools to secure the provision of adult and community learning.

- 14.1.2 The budget share of a school may not be used to fund community facilities either start-up costs or ongoing expenditure or to meet deficits arising from such activities.
- 14.1.3 Mismanagement of community facilities funds can be grounds for suspension of the right to a delegated budget.

14.2 Consultation with the Local Authority

Section 28(4) of the Education Act 2002 requires that before exercising the community facilities power, governing bodies must consult the local education authority, and have regard to advice given to them by their local authority. A written proposal should be submitted to the authority and the authority will respond and provide advice within six weeks of receipt of the proposal. Governing Bodies must inform the local authority of the action they have taken following this advice. The local authority may not levy a charge to schools for such advice.

14.3 Funding Agreement

The provision of community facilities in many schools may be dependent on the conclusion of a funding agreement with a third party which will either be supplying

funding or supplying funding and taking part on the provision. A very wide range of bodies and organisations are potentially involved. The Authority requires that any such proposed agreement should be submitted to the Authority for its comments, which will be provided within six weeks of receipt. If the third party requires local authority consent to the agreement for it to proceed, such a requirement and the method by which local authority consent is to be signified is a matter for that third party.

14.4 Other prohibitions, restrictions and limitations

Although the Authority has no right of veto either to funding agreements with third parties, or for other proposed uses of the community facilities power, it requires that in a specific instance of use of the community facilities power by a governing body, the governing body concerned shall make arrangements to protect the financial interests of the Authority by either carrying out the activity concerned through the vehicle of a limited company formed for the purpose, or by obtaining indemnity insurance for risks associated with the project in question, as specified by the Authority.

14.5 Supply of Financial Information

- 14.5.1 Schools which exercise the community facilities power (eg Extended Schools) are required to provide the Authority every six months with a summary statement, in a form determined by the Authority, showing the income and expenditure for the school arising from the facilities in question for the previous six months and on an estimated basis, for the next six months.
- 14.5.2 The Authority, on giving notice to the school that it believes there to be cause for concern as to the school's management of the financial consequences of the exercise of the community facilities power, may require such financial statements to be supplied every three months and, if the Authority sees fit, require the submission of a recovery plan for the activity in question.

14.6 Audit

- 14.6.1 The school must grant access to the school's records connected with exercise of the community facilities power, in order to facilitate internal and external audit of relevant income and expenditure.
- 14.6.2 In concluding funding agreements with other persons pursuant to the exercise of the community facilities power, schools must ensure that such agreements contain adequate provision for access by the Authority to the records and other property of those persons held on the school premises, or held elsewhere insofar as they relate to the activity in question, in order for the Authority to satisfy itself as to the propriety of expenditure on the facilities in question.

14.7 Treatment of income

- 14.7.1 Schools may retain all net income derived from community facilities except where otherwise agreed with a funding provider, whether that be the local authority or some other person.
- 14.7.2 Such retained net income may be carried over from one financial year to the next as a separate community facilities surplus, or, subject to the agreement of

- the Authority at the end of each financial year, all or part of it may be transferred to the budget share balance.
- 14.7.3 If the school is a community or community special school, and the Authority ceases to maintain the school, any accumulated retained income obtained from exercise of the community facilities power reverts to the Authority unless otherwise agreed with a funding provider.

14.8 Health and Safety Matters

- 14.8.1 Any health and safety provisions of the main scheme are extended to the community facilities power.
- 14.8.2 Responsibility is placed on the governing body for the costs of securing Criminal Records Bureau clearance for all adults involved in community activities taking place during the school day. Governing bodies are free to pass on such costs to a funding partner as part of an agreement with that partner.

14.9 Insurance

- 14.9.1 It is the responsibility of the governing body to ensure adequate arrangements are made for insurance against risks arising from the exercise of the community facilities power, taking professional advice as necessary and seeking the Authority's advice before finalising any insurance arrangement. Such insurance must not be funded from the school budget share.
- 14.9.2 The Authority reserves the right to undertake its own assessment of the insurance arrangements made by a school in respect of community facilities, and if it judges those arrangements to be inadequate, to make arrangements itself and charge the resultant cost to the school. Such costs could not be charged to the school's budget share.

14.10 Tax

- 14.10.1 Schools must seek the advice of the Authority and the local VAT office on any issues relating to the possible imposition of Value Added Tax on expenditure in connection with community facilities, including the use of the local authority VAT reclaim facility.
- 14.10.2 If any member of staff employed by the school or the Authority in connection with community facilities at the school is paid from funds held in a school's own bank account (whether a separate account is used for community facilities or not see section 11), the school is likely to be held liable for payment of income tax and National Insurance, in line with Inland Revenue rules.
- 14.10.3 Schools must follow Authority's advice in relation to the Construction Industry Scheme where this is relevant to the exercise of the community facilities power.

14.11 Banking

- 14.11.1 The Authority requires that the school either maintains separate bank accounts for budget share and community facilities, or has one account but with adequate internal accounting controls to maintain separation of funds.
- 14.11.2 The use of particular banks, the signing of cheques, the titles of bank accounts, the contents of bank account mandates, and similar matters all mirror those in earlier parts of this scheme, except that a provision requiring that a mandate show the Authority as owner of the funds in the account should exempt the community facilities funds from that if they are in the same account as the budget share.
- 14.11.3 Schools are reminded that they may not borrow money without the written consent of the Secretary of State.

RESPONSIBILITY FOR REPAIRS AND MAINTENANCE

CAPITAL /REVENUE SPLIT - ILLUSTRATIVE EXAMPLES IN LINE WITH CIPFA CODE OF PRACTICE

ELEMENT	CAPITAL: AS CIPFA CODE OF PRACTICE	REPAIRS & MAINTENANCE
Roofs		
<u>Flat</u>	Structure. New (not replacement) structure. Structure. Replacement of all or substantial part of an existing structure to prevent imminent or correct actual major failure of the structure	Repair/replacement of small parts of an existing structure Replace small areas of rotten or defective timber, make good minor areas of spalling concrete where reinforcing bars exposed
	Screed / insulation in a new building/extension Screed / insulation. Replacement/repair of substantially all. Improve effectiveness of insulation	Repair/replacement of screed/ insulation where defective. Work to improve insulation standards, during work to repair/ replace small areas of roof.
	Finish on new build. Replacement of all/substantially all on existing roof	Replacement of roof finish on existing building, to under capital value limit. Re-coating chippings to improve life expectancy
	Edge Trim/ Fascia on new build	Repairs/ replacement. (uPVC) Repainting.
	Edge Trim/ Fascia, Replacement of all/substantially all on existing roof	Repairs/ replacement. (uPVC) Repainting.
	Drainage on new build	Clearing out gutters and downpipes. Replacement/repair/ repainting of/ individual gutters/pipes
	Other e.g. Flashings, Rooflights on new build Replacement of all/substantially all on existing roof	Repair/ Replacement/ cleaning of individual items
<u>Pitched</u>	Structure. New (not replacement) structure Structure. Replacement of all or substantial part of an existing structure to prevent imminent or correct actual major failure of the structure	Repair/replacement of small parts of an existing structure Replace/ repair small areas of rotten/ defective joists, rafters, purlins etc. Not complete trusses
	Insulation in a new building/extension	Repair/replacement/ increasing thickness of insulation in an existing roof
	Insulation. Replacement /repair of substantially all. Improve insulation to current standards	
	Roof finish in a new	Replace missing/ damaged

building/extension, replacement of all/substantially all on existing

roof

Bargeboards/ Fascias in a new building/extension, replacement of all/substantially all on existing

roof

Drainage in a new building/extension

Repairs/ replacement/ Repainting

Clearing out gutters and downpipes. Replacement/repairs of individual

pipes/gutters

Drainage. Replacement of all/substantially all on existing

roof

Other e.g. Flashings, Roof windows in a new

building/extension, replacement of all/substantially all on existing roof

Repair/ Replacement

/cleaning

existing

<u>Other</u> Provide new covered link etc.

between existing buildings Rebuild or substantially repair structure of existing covered link Add porch etc. to existing building Minor repairs, maintenance to

Minor repairs, maintenance to

existing covered link

Rebuild or substantially repair

structure of existing porch

Floors

Ground Floor Structure and dpc in new building Repair/replacement of small parts of an existing structure

Replacement and repair of screed

and finishes/ Replacement of mats/ matwells. Maintenance e.g.

revarnishing wooden floors.

Structure and dpc - Replacement of all or substantial part of an existing structure to prevent imminent or correct actual major failure of the structure

Screed and finish in new build, replacement of all/substantially all

on existing floor - e.g. replacement of most carpets/ tiles

in a room Structure - as ground floor As ground floor

Screed and Finish - as ground Repairs of finishes/ Replacement floor

as ground floor

Upper Floor

Ceilings Top/ only storey

Repair/ replacement Suspension

incl. From water damage, &

necessary decoration

Membrane

Fixed Repair/ replacement

> inc. from water damage Repair/ replacement Repair/ replacement

Lower storeys

Access panels Suspension Membrane

Fixed Repair/ replacement ΑII Specialist removal/ replacement Inspection/ air testing of damaged/ disturbed Asbestos Applying sealant coats to asbestos based materials, planned or surfaces for protection emergency External walls Masonry/ Structure Repairs cladding Underpinning/ propping for new Preventive measures e.g. tree build removal External Finish on new build Repair/replacement of small parts of an existing structure. e.g. repointing/ recladding a proportion of a wall where failure has occurred. External Finish on existing build where needed to prevent imminent or correct actual major failure of the structure. e.g. repointing/recladding work affecting most of a building /replacement build Windows and Framing - new build Repair/ replacement of individual frames. Repainting frames **Doors** Repair/ replacement of individual Framing - structural replacement windows. Repainting frames programme Glazing - new build Replacing broken glass Glazing Upgrading existing glazing Ironmongery Repair/replacement, upgrading Improved security locks etc. Jointing including mastic joints Internal and external decorations Internal and external decoration to to new build include cleaning down and preparation. <u>Masonry</u> Structure chimneys Jointing including expansion and Repair/ re-pointing mortar joints/ pointing/ DPC Internal walls Solid Complete including various Repairs and redecoration to internal internal finishes, linings and plaster/linings tiles, pin boards etc. decorations Refurbishment and alterations Minor alterations Complete structure including Repairs and redecoration. Partitions linings, framing, glazing, decoration etc.

Refurbishment and alterations Framing/ Screens/ Doors to new

buildings including glazing, Screens

ironmongery, jointing and internal

decorations

Glazing to meet statutory Health

& Safety requirements

Minor alterations

Internal maintenance and

redecoration. Repair/ replacement of

defective doors and screens

Replacement of broken glass

Sanitary

Doors &

ΑII

Services Lavatories In new buildings provision of all Repair/ replacement of damaged toilet fittings, waste plumbing and sanitary ware, fittings, waste internal drainage. plumbing etc. Large scale toilet refurbishment Small areas of refurbishment Provision of disabled facilities. Repair/ replacement of damaged and specialist facilities related to fittings, waste plumbing etc. pupils with statements Kitchens Kitchens in new buildings. Maintain kitchen to requirements of complete with fittings, equipment, waste plumbing and internal Cleaning out drainage systems drainage. Internal finishes and Redecoration decorations. General refurbishment Repairs Repairs/ replacement parts Large and costly items of equipment Mechanical services Heating/ hot Complete heating and hot water General maintenance of all boiler systems to new projects, house plant including replacement water including fuel, storage, controls, of defective parts. Regular cleaning. distribution, flues etc. Energy saving projects Safe removal of old/ damaged Monitoring systems asbestos boiler and pipework insulation, where risk to Health & Health & safety issues Safety. Planned replacement of old Replacement of defective parts boiler/ controls systems past the end of their useful life Emergency replacement of boiler plant/ systems Cold water Provision of cold water services, Maintenance and repair/ storage tanks, distribution, replacement of defective parts such boosters, hose reels etc. in major as servicing pipes. Annual servicing of cold water tanks. projects Distribution on new and major Repairs, maintenance and gas <u>Gas</u> refurbishment's, terminal units safetv All servicing Provision of local ventilation. Repair/ Mechanical ventilation/air <u>Ventilation</u> replacement of defective systems conditioning to major projects and units Swimming pool plant and its Repair/ replacement of parts to Other complete installation, including plant, pumps and controls. Water heat recovery systems treatment equipment and all distribution pipework. Simple heat recovery systems. Solar heating plant and equipment. **Electrical** services Testing/ replacement of distribution General Main switchgear and distribution

in major projects.

boards. The repair and

maintenance of all switchgear and

in temporary buildings. Replacement of obsolete and All testing, earthing and bonding to meet Health & Safety. All servicing. dangerous wiring systems, including distribution boards Control gear, distribution, fixed All testing, repair and replacement Power equipment, protection etc. of small items of equipment **Lighting** Provision of luminaires and Replacement of luminaires, all testing, adjustments and emergency improvements to emergency Other Lightning protection in new build Repair/ replacement Repair and maintenance Alarm systems, CCTV, lifts/ hoists etc., New installation of Repair/ replacement/ maintenance, communication systems, radio/ including all door access systems TV, call, telephone, data transmission, IT etc. and provision in new build. External Works Pavings Provision of new roads, car Maintenance and repair parks, paths, court, terraces, play Car park and playground markings. pitches, steps and handrails, as part of major project, including disabled access Provision of walls, fencing, gates Miscellaneous Maintenance and repair of all and ancillary buildings as part of perimeter/ boundary/ retaining walls, major project fencing and gates. Drainage Drains, soakaways, inspection Maintenance and repair of drains, chambers and sewage plant as gullies, grease traps and manholes part of new projects between buildings and main sewers. Cleaning of the above and unblocking as necessary. Open air pools Structure, Hygiene/ safety in new Hygiene, cleaning, maintenance and build repairs, including replacement parts. Simple energy saving systems. Annual servicing Services Heating mains distribution gas mains water mains electricity mains. renewal of any above.

interconnecting cables including that

PRINCIPLES OF BEST VALUE

This annex sets out in very brief form the basic principles of best value. The council expects Governing Bodies to use these principles:

- 1. This statement is intended to assist schools in considering the relevance of best value principles to the expenditure of funds from their delegated budget share. When submitting annual budget plans, schools are required to say how best value principles are being followed.
- 2. Best value is a statutory duty to deliver services to clear standards, covering both cost and quality, the most effective, economic and efficient means available. Legislation is to place a duty on local authorities to secure best value in respect of the way in which they exercise their functions. The new duty is not intended to apply to those functions which are exercised by the governing bodies of authority maintained schools. However, schools will be encouraged to adopt the best value performance management framework.
- 3. In relation to schools and expenditure from delegated budgets, the main features of best value can be summarised as a need for the governing body of a school to ensure:
 - a. the existence of a programme of performance review which will aim for continual improvement. Existing mechanisms such as school development plans and post-OFSTED inspection plans can be developed to satisfy the requirements for review. The reviews should include:
 - challenging how and why a service is provided (including consideration of alternative providers);
 - comparison of performance against other schools taking into account the views of parents and pupils;
 - mechanisms to consult stakeholders, especially parents and pupils;
 - embracing competition as a means of securing efficient and effective services;
 - b. the development of a framework of performance indicators and targets which will provide a clear practical expression of a school's performance, taking national requirements into account;
 - c. that the following are included in school development plans
 - a summary of objectives and strategy for the future;
 - forward targets on an annual and longer term basis;
 - description of the means by which performance targets will be achieved;
 - a report on current performance

- d. that internal and external audit takes place ensuring that performance information is scrutinised. Authority oversight of school finances provides external review.
- 4. The independent inspection and intervention elements of the best value framework will be the responsibility of other bodies and therefore not relevant to demonstration by a governing body of adherence to best value principles.
- 5. Comparisons and benchmarking are techniques that can assist in moving towards best value. It is recognised that each school is different. This should not prevent schools looking at the way in which their peers deliver services, deploy their resources and staff. Governors, Headteachers and staff have a duty to recognise and learn/share good practice and help drive out bad practice and waste.
- 6. Further guidance relating to Value for Money and Best Value can be found at http://www.dfes.gov.uk/valueformoney/index.cfm?action=BestValue.Default. Schools can also benchmark against other similar schools at https://sfb.teachernet.gov.uk/login.aspx.

PAYMENT TO SCHOOLS PURCHASING / NOT PURCHASING THE COUNCIL'S PAYROLL SERVICE

There will be two different arrangements depending on whether the school has purchased the Council's payroll service or not.

1. For schools not purchasing the Council's Payroll Service

During the financial year the schedule of payments of school budget shares will be made in equal installments for each calendar month payable to each school on or before 13th of each month.

2. For Schools purchasing the Council's Payroll Service

During the current financial year the schedule of payments of school budget shares will be made in equal installments for each calendar month payable less amounts outstanding in respect of payroll costs.

APPLICATIONS OF SCHEMES FOR FINANCING SCHOOLS TO THE COMMUNITY FACILITIES POWER

Schools, which choose to exercise the power conferred by s.27 (1) of the Education Act 2002 to provide community facilities will be subject to a range of controls. First, regulations made under s.28 (2), if made, can specify activities, which may not be undertaken at all under the main enabling power. Secondly, the school is obliged to consult its local authority and have regard to advice from the authority. Thirdly, the Secretary of State issues guidance to governing bodies about a range of issues connected with exercise of the power, and a school must have regard to that.

However, under s.28(1), the main limitations and restrictions on the power will be those contained in the maintaining local authority's scheme for financing schools made under section 48 of the School Standards and Framework Act 1998. Paragraph 2 of Schedule 3 to the Education Act 2002 extends the coverage of schemes to the powers of governing bodies to provide community facilities.

Schools are therefore subject to prohibitions, restrictions and limitations in the scheme for financing schools.

This section of the scheme does not extend to joint-use agreements; transfer of control agreements, or agreements between the Authority and schools to secure the provision of adult and community learning.

LIST OF SCHOOLS WHICH THE AUTHORITY WILL BE MAINTAINING

DCSF	
No.	SCHOOL

PRIMARY	Y SCHOOLS	
2808	Allen Edwards Primary School	
3307	Archbishop Sumner CE Primary School	
2022	Ashmole Primary School	
2897	Bonneville Primary School	
3324	Christ Church Brixton C E School	
3329	Christ Church Streatham C E School	
2115	Clapham Manor School	
5202	Corpus Christi Catholic Primary School	
2783	Crown Lane Primary School	
5207	Durand Primary School	
2794	Elm Wood Primary School	
2785	Fenstanton Primary School	
2836	Glenbrook Primary School	
2265	Granton Primary School	
2292	Heathbrook Primary School	
2295	Henry Cavendish Primary School	
2901	Henry Fawcett Primary School	
2868	Herbert Morrison Primary School	
2898	Hillmead Primary School	
2900	Hitherfield Primary School	
3621	Holy Trinity C E Primary School	
5205	Immanuel & St Andrew Primary School	
2331	Jessop Primary School	
2332	Johanna Primary School	
3000	Jubilee Primary School	
5209	Julians Primary School	
2903	King's Avenue Primary School	
2359	Kingswood Primary School	
2371	Lark Hall Primary School	
2905	Loughborough Primary School	
3375	Macauley C E Primary School	
3642	Orchard Primary School	
2459	Paxton Primary School	
2504	Richard Atkins Primary School	
2899	Rosendale Primary School	
5204	St Andrew's Catholic Primary School	
3403	St Andrew's C E Primary School	
5201	St Anne's Catholic Primary School	
5203	St Bede's Catholic Infant School	
5200	St Bernadette's Catholic Junior School	
3641	St Helen's Catholic School	
3457	St John The Divine C E Primary School	
5457	St John's (Angell Town) C E Primary	
3466	School	

DCSF No.	SCHOOL

3493	St Leonard's C E Primary School
3499	St Luke's C E Primary School
3502	St Mark's C E Primary School
	St Mary's Roman Catholic Primary
5208	School
3589	St Saviours C E Primary School
3596	St Stephen's C E Primary School
2902	Stockwell Primary School
2895	Streatham Wells Primary School
2575	Sudbourne Primary School
2578	Sunnyhill Primary School
2591	Telferscot Primary School
5206	The Reay Primary School
2617	Vauxhall Primary School
2626	Walnut Tree Walk Primary School
2657	Woodmansterne Primary School
2664	Wyvil Primary School

NURSERY SCHOOLS		
1043	Effra Nursery	
1049	Ethelred Nursery	
1058	Holmewood Nursery	
1055	Maytree Nursery	
1027	Triangle Nursery	

SECONDARY SCHOOLS	
5403	Archbishop Tennison's CE
5402	Bishop Thomas Grant RC
4509	Charles Edward Brooke
5402	Dunraven
5400	La Retraite RC
4321	Lilian Baylis
5405	London Nautical
4223	Norwood
5404	St Martin-the-fields CE
4322	Stockwell Park
4731	The Elmgreen School

SPECIAL SCHOOLS		
7115	Elm Court	
7001	Lansdowne	
7194	The Livity	
7195	The Michael Tippett	
5950	Turney	