

# SECTION 52 BUDGET STATEMENT 2009/10

LAMBETH SCHOOLS FINANCE

# Pages

Part A: Section 52 Budget Statement 2009 - 2011	3 - 87
Part B: Fair Funding: Resource Allocation Formula 2009 - 2011	88- 107
Part C: Section 48 Scheme for Financing Schools 2009 - 2011	108 - 158



# Section 52 Budget Statement 2009/2010

# 1. Introduction

Under Section 52 of the School Standards and Framework Act 1998 all and subsequent regulations, every Local Authority (LA) is required to prepare, before the beginning of each financial year a budget statement for that year. This document is the 2009/2010 Section 52 Budget Statement for Lambeth Children and Young People's Service.

The purpose of the statement is to provide information on the Authority's planned spending for 2009/2010 and illustrates:

- How much the LA intends to spend on the local authority Budget outside the Schools Block;
- How much the LA is proposing to retain centrally within the Schools Block for school services;
- How the local formula is working to produce budget shares for each school in the LA's area.

The presentation of the Section 52 tables for 2009/10 is formatted in accordance with the 2004 Regulations and complies with Department for Education and Skills prescribed regulations and guidance.

From 2008, schools will have multiple year budgets, enabling them to plan further ahead, to take better long term decisions, to use their budgets more efficiently and strategically over a number of financial periods. Therefore, this booklet also contains provisional budget details for 2009/10 and 2010/2011.

### 2. Format of the Statement

Budget statements must be presented in seven parts for the prescribed period in the order specified:

The Schools Budget Summary Table:

This provides an account of the main sources of funding available to LAs for their schools and any additional funding provided by the LA.

### Table 1 - LA level information:

This table provides an overall picture of the funding being allocated direct to schools, the amount being spent on education centrally and the amount being spent on children's services provision.

### Early Years Table:

This is a new table which provides details of the LAs planned expenditure of how the free entitlement for early education for 3 & 4 year old funding is allocated.

# Youth Service Annex:

This table provides a breakdown of the LA's planned expenditure on its Youth Service.

# Central Expenditure Limit Annex:

This table is designed to demonstrate that the LA is complying with the limit on increases in central expenditure within the Schools Budget.

# Table 2 – School level information summary:

This table is linked to Table 3. It summarises the main formula funding elements and lists the budget share and the per pupil or place share in each school.

# Table 3 – Detailed School level information:

This table shows in detail how the LA's formula (described in Table 4) has been applied to each school to calculate its budget share, including all the relevant factors and lump sums, and the numbers of pupils in each school year used to allocate pupil-led funding.

# Table 4 – Funding Factors Methodology:

The LA is required to set out the detail of every formula factor. Each school must be able to relate its own budget share back to the items set out in this part. The LA must therefore include a complete list of all the factors and values in their formula and details of the funds allocated across all schools according to each factor.

# 3. Definitions

The Dedicated Schools Grant will provide for the same items that were previously resourced through the Schools Formula Spending Share within the local government finance system, and covered by the Schools Budgets set by local councils.

The Schools Budget consists of:

- delegated budgets allocated to individual schools, and
- a budget for other provision for pupils which local authorities fund centrally, such as some Special Educational Needs provision and Pupil Referral Units.

The DSG will therefore provide the funding for the Schools Budget and all of the DSG will need to be spent on the Schools Budget.

# 4. Contacts

If you require further information relating to this statement, please contact:-

Charlene Braithwaite 020 7926 9733

# 2009-2011 Section 52 Budget Statement

The Schools Budget Summary Table

Children, Schools and Families Financial Data Collection

Year		Local Authority Name	Lambeth	Local Authority Number	208	Email Address	dkomolafe@lambeth.gov.uk
Contact	D Komolafe	Tel No.	020 7926 9732	Version No.	1	Completion Date	09/04/09

This table provides an account of the main sources of funding available to the Local Authority to support their Schools Budget, including any additional funding provided by the authority.

		2009-10 (a)	2010-11 (b)
1. [	Dedicated Schools Grant - Local Authority estimate of pupil numbers	29,369	29,435
2. I	Dedicated Schools Grant - Guaranteed Unit of Funding Per Pupil	6,075	6,337
3.a I	Estimated Dedicated Schools Grant	178,424,793	186,535,620
	Academy: Estimated Recoupment from Dedicated Schools Grant (Please show any recoupment from DSG as a negative)	0	0
3.c I	Dedicated Schools Grant, amount brought forward	0	0
4. \$	School Standards Grants - including Personalisation	6,963,526	7,220,211
5. 3	School Development Grant	12,398,244	12,713,576
6. (	Other Standards Fund Grants	9,262,286	10,216,086
7. I	LSC funding	5,040,821	5,804,913
8. I	Local Authority additional contribution	0	25,000
9.	Total funding supporting the Schools Budget (lines 3 to 8)	212,089,670	222,515,406

#### SBS Table Notes

# 2009/2010 Section 52 Budget Statement

Table 1

LA Level Information

### Children, Schools and Families Financial Data Collection

### Table 1 - Local Authority Information

Year	2009-10	Local Authority Name	Lambeth	Local Authority Number	208	Email Address	<u>dkomolafe@lambeth.gov,uk</u>
Contact	D. Komolafe	Tel No.	02079269732	Version No.	1	Completion Date	09/04/09

	Nursery	Primary	Secondary	Special	Gross	Income	Net
1 SCHOOLS BUDGET	(a)	(b)	(c)	(d)	(e)	(f)	(g)
1.0.1 Individual Schools Budget	3,132,700	94,803,078	50,242,265	8,867,616	157,045,659		157,045,659
1.0.2 School Standards Grant - Maintained Schools	104,997	3,159,170	1,315,618	201,868	4,781,653	4,781,653	0
1.0.3 School Standards Grant - Pupil Referral Units	0	17,166	63,902	0	81,068	81,068	0
1.0.4 School Standards Grant (Personalisation) - Maintained Schools		909,736	1,158,549	27,204	2,095,489	2,095,489	0
1.0.5 School Standards Grant (Personalisation) - Pupil Referral Units		1,772	3,544	0	5,316	5,316	0
1.0.6 School Development Grant	105,602	4,254,344	5,577,746	127,704	10,065,396	10,065,396	0
1.0.7 Other Standards Fund Allocation - Devolved	312,677	3,972,298	863,142	91,665	5,239,782	5,239,782	0
1.0.8 Threshold and Performance Pay (Devolved)	0	0	0	0	0		0
1.0.9 Expenditure for Education of Children under 5s in Private/voluntary/independent settings	6,169,500				6,169,500	2,274,500	3,895,000
1.1.1 Support for schools in financial difficulty	0	0	0	0	0	0	0
1.1.2 School-specific contingencies	24,377	720,981	385,927	68,715	1,200,000	0	1,200,000
1.2.1 Provision for pupils with SEN (including assigned resources)	0	0	0	2,070,480	2,070,480	0	2,070,480
1.2.2 Provision for pupils with SEN, provision not included in line 1.2.1	0	0	0	0	0	0	0
1.2.3 Support for inclusion	6,846	375,738	164,301	10,709	557,593	0	557,593
1.2.4 Fees for pupils at independent special schools & abroad	0	0	0	4,102,162	4,102,162	0	4,102,162
1.2.5 SEN transport	0	0	0	0	0	0	0
1.2.6 Fees to independent schools for pupils without SEN	0	0	0	0	0	0	0
1.2.7 Inter-authority recoupment	0	0	0	5,052,529	5,052,529	1,479,661	3,572,868
1.2.8 Contribution to combined budgets	8,140	244,200	130,240	24,420	407,000	0	407,000

1.3.1 Pupil Referral Units	0	1,095,168	3,655,201	0	4,750,369	0	4,750,369
1.3.2 Behaviour Support Services	2,852	156,558	68,459	4,462	232,331	0	232,331
1.3.3 Education out of school	0	0	0	0	0	0	0
1.3.4 14 - 16 More practical learning options			124,765	0	124,765	124,765	0
1.3.5 Central expenditure on education of children under 5s	19,062,912				19,062,912	14,452,912	4,610,000
1.4.1 School Meals - nursery, primary and special schools	82,595	3,682,832		94,174	3,859,601	3,295,310	564,292
1.4.2 Free school meals - eligibility	0	0	0	0	0	0	0
1.4.3 Milk	4,636	88,092		0	92,729	81,663	11,066
1.4.4 School kitchens - repair and maintenance	3,958	176,465		4,512	184,935	0	184,935
	·						•
1.5.1 Insurance	0	0	0	0	0	0	0
1.5.2 Museum and Library Services	0	0	0	0	0	0	0
1.5.3 School admissions	3,215	176,456	77,160	5,029	261,860	0	261,860
1.5.4 Licences/subscriptions	0	0	0	0	0	0	0
1.5.5 Miscellaneous (not more than 0.1% total of net SB)	0	0	0	0	0	0	0
1.5.6 Servicing of schools forums	0	0	0	0	0	0	0
1.5.7 Staff costs - supply cover (not sickness)	0	0	0	0	0	0	0
1.5.8 Supply cover - long term sickness	0	0	0	0	0	0	0
1.5.9 Termination of employment costs	0	0	0	0	0	0	0
	·		·1	L	/ I		
1.6.1 School Development Grant - Non-Devolved	29,454	1,620,622	644,954	37,818	2,332,848	2,332,848	0
1.6.2 Other Standards Fund Allocation - Non-Devolved	50,788	2,794,421	1,112,086	65,209	4,022,504	4,022,504	0
1.6.3 Other Specific Grants	9,114	402,101	244,069	28,042	683,326	683,326	0
1.6.4 Performance Reward Grant	0	0	0	0	0	,	0
	·		L1	L	/ I		
1.7.1 Capital Expenditure from Revenue (CERA) (Schools)	0	0	0	0	0	0	0
1.7.2 Prudential borrowing costs	0	0	0	0	0	0	0
				°	•	•	Ũ
1.8.1 TOTAL SCHOOLS BUDGET	29,114,364	118,651,197	65,831,928	20,884,318	234,481,807	51,016,193	183,465,614
	<u></u>						· · ·

2 OTHER EDUCATION AND COMMUNITY BUDGET

#### SPECIAL EDUCATION

- 2.0.1 Educational Psychology Service
- 2.0.2 SEN administration, assessment and co-ordination

2.0.3 Therapies and other health related services

2.0.4 Parent partnership, guidance and information

2.0.5 Monitoring of SEN provision

2.0.6 Total Special Education

998,694 408,330 590,364 216,632 216,632 0 135,000 0 135,000 49,669 0 49,669 365,939 365,939 0 1,765,934 1,357,604 408,330

#### Learner Support

2.1.1 Excluded pup	oils
--------------------	------

2.1.2 Pupil support

2.1.3 Home to school transport: SEN transport expenditure

- 2.1.4 Home to school transport: other home to school transport expenditure
- 2.1.5 Home to college transport: SEN transport expenditure
- 2.1.6 Home to college transport: other home to college transport expenditure
- 2.1.7 Education Welfare Service
- 2.1.8 School improvement

2.1.9 Total Learner Support

#### ACCESS

- 2.2.1 Asset management education
- 2.2.2 Supply of school places
- 2.2.3 Music services (not Standards Fund supported)

2.2.4 Visual and performing arts (other than music)

2.3.1 Outdoor Education including Environmental and Field Studies (not sports)

#### 2.3.2 Total Access

#### 3 YOUTH AND COMMUNITY

#### Services to young people

3.0.1 Positive activities for young people

- 3.0.2 Positive Activities controlled or shaped by young people
- 3.0.3 Positive Activities for young people on Friday and Saturday nights
- 3.0.4 Youth Work

#### 3.1.1 Adult and Community learning

3.1.2 Connexions

3.1.3 Discretionary Awards

3.1.4 Student Support under new Arrangements and Mandatory Awards

3.1.5 Capital Expenditure from Revenue (CERA) (Youth & Community)

#### 3.1.6 Total Youth and Community

#### 4 YOUTH JUSTICE

4.0.1 Secure accommodation (youth justice)

4.0.2 Youth Offender Teams

4.0.3 Other Youth Justice Services

4.0.4 Total Youth Justice

		454,673	38,367	416,306
0 0	0 0	0	0	0
0 0	0 3,860,571	3,860,571	0	3,860,571
0 0	0 0	0	0	0
		0	0	0
		51,000	0	51,000
		306,427	0	306,427
		3,181,496	568,522	2,612,974
		7,854,168	606,889	7,247,279
		983,562	355,121	628,441
		35,140	0	35,140
		0	0	0
		0	0	0
		0	0	0
		1,018,702	355,121	663,581

1,858,722	1,858,722	0
0	0	0
0	0	0
3,921,808	106,987	3,814,821

672,025	0	672,025
2,527,658	2,527,658	0
0	0	0
473,862	0	473,862
0	0	0
9,454,075	4,493,367	4,960,708

170,702	170,702	0
3,460,122	2,038,071	1,422,051
0	0	0
3,630,824	2,208,773	1,422,051

#### 5 CHILDREN'S AND YOUNG PEOPLE'S SERVICES

#### **Children Looked After**

- 5.0.1 Residential care
- 5.0.2 Fostering services
- 5.0.3 Other children looked after services
- 5.0.4 Secure accommodation (welfare)
- 5.0.5 Short breaks (respite) for looked after disabled children
- 5.0.6 Children placed with family and friends
- 5.0.7 Advocacy services for children looked after
- 5.0.8 Education of looked after children
- 5.0.9 Leaving care support services
- 5.0.10 Total Children Looked After
  - Children and Young People's Safety
- 5.1.1 Child death review processes
- 5.1.2 Preventative services (formerly the children's fund)
- 5.1.3 LA functions in relation to child protection
- 5.1.4 Local safeguarding childrens board
- 5.1.5 Total Children and Young People's Safety

#### Family Support Services

- 5.2.1 Direct payments
- 5.2.2 Short breaks (respite) for disabled children
- 5.2.3 Home care services
- 5.2.4 Equipment and adaptations
- 5.2.5 Other family support services
- 5.2.6 Substance misuse services (Drugs, Alcohol and Volatile substances)
- 5.2.7 Contribution to health care of individual children
- 5.2.8 Teenage pregnancy services
- 5.2.9 Total Family Support Services

#### Asylum seekers

5.3.1 Asylum seeker services - children
5.3.2 Unaccompanied asylum children
5.3.3 Accommodation
5.3.4 Assessment and care management

5.3.5 Total Asylum Seekers

	8804150	222630	8,581,520
	17,627,261	723,170	16,904,090
	735,988	0	735,988
	454,636	0	454,636
	322,473	0	322,473
	0	0	0
	0	0	0
)	60,900	0	60,900
	1,269,490	0	1,269,490
	29,274,897	945,800	28,329,097

747

41,038

19,115

95,904	46,690	49,214
1,048,558	1,026,558	22,000
1,825,028	0	1,825,028
153,522	47,198	106,324
3,123,012	1,120,446	2,002,566

403,715	0	403,715
168,570	0	168,570
1,029,933	0	1,029,933
3,308	0	3,308
1,290,082	0	1,290,082
0	0	0
1,236,099	1,236,099	0
337,000	337,000	0
4,468,707	1,573,099	2,895,608

0	0	0
0	0	0
1,296,658	786,422	510,236
777,645	0	777,645
2,074,303	786,422	1,287,881

#### Other Children's and Families Services

5.4.1 Adoption services

- 5.4.2 Special guardianship support
- 5.4.3 Other children's and families services
- 5.4.4 Total Other Children's and Families Services

#### Children's Services Strategy

5.5.1 Children's and young people's plan	
--	--

5.5.2 Children's social care workforce grant

5.5.3 Partnership costs

5.5.4 Central commissioning function

5.5.5 Commissioning and social work

5.5.6 Total Children's Services Strategy

5.6.1 Capital Expenditure from Revenue (CERA) (Children's and young people's services)

#### 6 Local Authority Education Functions

- 6.0.1 Statutory / Regulatory Duties
- 6.0.2 Premature retirement costs / Redundancy costs
- $6.0.3 \ {\mbox{Existing Early Retirement Costs}} \ (\mbox{commitments entered into by 31/3/99})$
- ${\small 6.0.4 Residual pension liability (e.g. FE, Careers Service, etc.)}$
- 6.0.5 Joint use arrangements
- 6.0.6 Insurance
- 6.0.7 Monitoring national curriculum assessment
- 6.0.8 Total Local Authority Education Functions

#### Specific Grants and Specific Formula Grants

6.1.1 School Development Grant - non-devolved

6.1.2 Other Standards Fund Allocation - non-devolved

6.1.3 Other Specific Grant

6.1.4 Total Specific Grants

6.2.1 Capital Expenditure from Revenue (CERA) (LA Education Functions)

1,658,812	29,944	1,628,868
526,849	0	526,849
1,001,423	283,658	717,765
3,187,084	313,602	2,873,482

299,178	0	299,178
239,000	239,000	0
1,189,300	775,000	414,300
409,682	0	409,682
9,427,688	526,785	8,900,903
11,564,849	1,540,785	10,024,064

0	0	0
U	0	0

2,797,320	789,930	2,007,390
1,408,201	0	1,408,201
607,604	0	607,604
0	0	0
0	0	0
251,720	0	251,720
163,962.09	3,339.35	160,623
5,228,807	793,269	4,435,538

372,000	372,000	0
0	0	0
0	0	0
372,000	372,000	0

0	0	C

7.1.1 Total Schools Budget, Special Education, Learner Support, Access and Youth and Community Budget (Inc 1.8.1 + 2.0.6 + 2.1.9 + 2.3.2 + 3.1.6)	254,574,686 56,879,901 197,694,785	
7.1.2 Total Youth Justice, Children and Young People's Services Budget (including CERA) (lines 4.0.4 + 5.0.10 + 5.4.4 + 5.5.6 + 5.6.1)	57,323,676 8,488,927 48,834,749	
7.1.3 Total LA Education Functions Budget (Including CERA) plus (Lines 6.0.8 + 6.1.4 + 6.2.1)	5,600,807 1,165,269 4,435,538	
8 Total Education, Community, Youth Justice, Children and Young People's Services and Local Authority Ed Budget (lines 7.1.1 + 7.1.2 + 7.1.3)	ucation Functions	317,499,170 66,534,097 250,965,072
9 Capital Expenditure (excluding CERA)	102,875 2,323,748 986,518 179,06	2 3,592,203 3,592,202 1
MEMORANDUM ITEMS 10 Expenditure covered by LSC Grant - Include below the part of the expenditure recorded in individual lines i by the Learning and Skills Council.	n the Schools budget that is supported	
10a.1 SIXTH FORM - Allocation from LSC for 16+ funding for secondary schools (included in expenditure 1.0.1 column 10a.2 SIXTH FORM - Allocation from LSC for 16+ funding for special schools (included in expenditure 1.0.1 column (d))	4,831,859	4,831,859         4,831,859         0           0         0         0         0
10b.1 Sixth form element included at 1.2.1 above for pupils with and without statements	0 645.22	3 645,223 645,223 0
10b.2 Sixth form element included at 1.2.2 above for pupils with SEN, provision not included in line 1.2.1		
10b.3 Sixth form element included at 1.2.4 above for pupils at independent special schools and abroad	0	
	0	

181,982

181,982

181,982

10b.4 Sixth form element included at 1.2.6 above for pupils at independent schools (pupils without SEN)

10c.1 LSC Threshold and Performance Pay Costs (included in expenditure at 1.0.1 columns c and d)

10c.2 LSC Threshold and Performance Pay Costs (included in expenditure at 1.0.8 columns c and d)

	nation you provide in this se			
LSC Schools	£4,858,839			
LSC CRI	£645,223			
LSC Total	£5,040,821			
DSG ISB	£152,004,838			
DSG PVI	£3,895,000			
DSG Cont	£1,607,000			
DSG CRI	£20,917,955			
SG Total	£178,424,793			

# EARLY YEARS ANNEX: FUNDING PERIOD 2 (2009-10)

Children, Schools and Families Financial Data Collection

Annex to Table 1: Early Years Expenditure

Year	2009-10	Local Authority Name	Lambeth	Local Authority Number	208	E-Mail Address	<u>dkomolafe@lambet</u> <u>h.gov.uk</u>
Contact	D Komolafe	Tel No.	020 9726 9732	Version No.	1	Completion Date	09/04/2009

#### EARLY YEARS EXPENDITURE ON THE FREE ENTITLEMENT

Expenditure on the free entitlement delegated to early years providers

EY1.1 Maintained nursery schools

EY1.2 Maintained nursery classes in primary schools

EY1.3 Private, Voluntary and Independent Providers

EY1.4 Total 2009-10 expenditure on the free entitlement delegated to early years providers

#### Method of counting children for funding the free entitlement

EY2.1 Maintained nursery schools

- EY2.2 Maintained nursery classes in primary schools
- EY2.3 Private, Voluntary and Independent Providers

#### Hourly rate at which the Local Authority funds providers for the free entitlement

EY3.1 Maintained nursery schools

EY3.2 Maintained nursery classes in primary schools

- EY3.3.1 Private, Voluntary and Independent Providers (average rate)
- EY3.3.2 Private, Voluntary and Independent Providers (minimum rate)
- EY3.3.3 Private, Voluntary and Independent Providers (maximum rate)

#### Central Expenditure in respect of the free entitlement to early years

- EY4.1 Maintained nursery schools
- EY4.2 Maintained nursery classes in primary schools
- EY4.3 Private, Voluntary and Independent Providers
- EY4.4 Total 2009-10 central expenditure in respect of early years education

#### January 2009 pupil count: children accessing the free entitlement (PTE)

- EY5.1 Maintained nursery schools
- EY5.2 Maintained nursery classes in primary schools
- EY5.3 Private, Voluntary and Independent Providers
- EY5.4 Total 2009-10 children accessing the free entitlement (PTE)

3,352,812
7,896,006
6,259,500
17,508,318

a) Counting	
Places	
Places	
Participation	

b) Funding							
Places							
Places							
Participation							

9.25
4.90
4.81
4.00
4.81

2,190,432
9,740,039
7,132,441
19,062,912

712.00
3166.00
2318.40
6196.40

# CENTRAL EXPENDITURE LIMIT ANNEX: FUNDING PERIODS 2 & 3 (2009-10 TO 2010-11)

Children,	Schools and Fam	ilies Fin	ancial Dat	a Collec	ction		Anne	x to Table 1: Central Expenditure Lim
Year	Local 9-10 to 2010 Authority I Name		ority Lambeth		Local Authority Number	208	E-Mail Address	dkomolafe@lambeth.gov.uk
Contact	D Komolafe Tel No	o.	020 7926	9732	Version No.	1	Completion Date	09/04/2009
	tral Expenditure L	.imit =	(A+B)/((	C+D)	must be greater than or equal to	E/F		Schools Budget = DSG + LSC + LA Contributions
					2000 40		2010 11	SECTION 52 Reference
Post 16 fun Local Autho	Schools Budget (pre 1 nding from the LSC de ority Contribution (del forward (delegated to	elegated to	schools)	i) ii) iii) iv)	2009-10 152,004,838 5,040,821 0 0 0		<b>2010-11</b> 158,882,380 4,960,208 0 0 0	
,	i) iii) and iv) luntary and Independ	ent Provid	ers	A B	157,045,659 3,895,000		163,842,587 4,156,355	
Local Author	rally retained budgets ority Contribution (as forward (not delegate OPOSED SCHOOLS	part of the	e centrally ols) (may l	A+B v) vi) vii) E	160,940,659 22,524,955 0 0 183,465,614 2008-09		167,998,942 23,466,261 25,000 0 191,490,203 2009-10	
Post 16 fun Local Autho	Schools Budget (pre 1 nding from the LSC de ority Contribution (del forward (delegated to	elegated to	schools)	viii) ix) x) xi)	145,745,972 4,658,072 0 0		152,004,838 5,040,821 0 0	
	ix) x) and xi) luntary and Independ	ent Provid	ers	C D	150,404,044 3,300,000		157,045,659 3,895,000	
Local Author	ally retained budgets ority Contribution (as forward (not delegate <b>HOOLS BUDGET</b>	part of the	centrally	C + D xii) xiii) xiv) F	153,704,044 19,618,119 1,450,000 0 174,772,163		160,940,659 22,524,955 0 183,465,614	
	e Increase in ISB and e Increase in Schools			xv) xvi)	4.7% 5.0%		4.4% 4.4%	
	entral Expenditure L			xvii)	Yes		No	
	reach is shown, has /linute of meeting	this been	agreed v	xviii) xix)	YES 24 March 2009 @ Lambeth Schools Forum		NO BREACH	

# 2009/2010 Section 52 Budget Statement

Table 2

School level information summary

Children, Schools and Families Financial Data Collection Table 2 - School Level Information										
Year	2009-10	Local Authority	Lambeth	Local Authority	208	Email Address	Dkomolafe@lambeth.gov			
Contact	D Komolafe	Tel No.	020 7926 9732	Version No.	1	Completion Date	09/04/2009			

		Nursery / Primary / Secondary schools		(3) Total age- weighted funding	(4) Total Additional Pupil Led Funding	(5) Total LSC Funding	(6) Total AEN- Learning needs associated with EAL	(7) Total AEN - Identified Special Educational Needs (pupil- Ied)	(8) Total Identified Special Educational Needs (non pupil-led)	(9) Total AEN - Other learning needs	(10) Total AEN - Social Need	(11) Total Site- specific factors (Including pupil-led)	(12) Total School- specific factors (including pupil led)	(13) Total budget adjustments	(14) Minimum funding guarantee	(15) TC	DTAL BUDGET	SHARE	(18) MFG VARIATION APPLIED?
	column for Authorities	(1) School name	(2) DCSF Number	£	£	£	£	£	£	£	£	£	£	£	£	£	January 2009 Pupil Count (ETE	(17) £ per pupil	APPLIED FOR ANY OF YOUR SCHOOLS CAN YOU PLEASE PROVIDE MORE INFORMATION
Pupil-Led	1	Nursery Schools																	
Pupil-Led		Effra Nursery School and Early Years Centre	1043	442,904	189,608		0	20,237	29,689	0	12,639	13,050	50,499	0	0	758,625	91	8,337	No Variation Applied
Pupil-Led		Ethelred Nursery School and Childrens' Centre	1049	267,689	115,805		0	12,300	29,689	0	16,076	10,874	58,384	0	0	510,817	55	9,288	No Variation Applied
Pupil-Led		Holmewood Nursery School	1058	435,603	189,444		C	12,300	29,689	0	22,044	12,690	58,008	0	0	759,779	90	8,489	No Variation Applied
Pupil-Led		Maytree Nursery School	1055	294,458	126,387		0	44,049	29,689	0	17,343	8,396	50,172	0	3,081	573,574	61	9,481	No Variation Applied
Pupil-Led		Triangle Nursery School	1027	292,025	126,332		0	12,300	29,689	0	13,599	7,935	48,023	0	0	529,903	60	8,832	No Variation Applied
		• • •				•													· · · · ·
		(31) Total/average Nursery Schools		1,732,679	747,576		C	101,187	148,446	0	81,700	52,945	265,086	0	3,081	3,132,700	356	8,800	
					•														
		Primary Schools																	
		Allen Edwards Primary School	2808	1,475,733	50,780		0	118,421	0	0	172,912	46,848	101,997	0	0	1,966,691	416	4,733	No Variation Applied
		Archbishop Sumner Church of England Primary School	3307	800,580	27,574		C	102,052	0	0	55,686	9,694	49,685	0	28,995	1,074,266	225	4,775	No Variation Applied
		Ashmole Primary School	2022	787,673	27,115		C	72,227	0	0	70,666	25,223	64,386	0	0	1,047,289	222	4,728	No Variation Applied
		Bonneville Primary School	2897	1,470,446	51,412		C	151,328	0	0	105,865	50,043	85,098	Ö	0	1,914,193	416	4,601	No Variation Applied
		Christ Church (Brixton) Church of England Primary School	3324	654,758	21,900		C	68,646	0	0	73,916	27,923	111,595	0	20,999	979,737	183	5,354	No Variation Applied
		Christ Church (Streatham) Church of England Primary School	3329	724,516	26,527		C	34,633	0	0	39,942	8,638	58,776	0	14,223	907,255	208	4,362	No Variation Applied
		Clapham Manor Primary School	2115	1,556,757	54,797		C	121,405	0	0	100,413	62,189	152,359	Ö	0	2,047,921	441	4,644	No Variation Applied
		Corpus Christi Catholic Primary School	5202	1,281,336	44,285		0	50,495	0	0	42,457	16,918	113,430	0	0	1,548,922	361	4,291	No Variation Applied
		Crown Lane Primary School	2783	1,425,451	49,449		0	199,043	0	0	153,070	31,797	104,420	0	0	1,963,230	402	4,884	No Variation Applied
		Durand Primary School	5207	2,963,159	100,556		0	151,021	0	0	160,515	43,425	232,191	0	0	3,650,866	830	4,399	No Variation Applied
		Elm Wood School	2794	885,479	28,208		0	110,885	0	0	74,202	46,768	79,281	0	0	1,224,824	247	4,969	No Variation Applied
		Fenstanton Primary School	2785	1,906,436	66,485		0	275,214	0	0	260,403	47,243	116,252	0	0	2,672,032	539	4,962	No Variation Applied
		Glenbrook Primary School	2836	1,351,488	70,867		C	168,056	0	0	136,182	55,598	101,354	0	27,732	1,911,278	383	4,990	No Variation Applied
		Granton Primary School	2265	1,518,790	53,593		0	104,679	0	0	123,608	33,136	85,340	0	10,547	1,929,694	430	4,488	No Variation Applied
		Heathbrook Primary School	2292	1,310,599	45,742		C	106,174	0	0	93,646	50,007	96,934	0	3,624	1,706,726	371	4,607	No Variation Applied
		Henry Cavendish Primary School	2295	1,477,901	49,534		C	84,128	0	0	55,731	48,877	68,859	0	15,572	1,800,602	412	4,376	No Variation Applied
		Henry Fawcett Primary School	2901	1,240,512	42,392		C	132,394	0	0	133,346	49,748	85,294	0	0	1,683,686	349	4,831	No Variation Applied
		Herbert Morrison Primary School	2868	667,435	22,275		0	36,735	0	0	54,479	22,621	107,951	0	0	911,495	i 186	4,901	No Variation Applied
		Hill Mead Primary School	2898	1,632,854	53,599		0	102,727	0	0	157,975	54,224	107,342	0	51,875	2,160,595	453	4,775	No Variation Applied
		Hitherfield Primary School	2900	1,564,114	52,837		C	171,996	0	0	129,488	44,503	90,261	0	1,325	2,054,523	437	4,701	No Variation Applied
		Holy Trinity Church of England Primary School	3621	1,408,241	51,643		0	97,961	0	0	85,669	24,621	63,264	0	0	1,731,400	404	4,286	No Variation Applied
		Immanuel and St Andrew Church of England Primary School	5205		28,894		C	95,898	0	0	51,137	10,076	61,992	0	0	1,112,425	241		No Variation Applied
		Iqra Primary School	3643		15,271		C	27,535	0	0	55,855	24,187	103,400	0	0	678,758			No Variation Applied
		Jessop Primary School	2331	927,683	29,003		C	49,588	0	0	84,224	59,966	80,205	0	0	1,230,667	252		No Variation Applied
		Johanna Primary School	2332		22,714		0	49,318	0	0	68,400	27,589	94,552	0	3,886	959,838	1		No Variation Applied
		Jubilee Primary School	3000	1 100	52,579		0	518,758	178,135	0	151,403	78,024	137,111	0	24,312	2,611,408	430		No Variation Applied
		Julian's School	5209	836,839	30,832		0	39,577	0	0	55,406	15,261	43,242	0	0	1,021,157	238	4,291	
		Kings Avenue School	2903		115,621		0	347,763	178,135	0	204,591	82,951	165,583	0	0	3,021,936	542		No Variation Applied
		Kingswood Primary School	2359	1	55,081		0	154,328	0	0	133,050	46,502	91,550	0	79,391	2,275,618	475	1	No Variation Applied
		Lark Hall Primary School (Including Lark Hall Centre for Pupils With Autism)	2371	1,396,186	49,953		0	794,220	301,840	0	146,386	77,254	141,922	0	0	2,907,760	402		No Variation Applied
		Loughborough Primary School	2905	1. 1	55,218		0	132,131	0	0	147,124	55,358	103,852	0	4,504	2,146,181	459		No Variation Applied
	L	Macaulay Church of England Primary School	3375	772,795	26,542		0	80,850	0	0	28,534	11,141	45,805	0	0	965,667	217	4,450	No Variation Applied

									Memoran	dum Items					
							Grants						Other		
							Grand						ounor		
		Nursery / Primary / Secondary schools		(19) SCHOOL STANDARDS GRANT	(20) SCHOOL STANDARDS GRANT (PERSONALI SATION)	(21) SCHOOL DEVELOPME NT GRANT - MAIN 2008- 09	(22) SCHOOL DEVELOPME NT GRANT - MAIN 2009- 10	(23) SCHOOL DEVELOPME NT GRANT - OTHER 2009- 10	(24) OTHER STANDARDS FUND ALLOCATIO N	(25) THRESHOLD AND PERFORMA NCE PAY	(26) SUPPORT FOR SCHOOLS IN FINANCIAL DIFFICULTY	(27) NOTIONAL SEN BUDGET	(28) LSC Pupils (January 2009)	(29) SCHOOL OPENING / CLOSING	(30) DATE OPENING / CLOSING
	Sorting column for Authorities	(1) School name	(2) DCSF Number	£	£	£	£	£	£	£	£	£		C OR O	dd mmm yy
	1														
Pupil-Led	-	Nursery Schools	1			9	r	r			r			-	
Pupil-Led	-	Effra Nursery School and Early Years Centre	1043	23,605		19,721	24,682	0	65,092	0	0	49,927			
Pupil-Led	-	Ethelred Nursery School and Childrens' Centre	1049	19,045		14,168	16,722	0	48,310	0	0	41,989			
Pupil-Led		Holmewood Nursery School	1058	23,007		18,099	23,445	0	72,200	0	0	41,989			
Pupil-Led		Maytree Nursery School	1055	19,803		17,785	21,256	0	63,849	0	0	73,738			
Pupil-Led		Triangle Nursery School	1027	19,536		16,724	19,497	0	63,227	0	0	41,989			
		(31) Total/average Nursery Schools		104,997		86,497	105,602	0	312,677	0	0	249,633		1	
		Primary Schools													
		Allen Edwards Primary School	2808	62.243	25,402	38,028	63,562		97.564	0	0	118,421			
		Archbishop Sumner Church of England Primary School	3307	39,165	11.315	24.250	193.319	0	33,247	0	0	102.052			
		Astmole Primary School	2022	39,103	9,100	24,230	36,433		54,179	0	0	72,227			
		Bonneville Primary School	2022 2897	62.052	21.294	39,437	103.906	0	64.888	0	0	151,328			
		Christ Church (Brixton) Church of England Primary School	3324	35,966	9,292	21,319	33,895	0	48,665	0	0	68,646			
		Christ Church (Streatham) Church of England Primary School	3324	35,966	6,331	21,319 22,046	33,895	0	24,268	0	0	34,633			
		Clapham Manor Primary School	2115	64,929	20,779	37,132	115,570	0	70,042	0	0	121,405			
		Corpus Christi Catholic Primary School	5202	55,427	8,245	32,907	52,352	0	60,234	0	0	50,495			
		Corpus Christi Carlolic Primary School Crown Lane Primary School	2783	60,298	30,415	32,907	108,410	0	90,839	0	0	199.043			
		Durand Primary School						0		0	0				
			5207	111,004	33,167	62,390	85,537	0	139,959	0	0	151,021			
		Elm Wood School	2794	43,310	11,621	23,368	45,446	0	41,337	0	0	110,885			
		Fenstanton Primary School	2785	78,144	39,615 24,587	53,072	80,247	0	139,125	0	0	275,214			
		Glenbrook Primary School	2836	57,710	1	47,271	125,154	0	79,055	0	0	168,056			
		Granton Primary School	2265	63,817	17,199	32,168	48,516	0	53,910	0	0	104,679			
		Heathbrook Primary School	2292	56,340	15,439	34,458	125,568	0	74,565	0	0	106,174			
		Henry Cavendish Primary School	2295	61,426	11,099	34,051	113,271	0	69,880	0	0	84,128			
		Henry Fawcett Primary School	2901	53,853	26,202	38,692	58,366	0	89,802	0	0	132,394			
	<u> </u>	Herbert Morrison Primary School	2868	34,254	8,564	23,026	33,609	0	51,534	0	0	36,735			
		Hill Mead Primary School	2898	66,215	25,811	46,764	79,226	0	98,558	0	0	102,727			
		Hitherfield Primary School	2900	64,720	20,772	39,274	141,508	0	94,418	0	0	171,996			
		Holy Trinity Church of England Primary School	3621	60,397	18,520	34,886	49,029	0	42,638	0	0	97,961			
		Immanuel and St Andrew Church of England Primary School	5205	41,950	9,871	0	68,561	0	52,974	0	0	95,898			
		Igra Primary School	3643	27,011	3,135	23,843	28,515	0	17,000	0	0	27,535		0	1/9/200
		Jessop Primary School	2331	46,452	13,058	28,056	45,397	0	24,941	0	0	49,588			
		Johanna Primary School	2332	37,286	10,251	26,251	46,270	0	49,468	0	0	49,318			
		Jubilee Primary School	3000	63,746	18,261	38,460	54,394	0	79,464	0	0	696,893			
		Julian's School	5209	42,461	4,797	24,142	70,588	0	17,000	0	0	39,577			
		Kings Avenue School	2903	76,243	36,906	43,405	65,532	0	136,748	0	0	525,898			
		Kingswood Primary School	2359	71,266	23,851	43,447	117,984	0	54,063	0	0	154,328			
		Lark Hall Primary School (Including Lark Hall Centre for Pupils With Autism)	2371	60,504	29,666	49,438	93,269	0	124,181	0	0	1,096,060			
		Loughborough Primary School	2905	66,712	27,579	42,303	64,145	0	88,798	0	0	132,131			
		Macaulay Church of England Primary School	3375	38,532	5,222	22,027	79,934	0	38,288	0	0	80,850			

	Nursery / Primary / Secondary schools		(3) Total age- weighted funding	(4) Total Additional Pupil Led Funding	(5) Total LSC Funding	(6) Total AEN- Learning needs associated with EAL	(7) Total AEN - Identified Special Educational Needs (pupil- Ied)	(8) Total Identified Special Educational Needs (non pupil-led)	(9) Total AEN - Other learning needs	(10) Total AEN - Social Need	(11) Total Site- specific factors (Including pupil-led)	(12) Total School- specific factors (including pupil led)	(13) Total budget adjustments	(14) Minimum funding guarantee	(15) TOT	AL BUDGET S	HARE	(18) MFG VARIATION APPLIED?
Sorting column for Authorities own use	(1) School name	(2) DCSF Number	£	£	£	£	£	£	£	£	£	£	£	£	£	(16) January 2009 Pupil Count (FTE registered pupils)	(17) £ per pupil	IF A VARIATION HAS BEEN APPLIED FOR ANY OF YOUF SCHOOLS CAN YOU PLEASE PROVIDE MORE INFORMATIC IN THE NOTES AREA TO THIS TABLE
	Orchard School	3642	574,029	20,614		0	54,479	0	0	85,609	23,695	95,977	0	0	854,404	164	5,210	No Variation Applied
	Paxton Primary School	2459	772,598	26,138		0	61,635	0	0	44,245	24,679	45,549	0	18,769	993,613	216	4,600	No Variation Applied
	Richard Atkins Primary School	2504	1,232,400	92,000		0	113,703	0	0	135,959	49,811	111,296	0	0	1,735,169	348		No Variation Applied
	Rosendale Primary School	2899	2,281,601	81,650		0	111,510	0	0	65,601	77,634	61,941	0	20,920	2,700,857	650		No Variation Applied
	St Andrew's Catholic Primary School	5204	1,561,191	55,032		0	75,107	0	0	48,084	8,898	99,887	0	30,341	1,878,539	443	1 -	No Variation Applied
	St Andrew's Church of England Primary School	3403	708,094	25,848		0	44,153	0	0	80,077	19,461	48,269	0	0	925,903	203		No Variation Applied
	St Anne's Catholic Primary School	5201	1,401,048	49,837		0	106,078	0	0	124,941	16,203	77,347	0	37,996	1,813,450	399		No Variation Applied
	St Bede's Catholic Infant School	5203	762,909	22,126		0	39,824	0	0	55,040	9,263	103,281	0	10,853	1,003,298	199		No Variation Applied
	St Bernadette Catholic Junior School	5200	761,957	31,489		0	68,429	0	0	45,218	10,442	75,095	0	0	992,631	232		No Variation Applied
	St Helen's Catholic School	3641	1,042,633	36,318		0	51,371	0	0	107,699	13,708	82,192	0	499	1,334,420	294		No Variation Applied
	St John the Divine Church of England Primary School	3457	835,065	28,478		0	46,528	0	0	77,027	22,220	62,835	0	0	1,072,153	234		No Variation Applied
	St John's Angell Town Church of England Primary School St Jude's Church of England Primary School	3466 3491	778,181	26,393 26,081			61,523 44,475	0	0	73,839 45,531	9,369 11,392	61,061 49,182	0	43,645	1,054,010 889,025	218 205		No Variation Applied No Variation Applied
	St Jobe's Church of England Primary School St Leonard's Church of England Primary School	3491	698,242	26,061			44,475	0	0	31.692	10,592	49,182	0	-	876,982	205		No Variation Applied
	St Luke's Church of England Primary School	3493	695,483	25,441			77,904	0	0	32,350	8,248	48,298	0	44	887,837	200		No Variation Applied
	St Eaks Charch of England Primary School	3499	667,304	23,475			56,069	0	0	50,611	19,405	43,290	0	2,102	863,228	200		No Variation Applied
	St Mary's Roman Catholic Primary School	5208	1,215,781	41,893			44,245	0	0	81,479	16,691	91,600	0		1,491,689	342		No Variation Applied
	St Saviour's Church of England Primary School	3589	713,284	26,177		0	34,807	0	0	32,296	20,526	40,987	0	0	868,077	205		No Variation Applied
	St Stephens Church of England Primary School	3596	713,204	20,177		0	82,604	0	0	73,963	11,051	40,987	0	0	990,057	203		No Variation Applied
	Stockwell Primary School	2902	1,641,426	55,748		0	131,881	0	0	131.621	54,480		0	0	2,121,067	460		No Variation Applied
	Streathan Wells Primary School	2895	837,824	28,604		0	67,590	0	0	45,586	24,279	62,024	0	-	1,065,908	235	1.	No Variation Applied
	Sudbourne Primary School	2575	1,182,511	41,170		0	128,456	0	0	79,177	36,793	56,930	0	0	1,525,036	334		No Variation Applied
	Sunnyhill Primary School	2578	1,449,065	48,966		0	126,761	0	0	121,646	42,816	88,177	0	33,571	1,911,003	405		No Variation Applied
	Telferscot Primary School	2591	798.413	26,976		0	36.851	0	0	36.693	26,569	42,909	0		979.970	223		No Variation Applied
	The Reay Primary School	5206	835,361	28,242		0	72,741	0	0 0	50,924	14,163	51,776	0	0	1,053,208	234		No Variation Applied
	Vauxhall Primary School	2617	758,377	25,417		C	85,612	C	0 0	92,285	44,476	77,329	0	35,405	1,118,902	212		No Variation Applied
	Walnut Tree Walk Primary School	2626	904,233	30,209		0	84,108	0	0 0	101,363	52,202	67,329	0	0	1,239,445	253	4,899	No Variation Applied
	Woodmansterne Primary School	2657	1,650,064	56,215		0	77,792	0	0 0	118,101	58,735	48,254	0	11,987	2,021,148	463	4,370	No Variation Applied
	Wyvil Primary School	2664	1,838,264	62,390		0	389,775	54,430	0 0	172,050	31,899	147,384	0	27,217	2,723,410	522	5,217	No Variation Applied
	Middle Deemed Primary Schools																	
			0	0		0	0	0	0 0	0	0	0	0		0	0	0	
																10.000	4,747	
	(32) Total/average Primary Schools		70,851,679	2,566,967		L U	7,204,194	712,540	0	5,646,989	2,058,053	5,190,762	0	571,894	94,803,078	19,970	4,747	
	Secondary Schools																	
	Archbishop Tenison's School	5403	2,120,835	133,932	284,735		153,294			78,136	47,261	234,672	0	0	3.052.864	535	E 706	No Variation Applied
	Bishop Thomas Grant Catholic Secondary School	5403	4,076,962	255,476	378,520		238,538	0	0	118,721	100,376	138,122	0	0	5,306,715	919		No Variation Applied
	Charles Edward Brooke School	4509	2,941,778	179.801	501.587		191,545	0	0	179,275	114,652	317,491	0	0	4,426,129	738		No Variation Applied
	Dunraven School	5402	4,322,595	270,461	1,252,166		289,079	20,638	. O	129,738	134,007	283,347	0	0	6,702,032	1,163		No Variation Applied
	La Retraite Roman Catholic Girls' School	5400	3,211,879	200,165	1,067,971	0	103,118	20,000	0 0	109,289	112,767	161,954	0	0	4,967,143	912		No Variation Applied
	Lilian Baylis Technology School	4321	2,749,712	171,400	0	0	318,660	0	0	257,083	217,901	253,131	0	34,186	4,002,074	619		No Variation Applied
	London Nautical School	5405	2,577,122	160,479	526,962	0	179,882	0	0	60,269	80,843	143,584	0	0	3,729,142	679		No Variation Applied
	Norwood School	4223	3,068,486	193,742	163,247	0	240,629	0	0 0	163,666	178,843	197,331	0	0	4,205,944	704		No Variation Applied
	St Martin In the Fields High School for Girls	5404	3,167,442	198,502	865,632	0	191,655	9,896	0	91,178	80,426	145,671	0	0	4,750,403	848		No Variation Applied
	Stockwell Park School	4322	4,357,014	272,885	0	C	440,529	C	0 0	412,519	144,716	319,839	0	0	5,947,503	982	6,057	No Variation Applied
	The Elmgreen School	4731	2,283,605	169,856	0	0	258,489	17,463	0	110,247	156,282	156,374	0	0	3,152,315	539		No Variation Applied
																		•••
	Middle Deemed Secondary Schools																	
			0	0	0		0		0	0	0	0	0		0	0	0	
			0	0	0	0	0	0	0	v	0	0	Ų		· · · · ·	0	0	
	(33) Total/average Secondary Schools		34.877.431	2,206,699	5,040,821		2,605,419	47,997		1.710.121	1,368,075	2,351,516		34.186	50,242,265	8.638	5,816	

								Memoran	dum Items					
			-			Grants						Other		
	Nursery / Primary / Secondary schools		(19) SCHOOL STANDARDS GRANT	(20) SCHOOL STANDARDS GRANT (PERSONALI SATION)	(21) SCHOOL DEVELOPME NT GRANT - MAIN 2008- 09	(22) SCHOOL DEVELOPME NT GRANT -	(23) SCHOOL DEVELOPME NT GRANT - OTHER 2009- 10	(24) OTHER STANDARDS FUND ALLOCATIO N	(25) THRESHOLD AND PERFORMA NCE PAY	(26) SUPPORT FOR SCHOOLS IN FINANCIAL DIFFICULTY	(27) NOTIONAL SEN BUDGET	(28) LSC Pupils (January 2009)	(29) SCHOOL OPENING / CLOSING	(30) DATE OPENING CLOSING
Sorting olumn for uthorities	(1) School name	(2) DCSF Number	£	£	£	£	£	£	£	£	£		C OR O	dd mmm y
	Orchard School	3642	36,034	9,068	48,993	54,691	0	31,709	0	0	54,479			
	Paxton Primary School	2459	37,625	5,761	24,631	40,475	0	49,472	0	0	61,635			
	Richard Atkins Primary School	2504	53,064	20,796	37,960	49,600	0	99,773	0	0	113,703			
	Rosendale Primary School	2899	89,725	18,334	46,911	131,143	0	70,821	0	0	111,510			
	St Andrew's Catholic Primary School	5204	65,053	10,410	34,727	102,404	0	47,539	0	0	75,107			
	St Andrew's Church of England Primary School	3403	38,311	6,087	22,995	45,804	0	70,613	0	0	44,153			
	St Anne's Catholic Primary School	5201	59,650	17,145	34,426	48,899	0	116,022	0	0	106,078			
	St Bede's Catholic Infant School	5203	36,143	4,124	19,198	31,255	0	59,775	0	0	39,824			
	St Bernadette Catholic Junior School	5200	40,527	10,356	25,378	104,325	0	25,260	0	0	68,429			
	St Helen's Catholic School	3641	47,384	12,719	28,794	41,572	0	99,765	0	0	51,371			
	St John the Divine Church of England Primary School	3457	40,264	6,303	25,522	37,756	0	47,494	0	0	46,528			
	St John's Angell Town Church of England Primary School	3466	37,724	11,369	24,114	34,991	0	69,488	0	0	61,523			
	St Jude's Church of England Primary School	3491	36,810	7,457	21,461	45,370	0	23,309	0	0	44,475			
	St Leonard's Church of England Primary School	3493	36,664	5,709	21,804	39,281	0	17,000	0	0	77,964			
	St Luke's Church of England Primary School	3499	36,532	7,463	21,820	39,631	0	18,011	0	0	77,940			
	St Mark's Church of England Primary School	3502	35,544	7,048	21,171	32,737	0	30,589	0	0	56,069			
	St Mary's Roman Catholic Primary School	5208	53,548	8,560	30,748	51,401	0	69,678	0	0	44,245			
	St Saviour's Church of England Primary School	3589	36,810	7,510	22,172	33,348	0	17,000	0	0	34,807			
	St Stephens Church of England Primary School	3596	37,067	13,137	21,385	56,473	0	35,616	0	0	82,604			
	Stockwell Primary School	2902	67,803	18,171	41,411	109,139	0	73,541	0	0	131,881			
	Streatham Wells Primary School	2895	40,490	8,322	24,803	67,515	0	67,450	0	0	67,590			
	Sudbourne Primary School	2575	52,012	10,448	32,527	91,733	0	77,082	0	0	128,456			
	Sunnyhill Primary School	2578	61,456	20,685	40,022	62,501	0	119,937	0	0	126,761			
	Telferscot Primary School	2591	38,763	6,380	23,123	34,721	0	42,017	0	0	36,851			
	The Reay Primary School	5206	40,126	6,913	23,454	44,193	0	48,590	0	0	72,741			
	Vauxhall Primary School	2617	38,363	12,453	24,962	43,285	0	61,306	0	0	85,612			
	Walnut Tree Walk Primary School	2626	42,241	10,359	24,978	42,601	0	50,989	0	0	84,108			
	Woodmansterne Primary School	2657	67,935	21,563	41,294	150,080	0	107,529	0	0	77,792			
	Wyvil Primary School	2664	75,360	27,721	47,444	126,015	0	123,291	0	0	444,206			
	Middle Deemed Primary Schools													_
	(32) Total/average Primary Schools		3,159,170	909,736	1,948,115	4,254,344	0	3,972,298	0	0	7,916,733		1	
	Secondary Schools													
	Archbishop Tenison's School	5403	93,767	45,027	166,853	268,773	69,015	56,652	0	0	153,294	56		
	Bishop Thomas Grant Catholic Secondary School	5401	128,713	90,660	176,635	460,516	118,551	71,624	0	0	238,538	0		
	Charles Edward Brooke School	4509	105,726	121,561	175,159	316,975	155,202	116,903	0	0	191,545	79		
	Dunraven School	5402	159,701	110,458	181,943	418,978	189,000	73,085	0	0	309,717	189		
	La Retraite Roman Catholic Girls' School	5400		66,983	175,922	431,516	177,648	96,777	0	0	103,118	189		
	Lilian Baylis Technology School	4321	109,032	157,974	173,272	451,546	79,851	98,916	0	0	318,660	0		
	London Nautical School	5405	119,149	49,585	168,438	363,136	87,591	18,700	0	0	179,882	99		
	Norwood School	4223	104,643	124,720	175,389	446,616	90,816	69,244	0	0	240,629	11		
	St Martin In the Fields High School for Girls	5404		76,692	174,382	303,921	229,392	88,946	0	0	201,552	134		
	Stockwell Park School	4322	136,714	249,495	185,179	470,858	186,678	155,294	0	0	440,529	0		
	The Elmgreen School	4731	105,445	65,394	21,344	214,856	46,311	17,000	0	0	275,952	0		
	Middle Deemed Secondary Schools		1 1											
		1				1				1			1	

Special schools		(3) Total place-led funding	(4) Total Pupil-led Funding		(6) Total AEN- Learning needs associated with EAL		(10) Total AEN - Social Need	(11) Total Site- specific factors (Including pupil-led)	(12) Total School- specific factors (including pupil led)	(13) Total budget adjustments	(14) Minimum funding guarantee	(15) TOT.	AL BUDGET SI	HARE
(1) School name	(2) DCSF number	£	£		£		£	£	£	£	£	£	(16) January 2009 Pupil Count	(17) £ per pupil
							-							
Elm Court School	7115	1,113,838	180,774		0		26,500	118,880	129,684	0	0	1,569,676	5 100	15,697
Lansdowne School	7001	1,453,531	220,467		0		40,885	55,999	77,542	0	0	1,848,425	5 135	13,692
The Livity School	7194	1,296,426	103,245		0		31,593	79,019	89,988	0	0	1,600,272	80	20,003
The Michael Tippett School	7195	1,296,426	138,453		0		27,370	83,383	76,582	0	0	1,622,214	80	20,278
Turney Primary and Secondary Special School	5950	1,790,503	220,996		0		49,841	72,957	92,732	0	0	2,227,029	165	13,497
(34) Total/average Special Schools		6,950,725	863,935		0		176,189	410,238	466,529	0	0	8,867,616	560	15,835
(35) Total All Schools	j	114,412,514	6,385,177	5,040,821	0	9,910,799 908,983	0 7,615,000	3,889,310	8,273,893	0	609,161	157,045,659	29,524	5,319

0

Memorandum items

(36) Academy Funding for SEN pupils that would normally be delegated

(37)Total ISB

(38) Academy Specific Grants(39) Unallocated Specific Grants

(40) Total Specific Grants

(41) Unallocated Threshold and Performance Pay

(42) Total Threshold and Performance Pay

(43) Unallocated funding to support schools in financial difficulties

(44) Total funding for schools in financial difficulty

TABLE 2 Notes

Note that the information you provide in this section will be taken into account when returned to DCSF

Iqra Primary school transferred from am Independent school to a LA maintained primary school from Sept 2008 The Elmgreen school is funded for protected places of 180 pupils each financial year. These children start in September each year Bishop Thomas Grant school's sixth form opens in September 2009 157,045,659

					0		Memoran	dum Items	r	0.1		
			r		Grants		r			Other	-	
Special schools		(19) SCHOOL STANDARDS GRANT		(21) SCHOOL DEVELOPME NT GRANT - MAIN 2008- 09	NT GRANT -	(23) SCHOOL DEVELOPME NT GRANT - OTHER 2009- 10	(24) OTHER STANDARDS FUND ALLOCATIO N	(25) THRESHOLD AND PERFORMA NCE PAY	(26) SUPPORT FOR SCHOOLS IN FINANCIAL DIFFICULTY		(29) SCHOOL OPENING / CLOSING	(30) DATE OPENING CLOSING
(1) School name (2	2) DCSF number	£	£	£	£	£	£	£	£		C OR O	dd mm yy
Elm Court School	7115	43,000	5,212	19,117	25,640	C	17,000	0	0	1		
Lansdowne School	7001	41,036	5,316	26,120	30,279	C	17,422	0	0			
The Livity School	7194	39,890	5,212	18,637	22,912	C	17,000	0	0			
The Michael Tippett School	7195	33,956	5,212	14,815	22,202	C	17,000	0	0			
Turney Primary and Secondary Special School	5950	43,986	6,252	16,753	26,672	C	23,243	0	0			
(34) Total/average Special Schools		201,868	27,204	95,441	127,704	C	91,665	0	0	]		
(35) Total All Schools		4,781,654	2,095,488	3,904,569	8,635,341	1,430,055	5,239,782	0	0	10,819,782 75	57	
Memorandum items												
(36) Academy Funding for SEN pupils that would normally be delegated												
(37)Total ISB												
(38) Academy Specific Grants					0	0	0	1				
(39) Unallocated Specific Grants					0	0	0					
								1				
(40) Total Specific Grants					8,635,341	1,430,055	5,239,782	]				
(41) Unallocated Threshold and Performance Pay								0				
(42) Total Threshold and Performance Pay								0				
(43) Unallocated funding to support schools in financial difficulties									0			
(44) Total funding for schools in financial difficulty									0			
TABLE 2 Notes Note that the information you provide in this section will be taken into account returned to DCSF	t when											
Iqra Primary school transferred from am Independent school to a LA maintr The Elmgreen school is funded for protected places of 180 pupils each fina												

The Elmgreen school is funded for protected places of 180 pupils each financial year.

# 2009/2010 Section 52 Budget Statement

Table 3

**Detailed School level information** 

		ERRORS/WARNINGS ARE PRESENT																										
TABLE	Ba: FUNDII	NG PERIOD 2 (2009-10)																									a e	n te
Children,	Schools an	d Families Financial Data Collection													Tal	ble 3a - Sc	hool Level I	nformation									Do not delete this column	Do not delete this column
Year	1	2009-10	Local Authority Name	Lambeth					Local Autho	ority Number	208	Email Addr	ess		Dkomolafe	@lambeth.c	jov.uk		1								nis c	o not nis c
Contact	D Komolafe		Tel No	020 7926 97	732				Version No.		1	Completion	Date		09/04/2009												õŦ.	5 <sup>7</sup>
			1																4									
		Table 3a		Pupils fund	led by year/a	ge groups -	age-weighte	d funding [PL	EASE NOTE	THAT ADDI	TIONAL BLA	NK COLUMN	IS HAVE BEE	N PROVIDE	d in this se	ECTION TO /	ASSIST YOU	SHOULD YO	U REQUIRE	TO INCLUD	E ADDITION/	AL UNIT VAL	UES AND PU	JPIL NUMBER	{S]			
						0.0 4				Year 1	Year 2	KS1 in Sp Unit	Year 3	Year 4	Year 5	Year 6	KS2 in Sp Unit	Year 7	Year 8	Year 9	KS3 in Sp Unit	Year 10	Year 11	KS4 in Sp Unit		(00)		
		Nursery / Primary / Secondary schools		nursery 3 yr olds	nursery 4 yr olds	3 & 4 year olds in Specia Unit	4	Reception			Key Stage 1				Key Stage 2				Key	Stage 3			Key Stage 4		Retakes (Year 12+)	(28) LSC Pupils (Jan 2009)	(16)	
			Unit value Nursery (£	E) 4,867.08	8 4,867.0																						Total January 2009 Pupil	(3)
r	1		Unit value Primary (£	E) 4,867.06		9 1,462.17	,	3,744.10		3,744.10	0 3,744.1	0 1,282.21	3,284.30	3,284.30	3,284.30	3,284.3	1,124.75										Count (FTE	Total age-
Place-Led o	Sorting		Unit value Secondary (£	L) 4,209.05 C)	9 4,209.0	1,402.11		3,744.10	)	3,744.10	0 3,744.1	J 1,262.21	3,284.30	3,284.30	3,284.30	3,284.3	J 1,124.70	4.236.74	4.236.74	4 4.236.7	4 1,450.92	2 4,762.2	3 4.762.2	3 1.630.88		<u> </u>	registered	weighted
Pupil-Led	column for Authorities		Unit value Secondary (2	-)														4,230.74	4,230.74	4 4,230.74	4 1,430.9	4,/02.2	4,702.2	3 1,030.00	<b>├</b> ─── <sup> </sup>		pupils)	funding
Funding	own use	(1) School name	(2) DCSF number	Pupils	Pupils	Pupils	Pupils	Pupils	Pupils	Pupils	Pupils	Pupils	Pupils	Pupils	Pupils	Pupils	Pupils	Pupils	Pupils	Pupils	Pupils	Pupils	Pupils	Pupils	Pupils	Pupils		£
		Nursery			1							1											•					
Pupil-Led		Effra Nursery School and Early Years Centre	104	3 91.0	0.0	D																					91	442,904
Pupil-Led		Ethelred Nursery School and Childrens' Centre	104		0.0	D																				-	55	
Pupil-Led		Holmewood Nursery School	105			0																					90	435,603
Pupil-Led		Maytree Nursery School	105	_		0																					61	294,458
Pupil-Led		Triangle Nursery School	102			n																					60	292,025
		Nursery Total		355	5	1 (	) (																				356	1,732,679
	,	Primary													1			1	1			1	-					
		Allen Edwards Primary School	280			0		61		57			55				-								<u> </u>		416	1
		Archbishop Sumner Church of England Primary School	330			0		29		30			30			2	-								<u> </u>		225	
		Ashmole Primary School	202			0		29	9	30			30												<u> </u>	<u> </u>	222	787,673
		Bonneville Primary School	289			0		60	)	59			58	59		5	4								<u> </u>		416	1,470,446
		Christ Church (Brixton) Church of England Primary School	332			)		28	3	27		5	22	23		1	3								<u> </u>		183	654,758
		Christ Church (Streatham) Church of England Primary School	332		ч ,	)		30	-	30			29	20		3									<u> </u>		208	724,516
		Clapham Manor Primary School	211			)		60		60			59	59											<u> </u>		441	1,556,757
		Corpus Christi Catholic Primary School	520			)		50	)	53			55			4	j								<u> </u>		361	1,281,336
		Crown Lane Primary School	278			)		60	)	57		-	55	46	01	4	3						_		<u> </u>		402	1,425,451
		Durand Primary School	520			)		125		121			110	100											<u> </u>		830	2,963,159
		Elm Wood School	279			)		60	-	30			29	20		2									<u> </u>		247	885,479
		Fenstanton Primary School	278			)		85		74			76	62		6									<u> </u>		539	.,,
		Glenbrook Primary School	283			)		46		53			50												<u> </u>		383	1,351,488
		Granton Primary School	226			)		56	ŝ	60			52			5									<u> </u>		430	1,518,790
	<u> </u>	Heathbrook Primary School	229			1		56	ő	57			48	46	10	5				I	<u> </u>			I	<u>1</u>	<u>.</u>	371	1,310,599
		Henry Cavendish Primary School	229			1		57		61			53	44		4	T			I	<u> </u>			I	<u>1</u>	<u>.</u>	412	1,477,901
		Henry Fawcett Primary School	290			1		56	·	56			45	42		43	, ,			I	<u> </u>			I	<u>1</u>	<u>.</u>	349	1,240,512
		Herbert Morrison Primary School	286	-		1		28		25			19	22		-	-			<b> </b>			1	<b> </b>	<u>.</u>		186	667,435
	L	Hill Mead Primary School	289					65		60			51	51		51											453	1,632,854
		Hitherfield Primary School	290		1 (			57		57			56	55			5					-			<u> </u>	<u></u>	437	1,564,114
		Holy Trinity Church of England Primary School	362	1 (	(	J	1	57		60	0 6	U	59	56	58	5	ł			1		1	1	1			404	1,408,241

		ERRORS/WARNINGS ARE PRESENT																	
		NG PERIOD 2 (2009-10) d Families Financial Data Collection		-								Do not delete this column				Do not delete this column			Do not delete this column
				-								col q				col d			col d
Year		2009-10										his				his			this
Contact	D Komolafe											<u> </u>				<u> </u>			<u> </u>
		Table 3a		Additional P	upil Led Fund	ding							LSC Fundin	9		_	EAL	ig neeus assi	Jolaleu with
		Nursery / Primary / Secondary schools		Pre-School Place Led Funding (Nursery	KS1 or KS Funding	2 Alternative g Routes	Personalised Learning	Practical Learning	Difference in Funding For Pupils educated additionally at FE colleges,	Local Authority "Top up" for Sixth	Teachers Pat Grant 50% allocated on		LSC Grant Allocation Funding Sixth	LSC Teachers Pay Grant 50% allocated	S LSC Teachers Pay Grant 50% allocated				
				Classes 3 & 4 year olds)	Class -Based	Ghost- Funding (Roll Protection)	Learning	Options	WBLP or Providers of more practical learning options	Form Pupils	pupil numbers	(4) Total	Form Pupils	on pupil numbers	on Actuals				(6) Total AEN Learning
			Unit value Nursery (£)	1,996.73								Additional				(5)			needs
Place-Led or	Sorting		Unit value Primary (£)	) 0		3,284.30	80.16	138.00				Pupil Led				Total LSC			associated
Pupil-Led	column for		Unit value Secondary (£)	)								Funding				Funding			with EAL
Funding	Authorities own use	(1) School name	(2) DCSF number	£	£	£	£	£	£	£	£	£	£	£	£	£	£	£	£
		Nursery																	
Pupil-Led		Effra Nursery School and Early Years Centre	1043	179,706							9,902	189,608	l l						0
Pupil-Led		Ethelred Nursery School and Childrens' Centre	1049	109,820							5,985	115,805	i						0
Pupil-Led		Holmewood Nursery School	1058	179,706							9,739	189,444							0
Pupil-Led		Maytree Nursery School	1055								6,583	126,387	,						0
Pupil-Led		Triangle Nursery School	1027	119,804							6,529	126,332							0
		Nursery Total		708,839	C	0			0		38,737	747,576					Q	0	0
		Allen Edwards Primary School	2808	8			25,812				24,968	50,780							0
		Archbishop Sumner Church of England Primary School	3307	,			14,028				13,545	27,574	-						0
		Ashmole Primary School	2022				13,788				13,327	27,115	5						0
		Bonneville Primary School	2897	r			26,534				24,879	51,412	2						0
		Christ Church (Brixton) Church of England Primary School	3324	L.			10,822				11,078	21,900							0
		Christ Church (Streatham) Church of England Primary School	3329	)			14,269				12,258	26,527							0
		Clapham Manor Primary School	2115	ō			28,458				26,339	54,797							0
		Corpus Christi Catholic Primary School	5202				22,606				21,679	44,285	i						0
		Crown Lane Primary School	2783	6			25,331				24,117	49,449							0
		Durand Primary School	5207				50,422				50,134	100,556	6						0
		Elm Wood School	2794				13,227				14,981	28,208	l						0
		Fenstanton Primary School	2785	5			34,229				32,255	66,485							0
		Glenbrook Primary School	2836	õ		22,990	25,011				22,866	70,867							0
		Granton Primary School	2265	5			27,897				25,696	53,593	l						0
		Heathbrook Primary School	2292	2			23,568				22,174	45,742							0
		Henry Cavendish Primary School	2295	j .			24,530				25,005	49,534							0
		Henry Fawcett Primary School	2901				21,403				20,988	42,392							0
		Herbert Morrison Primary School	2868	6			10,982				11,292	22,275	6						0
		Hill Mead Primary School	2898	5			25,973				27,626	53,599							0
		Hitherfield Primary School	2900	)			26,374				26,463	52,837							0
		Holy Trinity Church of England Primary School	3621				27,816				23,826	51,643							0

Year     Image: Contact     D Komolafe       Contact     D Komolafe       Place-Led or Pupil-Led     Sorting column for Authorities own use       Pupil-Led     Effra Effra       Pupil-Led     Effra       Pupil-Led     Holn       Pupil-Led     Holn       Pupil-Led     Holn       Pupil-Led     Holn       Pupil-Led     Holn	FERIOD 2 (2009-10) Families Financial Data Collection 2009-10 able 3a	Local Authority Name					nn			a ete			a te			e c
Year     Image: Contact     D Komolafe       Contact     D Komolafe       Place-Led or Pupil-Led     Sorting column for Authorities own use       Pupil-Led     Effra Effra       Pupil-Led     Effra       Pupil-Led     Holn       Pupil-Led     Holn       Pupil-Led     Holn       Pupil-Led     Holn       Pupil-Led     Holn	2009-10						nn let			- E			ž E			3 6
Contact D Komolafe Contact D Komolafe Tab Place-Led or Pupil-Led Funding Pupil-Led Effra Pupil-Led Effra Pupil-Led Holn Pupil-Led Holn Pupil-Led Triar							la la			del			dele			delet
Place-Led or Pupil-Led Sorting Column for Authorities own use Nurr Pupil-Led Effra Pupil-Led Ethe Pupil-Led Holn Pupil-Led Mayt Pupil-Led Triar	able 3a						Do not delete this column			Do not delete this column			Do not delete this column			Do not delete this column
Place-Led or Pupil-Led Funding Pupil-Led Funding Pupil-Led Pupil-Led Pupil-Led Pupil-Led Pupil-Led Pupil-Led Pupil-Led Pupil-Led Fira	able 3a	Tel No														
Place-Led or Pupil-Led Funding Pupil-Led Funding Pupil-Led Pupil-Led Pupil-Led Pupil-Led Pupil-Led Pupil-Led Pupil-Led Pupil-Led Fira	ahle 3a															
Pupil-Led Ottom Pupil-Led Effre Pupil-Led Effre Pupil-Led Hole Pupil-Led May Pupil-Led Triar			AEN - identi	fied Special e	ducational n	eeds (pupil le	d)	oducational r	rende (non r	opeciai	AEN - Other	learning nee	ds	AEN -Social	Need	
Pupil-Led Ottom Pupil-Led Effre Pupil-Led Effre Pupil-Led Hole Pupil-Led May Pupil-Led Triar	Nursery / Primary / Secondary schools			n or without s (pupil-led)	statements (p	h or without lace-led treated ıpil-led)								AEN based		
Pupil-Led Ottom Pupil-Led Effre Pupil-Led Effre Pupil-Led Hole Pupil-Led May Pupil-Led Triar	Nulsely / Fillinaly / Secondary schools		Named pupil individually assigned resources	Indicators (Prior Attainement &	Other	Special Units Planned Places	(7) Total AEN - Identified	Outreach	Other	(8) Total AEN identified				on EAL, Mobility & FSM (pupil-led)		
Pupil-Led Ottom Pupil-Led Effre Pupil-Led Effre Pupil-Led Hole Pupil-Led May Pupil-Led Triar		Unit value Nursery (£)	7,937.07				Special Educational	4,948.19		Special educational			(9) Total AEN			(10) Total
Pupil-Led Ottom Pupil-Led Effre Pupil-Led Effre Pupil-Led Hole Pupil-Led May Pupil-Led Triar		Unit value Primary (£)					Needs (pupil-			needs (non-			- Other			AEN -Socia
Funding Autronities own use Pupil-Led Effra Pupil-Led Ethe Pupil-Led Holm Pupil-Led May Pupil-Led Triar		Unit value Secondary (£)					led)			pupil led)			learning needs	i l		Need
Pupil-Led Effra Pupil-Led Ethe Pupil-Led Holn Pupil-Led May Pupil-Led Triar	(1) School name	(2) DCSF number	£	£	£	£	£	£	£	£	£	£	£	£	£	£
Pupil-Led Effra Pupil-Led Ethe Pupil-Led Holn Pupil-Led May Pupil-Led Triar	ursery															
Pupil-Led Holm Pupil-Led May Pupil-Led Triar	ffra Nursery School and Early Years Centre	1043	7,937	12,300			20,237	29,689		29,689			0	12,639		12,63
Pupil-Led May Pupil-Led Triar	thelred Nursery School and Childrens' Centre	1049	0	12,300			12,300	29,689		29,689			0	16,076		16,07
Pupil-Led Triar	olmewood Nursery School	1058	0	12,300			12,300	29,689		29,689			0	22,044		22,04
<u> </u>	aytree Nursery School	1055	31,748	12,300			44,049	29,689		29,689			0	17,343		17,34
Nur	riangle Nursery School	1027	0	12,300			12,300	29,689		29,689			0	13,599		13,59
	ursery Total	[	39,685	61,501	C	0 0	101,187	148,446	0	148,446	0	(	) 0	81,700	0	81,70
Prir	rimary															
	len Edwards Primary School	2808	23,811	94,609			118,421			0			0	172,912		172,91
Arch	rchbishop Sumner Church of England Primary School	3307	63,497	38,555			102,052			0			0	55,686		55,68
Ashr	shmole Primary School	2022	23,811	48,416			72,227			0			0	70,666		70,66
Bonr	onneville Primary School	2897	79,371	71,957			151,328			0			0	105,865		105,86
Chris	hrist Church (Brixton) Church of England Primary School	3324	23,811	44,835			68,646			0			0	73,916		73,91
Chris	hrist Church (Streatham) Church of England Primary School	3329	15,874	18,759			34,633			0			0	39,942		39,94
	lapham Manor Primary School	2115	55,559	65,846			121,405			0			0	100,413		100,41
	orpus Christi Catholic Primary School	5202	31,748	18,747			50,495			0			0	42,457		42,45
	rown Lane Primary School	2783	95,245				199,043			0			0	153,070		153,07
	urand Primary School	5207	23,811	127,210			151,021			0			0	160,515		160,51
	Im Wood School	2794	63,497	47,389			110,885			0			0	74,202		74,20
	enstanton Primary School	2785	126,993	148,220			275,214			0				260,403		260,40
	lenbrook Primary School	2836	87,308	80,749			168,056			0			- 0	136,182		136,18
	ranton Primary School	2265	31,748	72,931			104,679			0				123,608		123,60
	eathbrook Primary School	2292 2295	55,559 47,622	50,614 36,505			106,174 84,128			0			0	93,646 55,731		93,64 55,73
	enry Cavendish Primary School enry Fawcett Primary School	2295	47,622	84,772			132,394			0			-	133,346		133,3
	erbert Morrison Primary School	2901	7,937	28,798			36,735			0			0	54,479		54,4
	ill Mead Primary School	2898	15,874	86,853			102,727			0				157,975		157,9
	itherfield Primary School	2898	87,308	84,688		-	171,996			0			0	129,488		129,4
Holy		3621	39,685	58,276			97,961			0			+	85,669		85,6

TABLE 3	a: EUNDII	ERRORS/WARNINGS ARE PRESENT NG PERIOD 2 (2009-10)		I				• _							۹ _			e _	ہ ج	e _
		d Families Financial Data Collection		-				Do not delete this column							Do not delete this column			Do not delete this column	Do not delete this column	Do not delete this column
Veer		2009-10	Lasal Authority Norra	1				not is c							not is c			not is c	not is c	not is c
Year		2009-10	Local Authority Name					Ę							5 E			ξ	Ę	t Do
Contact	D Komolafe		Tel No																	
		Table 3a		Site-specific	factors(inclu	ding pupil led	1)		School-spec	cific factors(in	cluding pupil	led)				Budget adju	stments			
		Nursery / Primary / Secondary schools		Premises Floor Area	NNDR	Federation Managem ent Support	Capital Managem ent Support	(11) Total Site-	Lumpsum	Small School Protection & Curriculum Protection	Split Site	Free School Meals Taken	Delegation of Paid Meals Subsidy	Teachers Pay Grant 50% allocated on Actuals	(12) Total School-	Transitional provision	Abatement of Secondary Funding			
			Unit value Nursery (£	8.13	N/A	20,000.00	30,000.00	) specific factors	41,695.06	1,578.49	0	2.12	0	N/A	specific factors			(13)	(14) Minimum	(15) TOTAL
Discussion	Sorting		Unit value Primary (£	8.13		20,000.00	30,000.00	(including pupil	10,168.04	1,578.49	19,909.64	2.12	0.57		(including pupil			Total budget	Funding	BUDGET
Place-Led or Pupil-Led	column for		Unit value Secondary (£	9.92		20,000.00	30,000.00	led)	10,168.04	1,642.51	19,909.64	2.24	0		led)			adjustments	Guarantee	SHARE
Funding	Authorities own use	(1) School name	(2) DCSF number	£			£	£	£					£	£	£	£	£	£	£
		Nursery	1							•									I	. <b></b> I
Pupil-Led		Effra Nursery School and Early Years Centre	1043	7,037	6,013	0	C	13,050	41,695	5 0	0	2,014	0	6,790	50,499			0	0	758,625
Pupil-Led		Ethelred Nursery School and Childrens' Centre	1049	7,988	2,886	0	C	10,874	41,695	7,892	0	4,834	0	3,963	58,384			0	0	510,817
Pupil-Led		Holmewood Nursery School	1058	6,558	6,133	0	C	12,690	41,695	ō 0	0	5,236	0	11,076	58,008			0	0	759,779
Pupil-Led		Maytree Nursery School	1055	3,754	4,642	0	C	8,396	41,695	5 O	0	2,417	0	6,060	50,172			0	3,081	573,574
Pupil-Led		Triangle Nursery School	1027	2,885	5,051	0	0	7,935	41,695	i 0	0	4,431	0	1,897	48,023			0	0	529,903
		Nursery Total		28,221	24,723	0	C	52,945	208,475	7,892	0	18,932	0	29,787	265,086	(	) (	0	3,081	3,132,700
		Primary																		
		Allen Edwards Primary School	2808	22,598	24,250	0	C	46,848	10,168	0	0	74,518	0	17,311	101,997			0	0	1,966,691
		Archbishop Sumner Church of England Primary School	3307	9,694	0	0	C	9,694	20,336	6 0	0	28,599	0	750	49,685			0	28,995	1,074,266
		Ashmole Primary School	2022	12,855	12,368	0	C	25,223	20,336		0	34,641	0	9,409	64,386			0	0	1,047,289
		Bonneville Primary School	2897	26,157	23,886	0	C	50,043	10,168	8 0	0	56,795	0	18,136	85,098			0	0	1,914,193
		Christ Church (Brixton) Church of England Primary School	3324	7,923	0	20,000	C	27,923	20,336	6 41,000	19,910	26,988	0	3,362	111,595			0	20,999	
		Christ Church (Streatham) Church of England Primary School	3329	8,638	0	0	(	8,638	20,336	6 0	0	25,779	0	12,661	58,776			0	14,223	
		Clapham Manor Primary School	2115	32,178	30,011	0	C	62,189	10,168		19,910	48,739	28,808		152,359			0	0	2,047,921
		Corpus Christi Catholic Primary School	5202	16,918	0	0	C	16,918	20,336		19,910	18,529	30,866		113,430			0	0	.,,.
		Crown Lane Primary School	2783	21,127	10,670	0	C	31,797	10,168		0	65,254	0	28,999	104,420			0	0	1,963,230
		Durand Primary School	5207	43,425	0	0	0	43,425	10,168		59,729	113,992	48,302		232,191			0	0	0,000,000
		Elm Wood School	2794	13,188	13,580	20,000	(	46,768	20,336		19,910	33,835	0	5,200	79,281			0	0	1,224,824
		Fenstanton Primary School	2785		14,065	0	(	47,243	10,168		0	85,796	0	20,288	116,252			0	0	-,,
		Glenbrook Primary School	2836		19,885	0	(	55,598	10,168		0	66,059	0	25,127	101,354			0	27,732	
		Granton Primary School	2265	16,292	16,844	0	(	33,136	10,168		0	62,031	0	13,140	85,340			0	10,547	
		Heathbrook Primary School	2292	26,970	23,038	0	(	50,007	10,168		0	42,294	0	44,472	96,934			0	3,624	
		Henry Cavendish Primary School	2295	24,142	24,735	0	(	48,877	10,168		C	25,376	0	33,314	68,859			0	15,572	
		Henry Fawcett Primary School	2901	26,832	22,916	0	(	49,748	10,168	-	0	52,364	0	22,762	85,294			0	0	1,683,686
		Herbert Morrison Primary School	2866	10,011	12,610	0	(	22,621	20,336		0	30,210	0	17,942	107,951			0	0	911,495
		Hill Mead Primary School	2898	26,458	27,766	0	(	54,224	10,168		C	74,115	16,678		107,342			0	51,875	
		Hitherfield Primary School	2900	22,436	22,068	0	(	44,503	10,168		C	54,781	0	25,312	90,261			0	1,325	
		Holy Trinity Church of England Primary School	3621	24,621	0	0	(	24,621	10,168	8 0	0	39,877	0	13,219	63,264			0	0	1,731,400

		ING PERIOD 2 (2009-10)																	7								Do not de lete this colum n	Do not de lete this colum n
Children,	Schools a	nd Families Financial Data Collection													18	ible 3a - Sc	hool Level	Information	1								t de olu	t de olu
Year	1	2009-10	Local Authority Name	Lambeth					Local Autho	ority Number	208	Email Addr	ess		Dkomolafe	@lambeth.c	nov uk		٦								n o is c	n o is c
Contact	D Komolaf		Tel No	020 7926 973	32				Version No.		1	Completion			09/04/2009		Jonan		-								°÷	°±
		-			-														4									
		Table 3a		Pupils funde	d by year/ag	ge groups - a	age-weighted	d funding [PLI	EASE NOTE	THAT ADDITIO	ONAL BLAN	NK COLUMN	IS HAVE BEI	EN PROVIDE	D IN THIS S	ECTION TO /	ASSIST YOU	SHOULD YO	U REQUIRE	TO INCLUD	E ADDITION	AL UNIT VAL	UES AND PU	JPIL NUMBE	RS]			_
										í – Í																		1
										Year 1	Year 2	KS1 in Sp Unit	Year 3	Year 4	Year 5	Year 6	KS2 in Sp Unit	Year 7	Year 8	Year 9	KS3 in Sp Unit	Year 10	Year 11	KS4 in Sp Unit				
		Nursery / Primary / Secondary schools		nursery 3 yr	nursery 4 yr	3 & 4 year olds in Special		Reception		ı															Retakes	(28) LSC Pupils		
		Nuisely / Primary / Secondary schools		olds	olds	Unit	1	Кесерион		1															(Year 12+)	(Jan 2009)		
										1	Key Stage 1				Key Stage 2				Key	Stage 3			Key Stage 4				(16)	
										I																	Total January	
			Unit value Nursery (£)	) 4,867.08	4,867.08																						2009 Pupil Count (FTE	
Place-Led o	Sorting		Unit value Primary (£)	) 4,269.59	4,269.59	1,462.17	·	3,744.10		3,744.10	3,744.10	1,282.21	3,284.30	3,284.30	3,284.3	0 3,284.3	0 1,124.75									<u> </u>	registered	weighted
Pupil-Led	column for		Unit value Secondary (£)	)						<b>└──┤</b>								4,236.74	4,236.7	4 4,236.7	4 1,450.92	4,762.2	4,762.2	3 1,630.88	3		pupils)	funding
Funding	Authorities own use	(1) School name	(2) DCSF number	Pupils	Pupils	Pupils	Pupils	Pupils	Pupils	Pupils	Pupils	Pupils	Pupils	Pupils	Pupils	Pupils	Pupils	Pupils	Pupils	Pupils	Pupils	Pupils	Pupils	Pupils	Pupils	Pupils		£
		Immanuel and St Andrew Church of England Primary School	5205	32	0			31		29	30		30	29	3	0 3	0										24'	1 864,42
		Igra Primary School	3643		0			32		25			16	6 16	1	1	7										12	_
		Jessop Primary School	2331		0			40		52			25	5 20	1	9 2	3										252	_
		Johanna Primary School	2332		0			30		31	22		25			9 1	8										192	_
		Jubilee Primary School	3000	28	0	4	l	61		59	51	6	6 5ª	1 60	4	8 4	9 10	3									430	30 1,471,08
		Julian's School	5209	9 0	0			30		60	30		30	D 30	2	9 2	9										238	836,83
		Kings Avenue School	2903	3 36	0			85		82	76		60	D 70	6	1 7.	2										542	1,927,29
		Kingswood Primary School	2359	9 60	0			90		60	60		60	D 59	5	0 3	6										475	75 1,715,71
		Lark Hall Primary School (Including Lark Hall Centre for Pupils With Autism)	2371	24	0			55		61	54		39	9 55	5	3 4	9 12	2									402	02 1,396,18
		Loughborough Primary School	2905	5 60	0			59		60	59		59	9 57	5	1 5											459	
		Macaulay Church of England Primary School	3375		0			20		30			26			7 2											40	
		Orchard School	3642		0			28		22			25														164	
		Paxton Primary School	2459		0			29		30			26			4 21	8	1									216	_
		Richard Atkins Primary School	2504		0			57		54			44	4 38	4	0 51											348	_
		Rosendale Primary School	2899	23	0			90		90	90		90	0 90	8	8 8	9										650	2,281,60
		St Andrew's Catholic Primary School	5204	4 26	0			60		60	60		60	0 57	6	0 6	D										443	13 1,561,19
		St Andrew's Church of England Primary School	3403	3 0	0			30		30	30		30	0 29	3	0 24	4										203	03 708,09
		St Anne's Catholic Primary School	5201		0			54		53	54		55	5 54	5	5 5	5										399	99 1,401,04
		St Bede's Catholic Infant School	5203		13			46		60	55		(	0 0		0 (	D										199	
	L	St Bernadette Catholic Junior School	5200		0			0		0	0		61														232	
		St Helen's Catholic School	3641		0			36		40			39	9 38		0 31										<u> </u>	294	1. 1.
		St John the Divine Church of England Primary School	3457		0			29		29			30		-	8 3	-										234	
		St John's Angell Town Church of England Primary School	3466		0			30		30			26			8 21										<u> </u>	218	
	-	St Jude's Church of England Primary School	3491		0			30		26			31	1 30	-	0 2											205	
		St Leonard's Church of England Primary School St Luke's Church of England Primary School	3493 3499		0		<u> </u>	30		30 30			26			8 21 9 2	-			-	-			<u> </u>		<u>+</u>	200	_
		St Luke's Church of England Primary School St Mark's Church of England Primary School	3499		0			29		30			30			9 2 6 2			+	+	+	+				-	200	-
		St Mark's Chuch of England Primary School	5208		0			29		32			21 AF	5 45		0 2. 4 4		1	1	1	1	1		1			342	_
	<u> </u>	St Saviour's Church of England Primary School	3589		0			29		29			30			0 2	1	1		1	1			1			205	
	-	St Stephens Church of England Primary School	3596		0			29		29			25					1	1	1		1		1			204	_
		Stockwell Primary School	2902		0			61		60			57	7 56		0 6											460	
		Streatham Wells Primary School	2895		0		İ	30		30			30	D 30	3	0 31	D	1	1	1	1	1	1	1			235	
		Sudbourne Primary School	2575	5 25	1		1	44		45	46	l	44	4 44	4	4 4	1	1	1	1		1	1	1			334	1,182,5
		Sunnyhill Primary School	2578	3 44	0			56		57	56		45	5 44	5	5 4	8										405	1,449,06

#### ERRORS/WARNINGS ARE PRESENT

		ERRORS/WARNINGS ARE PRESENT NG PERIOD 2 (2009-10) d Families Financial Data Collection										Do not delete this column				Do not delete this column			Do not delete this column
í ear		2009-10	Local Authority Name	]								o no his				n o his			o no
Contact	D Komolafe		Tel No									<u> </u>				<u> </u>			<u> </u>
																	AEINERAUU		SUCIDIEU WI
		Table 3a		Additional P	upil Led Fund	ling				1	1		LSC Fundin	g			EAL		<b>-</b>
		Nursery / Primary / Secondary schools	3	Pre-School Place Led Funding (Nursery Classes 3 & 4 year olds)		2 Alternative Routes Ghost- Funding (Roll Protection)	Personalised Learning	Practical Learning Options	Difference in Funding For Pupils educated additionally at FE colleges, WBLP or Providers of more practical	Local Authority "Top up" for Sixth Form Pupils	Teachers Pat Grant 50% allocated on pupil numbers	(4)	LSC Grant Allocation Funding Sixth Form Pupils		LSC Teachers Pay Grant 50% allocated on Actuals				(6) Total AE
			Unit value Nursery (£)	4 000 70		,			learning options			(4) Total							Learning
			Unit value Primary (£)	1,996.73		3,284.30	80.16	138.00				Additional				(5)			needs
Place-Led or	Sorting column for		Unit value Secondary (£)	U		3,204.30	00.10	130.00				Pupil Led Funding				Total LSC Funding			associate with EAI
Pupil-Led Funding	Authorities		1									-				-		l .	1
Funding	own use	(1) School name	(2) DCSF number	£	£	£	£	£	£	£	£	£	£	£	£	£	£	£	£
		Immanuel and St Andrew Church of England Primary School	5205				14,269				14,625	28,894	1						
		Iqra Primary School	3643				7,615				7,656	15,271							
		Jessop Primary School	2331				13,307				15,696	29,003	3						
		Johanna Primary School	2332				10,982				11,731	22,714	1						
		Jubilee Primary School	3000				26,774				25,804	52,579	9						
		Julian's School	5209				16,674				14,159	30,832	2						
		Kings Avenue School	2903			49,264					32,608	115,621							
		Kingswood Primary School	2359				26,053				29,028	55,081							
		Lark Hall Primary School (Including Lark Hall Centre for Pupils With Autism)	2371				25,893				24,061	49,953	3						
		Loughborough Primary School	2905				27,335				27,882	55,218	3						
		Macaulay Church of England Primary School	3375				13,467				13,075	26,542	2						
		Orchard School	3642				10,902				9,712	20,614	1						
		Paxton Primary School	2459				13,067				13,072	26,138	3						
		Richard Atkins Primary School	2504			49,264					20,851	92,000	)						
		Rosendale Primary School	2899				43,047				38,603	81,650							
		St Andrew's Catholic Primary School	5204				28,618 13,868				26,414	55,032 25,848	-						-
		St Andrew's Church of England Primary School St Anne's Catholic Primary School	3403				13,868 26,133		-		11,980 23,704	25,848	7						
		St Anne's Catholic Primary School St Bede's Catholic Infant School	5201				26,133 9,219				23,704	49,83							-
		St Bernadette Catholic Junior School	5203				18,598		-		12,908	31,489	2						
		St Helen's Catholic School	3641				18,678				12,692	36,318	3						+
		St John the Divine Church of England Primary School	3457				14,349		<u> </u>		14,129	28,478	3						1
		St John's Angell Town Church of England Primary School	3466				13,227		<u> </u>		13,166	26,393	3						
		St Jude's Church of England Primary School	3491				14,028				12,053	26,081	I						1
		St Leonard's Church of England Primary School	3493				13,628				11,814	25,44	I					1	1
		St Luke's Church of England Primary School	3499		1		13,708				11,767	25,475	5					1	1
		St Mark's Church of England Primary School	3502				12,986				11,290	24,276	5						
		St Mary's Roman Catholic Primary School	5208				21,323				20,570	41,893	3						
		St Saviour's Church of England Primary School	3589				14,109				12,068	26,177	7						
		St Stephens Church of England Primary School	3596				12,105				12,381	24,486	6						
		Stockwell Primary School	2902				27,977				27,771	55,748	3						
		Streatham Wells Primary School	2895				14,429				14,175	28,604	4						
		Sudbourne Primary School	2575				21,163				20,007	41,170							
		Sunnyhill Primary School	2578				24,450				24,517	48,966	6						

TABLE 3	a: FUNDI	ERRORS/WARNINGS ARE PRESENT NG PERIOD 2 (2009-10)						ę c			¢ د			а с			\$ c
		d Families Financial Data Collection		-				Do not delete this column			Do not delete this column			Do not delete this column			Do not delete this column
Year		2009-10	Local Authority Name	1				Jison			jis o			o no			ji s
Contact	D Komolafe		Tel No	1				ă∓			ă∓			ă∓			ă∓
				3													
		Table 3a		AEN - identi	fied Special e	ducational n	eeds (pupil leo	d)	(o) Total AET		Special Nipil led)	AEN - Other	r learning nee	eds	AEN -Socia	l Need	-
		Nursery / Primary / Secondary schools			n or without s (pupil-led)	statements (p	h or without lace-led treated Ipil-led)								AEN based		
		Nuisely / Pilinaly / Secondary schools		Named pupil individually assigned resources	Proxy Indicators (Prior Attainement &	Other	Special Units Planned Places	(7) Total AEN - Identified	Outreach	Other	(8) Total AEN identified				on EAL, Mobility & FSM (pupil-led)		
			Unit value Nursery (£)	7,937.07				Special Educational	4,948.19		Special educational			(9) Total AEN			(10) Total
Place-Led or	Sorting		Unit value Primary (£)	·				Needs (pupil-			needs (non-			- Other			AEN -Social
Pupil-Led	column for Authorities		Unit value Secondary (£)	· · · · · ·				led)			pupil led)			learning needs			Need
Funding	own use	(1) School name	(2) DCSF number	£	£	£	£	£	£	£	£	£	£	£	£	£	£
		Immanuel and St Andrew Church of England Primary School	5205	63,497	32,402			95,898			0			0	51,137		51,137
		Iqra Primary School	3643	0	27,535			27,535			0			0	55,855		55,855
		Jessop Primary School	2331	0	49,588			49,588			0			0	84,224		84,224
		Johanna Primary School	2332	15,874	33,444 88,086		359,239	49,318 518,758	178,135		0 178,135			0	68,400 151,403		68,400 151,403
	-	Jubilee Primary School Julian's School	5209	23,811	15,766		359,239	518,758 39,577	178,135		178,135			0	151,403		151,403
		Kings Avenue School	2903	103,182	136,711		107,871	39,377	178,135		178,135			0	204,591		204,591
		Kingswood Primary School	2303	71,434	82,894		107,871	154,328	170,133		170,133			0	133,050		133,050
		Lark Hall Primary School (Including Lark Hall Centre for Pupils With Autism)	2371	174,616	97,075		522,529	794,220	301,840		301,840			0	146,386		146,386
	-	Loughborough Primary School	2905	47,622	84,509			132,131			0			0	147,124		147,124
		Macaulay Church of England Primary School	3375	63,497	17,354			80,850			0			0	28,534		28,534
		Orchard School	3642	15,874	38,605			54,479			0			0	85,609		85,609
		Paxton Primary School	2459	39,685	21,950			61,635			0			0	44,245		44,245
		Richard Atkins Primary School	2504	31,748	81,955			113,703			0			0	135,959		135,959
		Rosendale Primary School	2899	47,622	63,887			111,510			0			0	65,601		65,601
		St Andrew's Catholic Primary School	5204	39,685	35,421			75,107			0			0	48,084		48,084
		St Andrew's Church of England Primary School	3403	15,874	28,279			44,153			0			0	80,077		80,077
		St Anne's Catholic Primary School St Bede's Catholic Infant School	5201 5203	47,622	58,455 23,950			106,078 39,824			0			0	124,941 55,040		124,941
		St Bernadette Catholic Junior School	5203	31,748	23,950			39,824 68,429			0			0	55,040 45,218		55,040 45,218
		St Bernadette Catholic Junior School St Helen's Catholic School	3641	7,937	43,434			68,429 51,371			0			0	45,218		45,218
		St John the Divine Church of England Primary School	3641 3457	23,811	22,717		1 1	46,528			0			0	77,027		77,027
		St John's Angell Town Church of England Primary School	3466	23,811	37,712			40,520			0		1	0	73.839		73,839
		St Jude's Church of England Primary School	3491	23,811	20,663			44,475			0			0	45,531		45,531
		St Leonard's Church of England Primary School	3493	55,559	22,404			77,964			0		1	0	31,692		31,692
		St Luke's Church of England Primary School	3499	47,622	30,317	1		77,940			0		1	0	32,350		32,350
		St Mark's Church of England Primary School	3502	31,748	24,320			56,069			0		1	0	50,611		50,611
		St Mary's Roman Catholic Primary School	5208	15,874	28,371			44,245			0			0	81,479		81,479
		St Saviour's Church of England Primary School	3589	7,937	26,870			34,807			0			0	32,296		32,296
		St Stephens Church of England Primary School	3596	39,685	42,919			82,604			0			0	73,963		73,963
		Stockwell Primary School	2902	63,497	68,384			131,881			0			0	131,621		131,621
		Streatham Wells Primary School	2895	39,685	27,905			67,590			0			0	45,586		45,586
		Sudbourne Primary School	2575	95,245	33,211			128,456			0			0	79,177		79,177
		Sunnyhill Primary School	2578	55,559	71,201			126,761			0			0	121,646		121,646

		ERRORS/WARNINGS ARE PRESENT																		
TABLE 3	a: FUNDI	NG PERIOD 2 (2009-10)		-				9 c							9 c			9 c	9 c	2 c
		d Families Financial Data Collection		-				n ele							um ele			ale m	um ele	um ele
				-				Do not delete this column							Do not delete this column			Do not delete this column	Do not delete this column	Do not delete this column
Year		2009-10	Local Authority Name	]				o n his							o n his			his n	o n his	o n his
Contact	D Komolafe		Tel No					<u> </u>							<u>∩</u> <del>-</del>			<u> </u>	<u> </u>	<u> </u>
		Table 3a			factors(inclue	ding pupil led	)		School-speci	ific factors(in	cluding pupil	led)				Budget adju	stments			
						Federation	Capital			Small School				Teachers Pay						
		Nursery / Primary / Secondary schools		Premises		Managem	Managem		Lumpsum	Protection &	Split Site	Free School	Delegation of Paid Meals	Grant 50%		Transitional	Abatement of Secondary			
		Nulscry / Hinary / Occondary schools		Floor Area	NNDR	ent	ent		Lampsam	Curriculum	Opin One	Meals Taken	Subsidy	allocated on		provision	Funding			
						Support	Support	(11)		Protection			ŕ	Actuals	(12)		ů			
								Total Site-							Total School-					
			Unit value Nursery (£	8.13	N/A	20,000.00	30,000.00	specific	41,695.06	1,578.49	0	2.12	0	N/A	specific			(13)	(14)	(15) TOTAL
	Sorting		Unit value Primary (£	8.13		20,000.00	30,000.00	factors (including pupil	10,168.04	1,578.49	19,909.64	2.12	0.57		factors (including pupi			(13) Total budget	Minimum Funding	BUDGET
Place-Led or Pupil-Led	column for		Unit value Secondary (£	9.92		20,000.00	30,000.00	led)	10,168.04	1,642.51	19,909.64	2.24	0		led)			adjustments	Guarantee	SHARE
Funding	Authorities own use	(1) School name	(2) DCSF number	£			£	£	£					£	£	£	£	£	£	£
		Immanuel and St Andrew Church of England Primary School	5205	10,076	0	0	0	10,076	20,336	0	0	16,515	11,263	13,878	61,992	•		0	0	1,112,425
		Iqra Primary School	3643	2,974	1,213	20,000	0	24,187	20,336	41,000	19,910	22,154	0	0	103,400			0	0	678,758
		Jessop Primary School	2331	23,476	16,490	20,000	0	59,966	10,168	0	19,910	41,086	0	9,042	80,205			0	0	1,230,667
		Johanna Primary School	2332	15,464	12,125	0	0	27,589	20,336	36,305	0	28,196	0	9,714	94,552			0	3,886	959,838
		Jubilee Primary School	3000	22,249	55,775	0	0	78,024	20,336	0	0 0	71,698	0	45,077	137,111			0	24,312	2,611,408
		Julian's School	5209	12,327	2,934	0	0	15,261	20,336	0	0 0	10,070	0	12,836	43,242			0	0	1,021,157
		Kings Avenue School	2903	35,063	27,888	20,000	0	82,951	20,336	0	39,819	90,630	0	14,798	165,583			0	0	3,021,936
		Kingswood Primary School	2359	24,435	22,068	0	0	46,502	10,168	0	0	68,073	0	13,309	91,550			0	79,391	2,275,618
		Lark Hall Primary School (Including Lark Hall Centre for Pupils With Autism)	2371	27,790	29,464	20,000	0	77,254	20,336	0	19,910	61,628	0	40,047	141,922			0	0	2,907,760
		Loughborough Primary School	2905		25,463	0	0	55,358	10,168	0	0 0	69,684	0	24,000	103,852			0	4,504	2,146,181
		Macaulay Church of England Primary School	3375	11,141	0	0	0	11,141	20,336	0	0 0	14,904	0	10,565	45,805			0	0	965,667
		Orchard School	3642	23,695	0	0	0	23,695	20,336	41,000	0 0	34,641	0	0	95,977			0	0	854,404
	-	Paxton Primary School	2459	10,856	13,823	0	0	24,679	20,336	0	0	17,723	0	7,490	45,549			0	18,769	993,613
		Richard Atkins Primary School	2504	26,531	23,280	0	0	49,811	10,168	0	0 0	67,670	18,194	15,263	111,296			0	0	1,735,169
		Rosendale Primary School	2899	38,834	38,800	0	0	77,634 8,898	10,168 10,168	0	0	35,849 18,529	27,508	15,924	61,941 99,887			0	20,920 30,341	2,700,857
	-	St Andrew's Catholic Primary School St Andrew's Church of England Primary School	3403	0,090 19,461	0	0	0	0,090	20,336	0	0	22,960	27,506	43,682 4,973	48,269			0	30,341	925,903
		St Anne's Catholic Primary School	5201	16,203	0	0	0	16,203	20,330	0	0	40.683	20,577	5,919	77,347	r		0	37.996	1,813,450
		St Bede's Catholic Infant School	5203	9,263	0	0	0	9,263	20,336	41,000	0 0	40,083	15,812	8,007	103,281			0	10,853	1,003,298
		St Bernadette Catholic Junior School	5200	0,200	0	0	0	10,442	20,336	0	0	22,960	12,238	19,562	75,095			0	0	992,631
		St Helen's Catholic School	3641	13,708	0	0	0	13,708	20,336	0	0	33,432	0	28,423	82,192	2		0	499	1,334,420
		St John the Divine Church of England Primary School	3457	20,607	1,613	0	0	22,220	20,336	0	0 0	33,030	0	9,469	62,835	j		0	0	1,072,153
		St John's Angell Town Church of England Primary School	3466	9,369	0	0	0	9,369	20,336	0	0 0	24,974	0	15,751	61,061			0	43,645	1,054,010
		St Jude's Church of England Primary School	3491	11,392	0	0	0	11,392	20,336	0	0 0	24,974	0	3,872	49,182			0	0	889,025
		St Leonard's Church of England Primary School	3493	10,592	0	0	0	10,592	20,336	0	0 0	8,862	0	3,853	33,051			0	0	876,982
		St Luke's Church of England Primary School	3499	8,248	0	0	0	8,248	20,336	0	0 0	18,529	0	9,433	48,298	5		0	44	887,837
		St Mark's Church of England Primary School	3502	19,405	0	0	0	19,405	20,336	0	0 0	17,320	0	5,805	43,461			0	2,102	863,228
		St Mary's Roman Catholic Primary School	5208	16,691	0	0	0	16,691	20,336	0	0 0	22,154	25,559	23,551	91,600	)		0	0	1,491,689
		St Saviour's Church of England Primary School	3589	20,526	0	0	0	20,526	20,336	0	0 0	15,306	0	5,345	40,987			0	0	868,077
		St Stephens Church of England Primary School	3596	11,051	0	0	0	11,051	20,336	15,785	0	26,585	0	3,440	66,146	j		0	0	990,057
		Stockwell Primary School	2902	25,865	28,615	0	0	54,480	10,168	0	0	56,392 22,960	17,870	21,482	105,912			0	0	2,121,067
		Streatham Wells Primary School Sudbourne Primary School	2895	10,214 18,121	14,065 18,673	0	0	24,279 36,793	20,336 20,336	0	0	22,960 28,599	0	18,728 7,995	62,022 56,930			0	0	1,065,908 1,525,036
		Suddourie Primary School Sunnyhill Primary School	2575	18,121	24,614	0	0	42,816	20,336	0	0	28,599	0	18,395	88,177			0	33,571	1,911,003
		Guinynii Ennary GChOO	2570	10,202	24,014	0	0	42,010	10,100	0	, U	53,014	U	10,395	00,177	I	I	0	33,371	1,911,003

TADLE		ERRORS/WARNINGS ARE PRESENT																										
		NG PERIOD 2 (2009-10) d Families Financial Data Collection													Та	ble 3a - Sch	ool Level Ir	nformation									umn	Do not delete this column
																											Do not dele this colum	CO C
Year			ocal Authority Name	Lambeth						ority Number	208	Email Addr				@lambeth.g	ov.uk										this	This this
Contact	D Komolafe	Ť	el No	020 7926 97	732				Version No		1	Completion	Date		09/04/2009												-	-
		Table 3a		Pupils fund	ed by year/a	ge groups - a	age-weighte	funding [PL	EASE NOTE	THAT ADDIT	FIONAL BLA	NK COLUMN	IS HAVE BEE	EN PROVIDE	D IN THIS S	ECTION TO A	SSIST YOU S	SHOULD YO	U REQUIRE	TO INCLUDE	ADDITIONA	L UNIT VALU	JES AND PU	PIL NUMBE	RS]			
						1	ľ i																					.
		Nursery / Primary / Secondary schools		nursery 3 yr olds	nursery 4 yr olds	olds in Specia		Reception		Year 1	Year 2	KS1 in Sp Unit	Year 3	Year 4	Year 5	Year 6	KS2 in Sp Unit	Year 7	Year 8	Year 9	KS3 in Sp Unit	Year 10	Year 11	KS4 in Sp Unit	Retakes (Year 12+)	(28) LSC Pupils		
						Unit	Jnit		Key		Key Stage 1	Key Stage 1			Key Stage 2			Key Stage 3			Key Stage 4			()		(Jan 2009)	(16) Total January	
			Unit value Nursery (£	) 4,867.08		В																					2009 Pupil Count (FTE	(3) Total age-
Place-Led o	Sorting		Unit value Primary (£ Unit value Secondary (£	) 4,269.59	4,269.5	9 1,462.17		3,744.10		3,744.10	3,744.10	0 1,282.21	3,284.30	3,284.30	3,284.30	3,284.30	1,124.75	4.236.74	4.236.74	4.236.74	1.450.92	4.762.23	4,762.23	1.630.88			registered	weighted
Pupil-Led Funding	column for Authorities own use	(1) School name	(2) DCSF number	) Pupils	Pupils	Pupils	Pupils	Pupils	Pupils	Pupils	Pupils	Pupils	Pupils	Pupils	Pupils	Pupils	Pupils	4,236.74 Pupils	4,236.74 Pupils	4,236.74 Pupils	1,450.92 Pupils	4,762.23 Pupils	4,762.23 Pupils	Pupils	Pupils	Pupils	pupils)	funding £
		Telferscot Primary School	2591	1 25	5 (	D		30		30	30	0	27	26	5 21	5 29											223	798,413
		The Reay Primary School	5206		5 (	D		30		30	30		30	29	3	27											234	835,361
		Vauxhall Primary School	2617		5 (	0		29		30	25		28	3 26	2	24										µ	212	758,377
		Walnut Tree Walk Primary School Woodmansterne Primary School	2626 2657			2		43		29	34		28	3 33	3	23										<u> </u>	253 463	904,233 1,650,064
		Wyvil Primary School	265/			1 1		61		59	6		65	65	5	53	10									-	463	1,838,264
	L	Primary Total (excluding middle deemed)	100-	1,567	1:	7 5		2,852		2,816			2,576	2,550	2,48			0	0	0	0	0	C		1	Ē		70,851,679
							л	л							л		·							л				
		Primary Middle Deemed										-																
	I	ļ					ļ									I											0	0
		Middle Deemed Primary Total		G	) (	0 0		0		0		0 0	0 0	G		0 0	0	0	0	0	0	0	C				0	0
		Primary Total		1,567	1	7 5	i (	2,852	(	2,816	2,63	4 14	2,576	2,550	2,48	ō 2,420	35	0	0	0	0	0	C				19,970	70,851,679
		Funding for SEN primary pupils with SEN in receipt of individually as: Academies	signed resources in																									
		Secondary																										
		Archbishop Tenison's School	5403															101	99	105		93	81			56	535	2,120,835
		Bishop Thomas Grant Catholic Secondary School	5401															184	193			176	173			0	919	4,076,962
		Charles Edward Brooke School	4509															90	136			147	138			79	738	2,941,778
		Dunraven School La Retraite Roman Catholic Girls' School	5402 5400															191 150	217 143			182	191			189	1,163 912	4,322,595 3,211,879
		Lilan Baylis Technology School	4321			-												123	143			145	130			189	912	2,749,712
		London Nautical School	5405			-					-							119	119			114	114			99	679	2,577,122
		Norwood School	4223															156	147			144	108			11	704	3,068,486
		St Martin In the Fields High School for Girls	5404	1														150	142	151		133	138			134	848	3,167,442
		Stockwell Park School	4322															202				204	170			0	982	
		The Elmgreen School	4731	1														179	180	180		0	C			0	539	2,283,605
		Secondary Total (excluding middle deemed)		0	) (	0 0		0	(	0	(	0 0	0 0	0		0 0	0	1,645	1,709	1,696	0	1,466	1,365		0	757	8,638	34,877,431
	-	Secondary Middle Deemed			1	1	1	1	1			1			l.				-					1	1	T	0	
	۱ <u> </u>	۴			l		·	·	l			+			·				l	ı I	I		I	l	·		U	0
		Middle Deemed Secondary Total		C	) (	0 0		0	(	0 0	(	0 (	0 0	0 0		0 0		0	0	0	0	0	C	(	0	0	0	0
		Secondary Total		C	) (	0 0		0	(	0 0	(	0 0	0 0	0 0		0 0		1,645	1,709	1,696	0	1,466	1,365	(	0	757	8,638	34,877,431
		Funding for SEN secondary pupils with SEN in receipt of individually Academies	assigned resources in																									

		ERRORS/WARNINGS ARE PRESENT NG PERIOD 2 (2009-10)										Do not delete this column				Do not delete this column			Do not delete this column
Children, S	ichools an	nd Families Financial Data Collection		-								t del				t del colur			t del colur
Year		2009-10	Local Authority Name	1								o no his c				o no his c			o no his c
	D Komolafe		Tel No									ă≠				ă∓			ă∓
		Table 3a		Additional P	upil Led Fund	ling	-						LSC Funding	9	1	-		ig neeus assi	
		Nursery / Primary / Secondary schools			School KS1 or KS2 A ace Led Funding R unding		Personalised Learning	Practical Learning Options	Difference in Funding For Pupils educated additionally at FE colleges, WBLP or	Local Authority "Top- up" for Sixth	Teachers Pat Grant 50% allocated on		LSC Grant Allocation Funding Sixth	LSC Teachers Pay Grant 50% allocated on pupil	LSC reachers	5			
				Classes 3 & 4 year olds)	Class -Based	Ghost- Funding (Roll Protection)		Options	Providers of more practical learning options	Form Pupils	pupil numbers	(4) Total	Form Pupils	numbers	on Actuals				(6) Total AEN Learning
			Unit value Nursery (£)	) 1,996.73								Additional				(5)			needs
Place-Led or	Sorting		Unit value Primary (£ Unit value Secondary (£)	0 0		3,284.30	80.16	138.00	0			Pupil Led				Total LSC			associated
Pupil-Led	column for Authorities											Funding				Funding			with EAL
Funding	own use	(1) School name Telferscot Primary School	(2) DCSF number 2591	£	£	£	£ 13,467	£	£	£	£ 13,508	£ 26,976	£	£	£	£	£	£	£ 0
		The Reay Primary School	5206				14,109				14,134	28,242							0
		Vauxhall Primary School	2617				12,586				12,831	25,417							0
		Walnut Tree Walk Primary School	2626	6			14,910				15,299	30,209							0
		Woodmansterne Primary School	2657				28,297				27,918	56,215							0
[		Wyvil Primary School	2664	Ļ			30,542				31,848	62,390							0
		Primary Total (excluding middle deemed)		0	0	121,519	1,244,606	(	0 0		1,200,842	2,566,967					0	0	0
		Primary Middle Deemed																	
												0							0
Contact Place-Led or		liddle Deemed Primary Total		0	0	0			0		0	0					C	0	0
		Primary Total		0	0	121,519	1,244,606	(	0 0		1,200,842	2,566,967					C	0	0
		Funding for SEN primary pupils with SEN in receipt of individually a Academies	ssigned resources in																
		Secondary																	
		Archbishop Tenison's School	5403				74,587				35,333	133,932	264,833	6,731	13,171	284,73			0
		Bishop Thomas Grant Catholic Secondary School	5401				139,392				67,922	255,476	378,520	C	0 0	378,52			0
		Charles Edward Brooke School	4509				91,461	39,330			49,010	179,801	475,511	9,496		501,58			0
		Dunraven School La Retraite Roman Catholic Girls' School	5402 5400				146,973 107,601	51,475 39,054			72,014 53,509	270,461 200,165	1,207,115	22,718 22,718		1,252,16			0
		Lilian Baylis Technology School	4321				92,194				45,810	171,400	1,029,004	22,710	15,368	1,067,97			0
		London Nautical School	5405				86,081	31,464			42,934	160,479	503,425	11,900	11,638	526,96	2		0
		Norwood School	4223				107,845				51,121	193,742	161,925	1,322		163,24			0
		St Martin In the Fields High School for Girls	5404				108,334				52,769	198,502	837,626	16,107					0
		Stockwell Park School	4322	2			148,685	51,613	3		72,587	272,885	0	0	) (	)	D		0
		The Elmgreen School	4731				131,811	(	D		38,045	169,856	0	C	) (	)	D		0
		Secondary Total (excluding middle deemed)		0	0	0	1,234,964	390,682	2 0	C	581,053	2,206,699	4,858,839	90,991	90,991	5,040,82	1 0	0	0
		Secondary Middle Deemed																	
												0					D		0
		Middle Deemed Secondary Total		0	0	0			0	C	0	0	0				0 0	0	0
		Secondary Total		0	0	0			0	C	581,053	2,206,699	4,858,839	90,991	90,991	5,040,82	1 0	0	0
		Funding for SEN secondary pupils with SEN in receipt of individual Academies	y assigned resources in																

		ERRORS/WARNINGS ARE PRESENT NG PERIOD 2 (2009-10)						Do not delete this column			Do not delete this column			Do not delete this column			Do not delete this column
Children, S	schools an	d Families Financial Data Collection		-				olu te			t de			olu te			olu
Year		2009-10	Local Authority Name	1				on si			on o si			or si			or o si
	D Komolafe		Tel No					° €			S ₽			2 <del>€</del>			8 €
Contact	D Komolare		Tel No	1													
		Table 3a		ind Special c	ducational n	eeds (pupil le	d)			opeciai	AEN - Othou	r learning nee	de	AEN -Socia	Need		
				ALIN - Identil	leu opecial e			1	oducational	noode (non-r	(hal lind	ALIN - Other	l leanning nee	1		Inteeu	I I
		Nursery / Primary / Secondary schools			Pupils with or without statements (pupil-led)		Pupils with or without statements (place-led treated as pupil-led)				(8) Total AEN identified				AEN based		
					Attainement & Places - Identifie	(7) Total AEN		h Other					on EAL, Mobility & FSM				
					ESM)			Special	Outreach 4,948.19	Otner	Special			-	(pupil-led)		
r	r		Unit value Primary (£)	7,937.07			-	Educational	4,946.19		educational		-	(9) Total AEN			(10) Total
Place-Led or	Sorting column for		Unit value Secondary (£)					Needs (pupil- led)			needs (non- pupil led)			- Other learning needs			AEN -Social Need
Pupil-Led	Authorities													Ť			
Funding	own use	(1) School name	(2) DCSF number	£	£	£	£	£	£	£	£	£	£	£	£	£	£
		Telferscot Primary School	2591	15,874	20,976			36,851			C			0	36,693		36,693
		The Reay Primary School	5206	47,622	25,118			72,741			C			0	50,924		50,924
		Vauxhall Primary School	2617	39,685	45,927			85,612			C			0	92,285		92,285
		Walnut Tree Walk Primary School	2626	39,685	44,423			84,108			C			C	101,363		101,363
		Woodmansterne Primary School	2657	15,874	61,917			77,792			C			0	118,101		118,101
		Wyvil Primary School	2664	87,308	86,727		215,741	389,775	54,430		54,430			0	172,050		172,050
		Primary Total (excluding middle deemed)		2,746,226	3,252,588	0	1,205,380	7,204,194	712,540	(	712,540	(	0	) (	5,646,989	0	5,646,989
		Primary Middle Deemed															
								0			C			0			0
		Middle Deemed Primary Total		0	0	0	0	0	0	(	0 0	(	) (	2 C	0	0	0
		Primary Total		2,746,226	3,252,588	0	1,205,380	7,204,194	712,540	(	712,540	0	0	0 0	5,646,989	0	5,646,989
		Funding for SEN primary pupils with SEN in receipt of individually a Academies	ssigned resources in					0									
		Secondary															
		Archbishop Tenison's School	5403	89,377	63,916		1	153,294			0				78,136		78,136
		Bishop Thomas Grant Catholic Secondary School	5401	126,326	112,212			238,538			0				118,721		118,721
		Charles Edward Brooke School	4509	21,956	169,589		l	191,545					1		179,275		179,275
		Dunraven School	5402	106,989	120,739		61,351	289,079	20,638		20,638		1		129,738		129,738
		La Retraite Roman Catholic Girls' School	5400	18,820	84,299			103,118					1	1 0	109,289		109,289
		Lilian Baylis Technology School	4321	109,404	209,256			318,660					1	-	257,083		257,083
		London Nautical School	5405	120,398	59,484			179,882			1		1	1	60,269		60,269
		Norwood School	4223	54,012	186,617		l	240,629					1		163,666		163,666
		St Martin In the Fields High School for Girls	5404	44,602	101,530		45,523	191,655	9,896		9,896		1		91,178		91,178
		Stockwell Park School	4322	82,241	358,288		.,	440,529	.,		0		1		412,519		412,519
		The Elmgreen School	4731		127,445		83,822	258,489	17,463		17,463		1		110,247		110,247
	Seco	Secondary Total (excluding middle deemed)		821,347	1,593,375	0	190,697	2,605,419	47,997	(	47,997	(	) (	D (	1,710,121	0	1,710,121
		Secondary Middle Deemed															
								0			C			0			0
		Middle Deemed Secondary Total		0	0	0	0	0	0	(	) C	(	) (	0 0	0	0	0
		Secondary Total		821,347	1,593,375	0	190,697	2,605,419	47,997	(	47,997	(	0 0	0 0	1,710,121	0	1,710,121
		Funding for SEN secondary pupils with SEN in receipt of individual Academies					0										

TABLE 3	a: FUND	ERRORS/WARNINGS ARE PRESENT DING PERIOD 2 (2009-10)						8 c							8 c			8 c	9 c	<u>ع</u> د
		and Families Financial Data Collection		-				Do not delete this column							Do not delete this column			Do not delete this column	Do not delete this column	Do not delete this column
								col d										co d	co d	co d
Year		2009-10	Local Authority Name	]				o n his							o n his			o n chis	o n his	o n his
Contact	D Komolaf	fe	Tel No					<u> </u>							<u>∩</u> ∓			<u>∩</u> ∓	<u> </u>	<u> </u>
				-																
		Table 3a		Site-specific	: factors(inclu	iding pupil lec	)	-	School-spec	ific factors(in	cluding pupil	led)			r	Budget adju	stments	7		
		Nursery / Primary / Secondary schools		Premises Floor Area	NNDR	Federation Managem ent Support	Capital Managem ent Support	(11) Total Site-	Lumpsum	Small School Protection & Curriculum Protection	Split Site	Free School Meals Taken	Delegation of Paid Meals Subsidy	Teachers Pay Grant 50% allocated on Actuals	(12) Total School-	Transitional provision	Abatement of Secondary Funding			
			Unit value Nursery (£	8.13	N/A	20,000.00	30,000.00	specific	41,695.06	1,578.49		2.12		N/A	specific				(14)	(15)
			Unit value Primary (£	8.13		20,000.00	30,000.00	factors	10,168.04	1,578.49	19,909.64	2.12		IN/A	factors			(13)	Minimum	TOTAL
Place-Led or	Sorting column for	r	Unit value Secondary (£	9.92		20,000.00	30,000.00	(including pupil led)	10,168.04	1,642.51	19,909.64				(including pupil led)			Total budget adjustments	Funding Guarantee	BUDGET SHARE
Pupil-Led Funding	Authorities own use		(2) DCSF number	£			£	£	£	.,	,			£	£	£	£	£	£	£
		Telferscot Primary School	2591	12,262	14,30	з с	0	26,569	20,336	0	C	16,918	0	5,655	42,909			0	11,560	979,970
		The Reay Primary School	5206	i 14,163	5	0 0	0	14,163	20,336	0	C	18,932	12,130	379	51,776			0	0	1,053,208
		Vauxhall Primary School	2617				0	44,476	20,336	6,314	C	39,877	0	10,802	77,329			0	35,405	1,118,902
		Walnut Tree Walk Primary School	2626				0	52,202	20,336	0	C	36,252	0	10,741	67,329			0	0	1,239,44
		Woodmansterne Primary School	2657	- 7 -			0	58,735	10,168	0	C	28,196	0	9,890	48,254			0	11,987	2,021,148
		Wyvil Primary School	2664	26,637	5,26	2 0	0	31,899	20,336	0	0	68,073	0	58,975	147,384			0	27,217	2,723,410
		Primary Total (excluding middle deemed)		1,191,477	746,57	5 120,000	0	2,058,053	996,468	261,866	238,916	2,435,329	285,804	972,379	5,190,762	C	0	0	571,894	94,803,078
		Primary Middle Deemed																		
		r ninary widdle Deemed						0							0		1	0		(
							1	0							0			Ű		
		Middle Deemed Primary Total		0			0	0	0					0	0	C	0	0	0	(
		Primary Total		1,191,477			0	2,058,053	996,468					972,379	5,190,762	C	0	0	571,894	94,803,078
		Funding for SEN primary pupils with SEN in receipt of individually a Academies Secondary	assigned resources in																	
		Archbishop Tenison's School	5403			0 0	0	47,261	30,504	77,000	C	45,965	0	81,203				0	0	3,052,864
		Bishop Thomas Grant Catholic Secondary School	5401			0 0	0	100,376	10,168	0	C	50,646	0	77,307	138,122		ļ	0	0	5,306,715
		Charles Edward Brooke School	4509		. (	0 0	30,000	114,652	10,168	0	99,548		0	102,226	317,491			0	0	4,426,129
		Dunraven School	5402			0	30,000 30,000	134,007	10,168 10,168	0	59,729	75,757 57,030	0	137,694 94,756	283,347 161,954			0	0	6,702,032
		La Retraite Roman Catholic Girls' School	4321		149,38		30,000	217,901	20,336	0	L C	172,368	0	94,756	253,131			0	0	4,967,143
		Lilian Baylis Technology School London Nautical School	4321				0	217,901 80,843	20,336	0		51,498	0	60,427				0	34,186	4,002,074
		Norwood School	4223		63,050		30,000	178,843	10,168	0	0	102,570	0	84,593	143,384			0	0	4,205,944
		St Martin In the Fields High School for Girls	5404				30,000	80,426	10,168	0	0	62,138	0	73,366	145,671			0	0	4,750,403
		Stockwell Park School	4322			5 0	0	144,716	10,168	0	0	274,086	0	35,585	319,839			0	0	5,947,503
		The Elmgreen School	4731	79,989	76,293	3 0	0	156,282	20,336	50,918	0	85,120	0	0	156,374			0	0	3,152,315
		Secondary Total (excluding middle deemed)	•	943,007	305,067	7 0	120,000	1,368,075	162,689	127,918	159,277	1,082,726	0	818,906	2,351,516	0	0	0	34,186	50,242,265
		Secondary Middle Deemed																		
			[	[	1	1	1	0				1		[	0	[	1	0		(
	I		ł.	I	1	1	1	•	l		I	1	l	ļ	0	!	1			
		Middle Deemed Secondary Total		0			0	0	0					0	0	0	0	0	0	(
		Secondary Total		943,007			120,000	1,368,075	162,689					818,906	2,351,516	0	0	0	34,186	50,242,265
		Funding for SEN secondary pupils with SEN in receipt of individual Academies	lly assigned resources in																	

	NO ERRORS/WARNING Bb: FUNDING PERIOD 2 (2009-10)																			
Children,	Schools and Families Financial Data Co	ollection							Ta	ble 3b - Sch	nool Level I	nformation							m n	m n n
Year	2009-10	Local Authority Name	Lambeth			Local Authority Number	208	Email Addro	ess	Dkomolafe@	lambeth.gov	uk							Donotdelete this column	Donotdelete this column
Contact	D Komolafe	Tel No.	020 7926 97	32		Version No.	1	Completion	Date	09/04/2009			]							
	Table 3b		Place-led fur	nding																
	Special schools		Band 1	Band 2	Band 3	Band 4														(3) Total
Sorting column for		Unit value (£)	17,813.49	12,865.30	9.896.38	4,948.19													(16) Total places	Place-led funding
Authorities own use	(1) School name	(2) DCSF number	Places	Places	Places	Places	Places	Places	Places	Places	Places	Places	Places	Places	Places	Places	Places	Places		£
	-																		·	
	Elm Court School	7115		59	32	10													100	1,113,838
	Lansdowne School	7001		56	69	10													135	1,453,531
	The Livity School	7194		0	0	10													80	1,296,426
	The Michael Tippett School	7195		0	0	10													80	1,296,426
	Turney Primary and Secondary Special School	5950	0	70	85	10			[	ļ	<u> </u>			[	<u> </u>	<u> </u>		[	165	1,790,503
	Special Total		140	185	186	50	(	) (	) (	0 0	0 0	0	(	C	0	0	) C	C	560	6,950,725

### NO ERRORS/WARNINGS

### TABLE 3b: FUNDING PERIOD 2 (2009-10) 10

Children, Schools and Families Financial Data Collection

Year	2009-10	
Contact	D Komolafe	

	Table 3b		Pupil-led Fu	nding					-					
Sorting column for	Special sch	Nursery	KS1	KS2	KS3	KS4	Sixth Form	Teachers Pay Grant 50% allocated on pupil numbers	Personalised Learning	Practical Learning Options			(4) Total Pupil-	
		1,462.17	1,282.21	1,124.75	1,450.92	1,630.88	1,878.33						led funding	
Authorities own use	(1) School name	(2) DCSF number	£	£	£	£	£	£	£	£	£	£	£	£
			1											1
	Elm Court School	7115	0	0	0	76,899	61,974	0	23,696	12,961	5,244			180,774
	Lansdowne School	7001	0	0	0	82,703	73,390	15,027	29,198	13,939	6,210			220,467
	The Livity School	7194	9,504	35,902	39,366	0	0	0	14,465	4,008	0			103,245
	The Michael Tippett School	7195	0	0	0	34,822	29,356	46,958	18,963	5,869	2,484			138,453
	Turney Primary and Secondary Special School	5950	0	37,184	59,612	50,782	16,309	11,270	29,887	14,571	1,380			220,996
	Special Total		9,504	73,086	98,978	245,206	181,028	73,255	116,211	51,349	15,318	0	0	863,935

	NO ERRORS/WAR b: FUNDING PERIOD 2 (2009-10) Schools and Families Financial Data Collection			Do not delete this colum n			Do not delete this colum n				Do not delete this colum n					Do not delete this colum n
Year	2009-10			th is			th is				o n this					th is
Contact	D Komolafe															6
	Table 3b		AEN -Learn associated	•	AEN -Social	Need		Site-specific	factors (incl	uding pupil-le	d)	School-spec	ific factors (ir	ncluding pupil	led)	
Sorting	Special sc	hools		(6) Total AEN -Learning needs associated with EAL	AEN based on EAL, Mobility & FSM (pupil-led)		(10) Total AEN -Social Need	Premises Floor Area	NNDR	Capital Management Support	(11) Total Site specific factors (including pupil	Lumpsum	Split Site	Free School Meals Taken	Teachers Pay Grant 50% allocated on Actual	(12) Total School- specific factors (including pupil
column for		Unit value (£)						29.29		30,000.00	led)	31,055.93	19,909.64			led)
Authorities own use	(1) School name	(2) DCSF number	£	£	£	£	£	£			£	£	£	£	£	£
	Elm Court School	7115			26,500		26,500	118,880	0		118,880	62,112	0	21 706	45,867	129,684
	Lansdowne School	7113		0	40.885		40,885	55,999	0	0	55,999	31,056	0	21,706 21,280	45,007	77,542
	The Livity School	7194		0	31,593		31,593		0	0	79,019	62,112	0	18,529	9,348	89,988
	The Michael Tippett School	7195		0	27,370		27,370	83,383	0	0	83,383	62,112	0	14,470	0	76,582
	Turney Primary and Secondary Special School	5950		0	49,841		49,841	72,957	0	0	72,957	31,056	0	26,326	35,350	92,732
	Special Total		(	0 0	176,189		0 176,189	410,238	0	0	410,238	248,447	0	102,311	115,771	466,529

	NO ERRORS/WARN	IINGS			
TABLE 3	Bb: FUNDING PERIOD 2 (2009-10)	-	a te	ar ete	
Children,	Schools and Families Financial Data Collect	-	delete olumn	dele	
Year	2009-10		1	o not nis co	o not nis c
Contact	D Komolafe			₽ Do	ă≑

	Table 3b		Budget adjus	stments		
Sorting	Special scho	pols	Transitional provision	(13) Total budget	(14) Minimum Funding	(15) TOTAL BUDGET
column for		Unit value (£)		adjustments	Guarantee	SHARE
Authorities own use	(1) School name	(2) DCSF number	£	£	£	£

Elm Court School	7115	0	0	1,569,676
Lansdowne School	7001	0	0	1,848,425
The Livity School	7194	0	0	1,600,272
The Michael Tippett School	7195	0	0	1,622,214
Turney Primary and Secondary Special School	5950	0	0	2,227,029

-				
Special Total	0	0	0	8,867,616

Do not delete this column

# 2009/2010 Section 52 Budget Statement

Table 4

Funding Factors Methodology

#### TABLE 4: FUNDING PERIOD 2 (2009-10)


For 2009-11 budget guidance please click here

For 2009-11 budget technical user guide please click here

#### Children, Schools and Families Financial Data Collection

Children, Sch	Children, Schools and Families Financial Data Collection Table 4: Funding Factors											
Year	2009-10	Local Authority Name	Lambeth	Local Authority Number	208	Email Address	<u>dkomolafe@lambeth.go</u> <u>v.uk</u>					
Contact	D Komolafe	Tel No.	020 7926 9732	Version No.	1	Completion Date	9/4/2009					

#### (1) Nursery, Primary and Secondary Schools



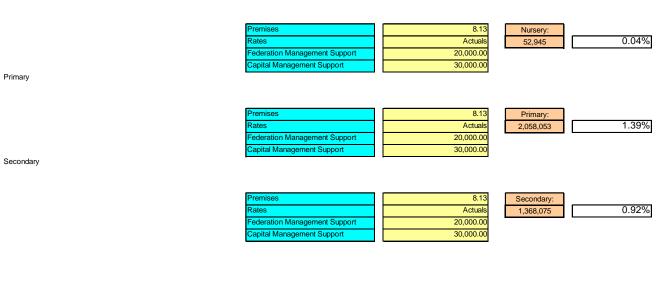
allocation for places based on their planned size.

KS 1 ALTERNATIVE FUNDING ROUTES FROM 1/9/03 (i.e. not by	oy AWPU) (11)				
Class-based			Nursery: 0		
Class-based			Primary: 0		
			Nursery:		
Ghost funding			0		
Ghost funding	Protected Roll Places	3,284.30	Primary: 121,519	0.08%	
Method and worked example(s) where	re appropriate:				
Due to the Clapham Park Housing Project some schools' rolls were protect as Ghost-Funding below:	ted with additional pupil fur	nding (Year 7) classified			
Difference in funding for pupils educated additionally at F.E colleges, work based learning providers or other providers of more practical learning options			о		
Method and worked example(s) when	re appropriate:				
n/a					
FUNDING OF SIXTH FORM PUPILS FROM LOCAL AUTHORITY FUNDS	S (12)				
"Тор-ир"			0		
			Secondary:		
Method and worked example(s) when	re appropriate:	]	0		
Method and Worked example(5) when					
n/a					
[					
OTHER PLACE-LED FUNDING TREATED AS PUPIL-LED such as in boa	arding units and hostels (1	3)			
			Nursery:		
Teache	ners Pay Grant 50%	weighted pupil units	38,737	0.03%	
	ners Pay Grant 50% nalised Learning	weighted pupil units 80.16	Primary: 2,445,448	1.65%	
Teache	ers Pay Grant 50%	weighted pupil units			
	nalised Learning cal Learning Options	244.55 138.00	Secondary: 2,206,699	1.49%	
Method and worked example(s) when			2,200,000		
Fifty percent of the Teachers Pay Grant is allocated based on weighted Jar		ers.			
Personalised Learning Grant is allocated based on pupil numbers as at Ja	anuary PLASC.				
Practical Learning Options Grant is allocated based on actual KS4 pupils a	as at January PLASC.				
LSC GRANT ALLOCATION FUNDING SIXTH FORM PUPILS (14)					
<b>.</b> , , , , , , , , , , , , , , , , , , ,					
FTE Pupils (LSC Funded)	757		4,831,859	3.26%	
				0.2070	
			Secondary: 4,831,859		
Method and worked example(s) where	re appropriate:				
The Authority has funded schools with sixth forms in accordance with the a year.	allocation received from the	ELSC for the financial			
Fifty percent of the Teachers Pay Grant from the LSC is allocated based or	n weighted January PLAS	C pupil numbers.			

AEN -Learning needs associated with EAL (15)				
· · ·				
			Nursery: 0	
			Primary:	
			0	
			Secondary:	ļ]
			0	
Method and worke	d example(s) where appropriate:			
n/a				
174				
AEN Identified Special Educational Needs (pupil led) (1	6)			
SEN - pupils with or without statements (pupil-led) Nam	ed Pupil Individually Assigned Resources (	(17)		
Nursery				
Tursery	Statements	7,937.07	Nursery:	0.03%
Primary	Statements	7,937.07	39,685	0.03%
	Statements	7,937.07	Primary: 2,746,226	1.85%
Secondary				
	Statements with EBD Statements without EBD	3,309.10 3,136.59	Secondary: 821,347	0.55%
		0,100.00	021,347	0.0078
SEN - pupils with or without statements (pupil-led) Othe	r (18)			
Nursery			Nursery:	
Primary	Non-Statemented SEN	12,300.28	61,501	0.04%
	Prior Attainment Free School Meals	278.67 232.86	Primary: 3,252,588	2.20%
Secondary	Prior Attainment	193.98		2.2070
	Free School Meals	286.48	Secondary: 1,593,375	1.08%
Method and worke	d example(s) where appropriate:			
Nursery and Primary Schools receive an allocation base	d on the number of statements as recorded	on the January		
PLASC/SLASC. Secondary Schools receive an allocation base difficulties in their statement as recorded on January PL	on on the number of statements with and w			
Nursery Schools receive equal allocations for non statem	nented SEN Pupils.			
Primary and Secondary Schools receive their non staten	nented SEN allocation based on Proxy India	cators (FSM Eligibility		
Prior Attainment).				
SEN - pupils with or without statements (place-led treate	ed as pupil-led) Named Pupil Individually As	ssigned Resources (19)		
Nursery				
			Nursery:	
			0	
Primary				
			Primary:	·
			0	
Secondary				
			Secondary	
			Secondary: 0	
Method and worke	d example(s) where appropriate:			

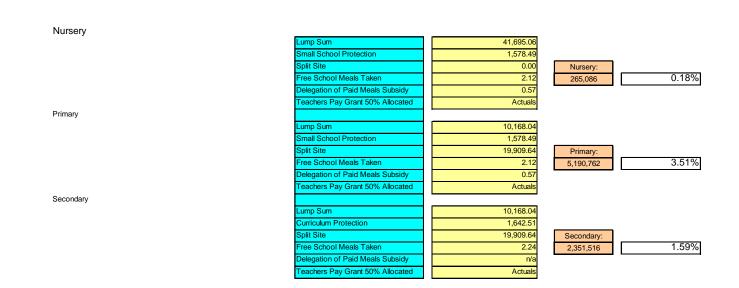
SEN - pupils with or without statements (place-led treated	as pupil-led) Other (20)	
Nursery		
		Nursery:       0
Primary		
		Primary:
Secondary	Special Units: Bands 1-3	r/a 1,205,380 0.81%
	Special Units: Bands 1-3	Secondary:           n/a         190,697
	example(s) where appropriate: ial education need specialism attract additional funding calc	ulated
Secondary Schools with Special Units with a designated s calculated on places.	pecial education need specialism attract additional funding	
AEN - Identified Special Educational Needs (not pupil led)	(21)	
	Outreach	4,948.19
	Ouicaut	4,940.19 Nursery: 148,446 0.10%
	Outreach	4,948.19 Primary:
	Outreach	<b>712,540</b> 0.48%
	L	Secondary: 47,997 0.03%
Method and worked	example(s) where appropriate:	
Nursery and Special units receive place funding for Outrea	ach work	
AEN - Other Learning Needs (22)		
		Nursery:
		Primary: 0
		Secondary:
		0
AEN - Social Needs (23)		
	Free School Meal Eligibility Mobility	450.59 511.42
	Fluency (EAL)	253.33 Nursery: 81,700 0.06%
	Free School Meal Eligibility Mobility	450.59 511.42
	Fluency (EAL)	253.33 Primary: 5,646,989 3.81%
	Free School Meal Eligibility Mobility	450.59 511.42 Secondary:
	Fluency (EAL)	<b>253.33 1,710,121</b> 1.15%
Mothod and warked	example(s) where appropriate:	
	באמווקוטנט) שוופוב מאהוסאוומובי	
	planned budget. The AEN budget is split 60% allocated to F ard mobility. Unit values are obtained by dividing the availabl	
budgets by the unit values in all schools.	are mobility. Only values are obtained by dividing the available	6

Nursery



Method and worked example(s) where appropriate:	
Available budget for floor area is allocated on actual internal floor area.	
Vational Non Domestic Rate allocations are based on actuals.	
Capital Management support is one-off sum available to eligible schools undertaking capital programmes exceeding $\pounds1.5$	ыM
Federated schools will receive management support for the first two years of the school becoming federated.	

School-Specific Factors (including pupil led) (25)



Method and worked example(s) where appropriate:
lursery Schools receive equal lump sums. Primary and Secondary schools receive an allocation on the basis of points for
lanned size ranges. Small schools allocations are made to nursery schools where the roll falls below 60 pupils.
rimary schools receive an allocation when their roll (excluding Nursery roll) falls below 190 pupils, a ceiling of £40,000
pplies.
econdary Schools receive Curriculum Protection where their roll (excluding Sixth form pupils) falls below 570, a ceiling of
75,000 applies.
plit site allocations are determined on the bases of points by derived by ranges of distance and major roads between site
he Free School Meal Take up allocation is determined by mulitpliving the number of of meals taken on PLASC day by 19
y the unit value.
rimary Schools receive an allocation for paid school meals subsidy using the January PLASC.
ifty percent of the Teachers Pay Grant is allocated as a percentage of actual payments for for 2005/06.

48

### BUDGET ADJUSTMENTS (26)

TRANSITIONAL PROVISION (27)

Method and worked example(s) where appropriate:

ABATEMENT OF Secondary (11-16) FUNDING arising from operation of the LA's formula (28)

Method and worked example(s) where appropriate:

MINIMUM FUNDING GUARANTEE (29)

Method and worked example(s) where appropriate:

Some schools receive an additional top-up allocation in order to meet the Minimum Funding Guarantee level of funding.

TOTAL FUNDS AVAILABLE TO MAINSTREAM SCHOOLS (30)

Method and worked example(s) where appropriate:



Nursery: 3,081 Primary: 571,894







#### SPECIAL SCHOOLS (31)

PLACE-LED FUNDING (32)

Band 1	17,813.49
Band 2	12,865.30
Band 3	9,896.38
Band 4	4,948.19

### Specia

Special

863,935

Special

Special 176,189

450 59 511.4

Method and worked example(s) where appropriate:

Places in one or more bands are allocated based on approved designation and are allocated to each school as follows: Band 1: Pupils with severe cognitive delay, diagnosed with autistic spectrum disorders and other complex disabilities, profound and multiple learning difficulties, medical needs, rare chromosome syndromes and physical sensory needs. Band 2: Pupils have a severe cognitive delay, are profoundly deaf, educationally blind or have profound sensory impairment Band 3: Pupils with social and communication needs, including a diagnosis of autism, with a combination of special educational needs such as; hearing impairment, visual impairment and speech and language difficulty. Band 4: Identifies pupils suitable for Outreach Services. Pupils working a key stage below age related expectations who may have; speech and language diffuculty, hearing or visual impairments, social and communication difficulty, specific learning difficulty needs.

#### PUPIL-LED FUNDING (33)



Method and worked example(s) where appropriate:

The Authority uses actual pupil numbers from the January PLASC return to calculate weigheted key stage funding for the financial year.

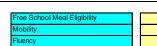
Fifty percent of the Teachers Pay Grant is allocated based on weighted January PLASC pupil numbers. Personalised Learning Grant is allocated based on pupil numbers as at January PLASC.

Practical Learning Options Grant is allocated based on actual KS4 pupils as at January PLASC

#### AEN - LEARNING NEEDS ASSOCIATED WITH EAL (34)

Method and worked example(s) where appropriate:

AEN - SOCIAL NEED (35)



Method and worked example(s) where appropriate:

The Additional Education Needs budget is 5% of the ISB planned budget. The AEN budget is split 60% allocated to Free School Meals, 30% to Fluency in English and 10% to inward mobility.

Unit values are obtained by dividing the available budgets by the unit values in all schools

SITE - SPECIFIC FACTORS (Including pupil-led) (36) 29.29 Rates Actual ment Suppor 20,000.0 anage Special 30,000.0 nt Suppor 410.238 Method and worked example(s) where appropriate:

Available budget for floor area is allocated on actual internal floor area.

National Non Domestic Rate allocations are based on actuals

Capital Management support is one-off sum available to eligible schools undertaking capital programmes exceeding £1.5M

31,055.93 \_ump Sum 19,909.64 Split Site 2.12 econdary Free School Meals Taker 2.24 eachers Pay Grant 50% Allocated Actual

Special 466,529

Method and worked example(s) where appropriate:

Special schools receive an allocation on the basis of points for planned size range.

Split site allocations are determined on the bases of points by derived by ranges of distance and major roads between sites. The Free School Meal Take up allocation is determined by mulitpliying the number of of meals taken on PLASC day by 190 by the unit value.

Fifty percent of the Teachers Pay Grant is allocated as a percentage of actual payments for for 2005/06.

BUDGET ADJUSTMENTS e.g transitional provision (38)

Method and worked example(s) where appropriate:

MINIMUM FUNDING GUARANTEE (39)

Method and worked example(s) where appropriate:

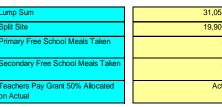
TOTAL FUNDS AVAILABLE TO SPECIAL SCHOOLS (40)

TOTAL FUNDS AVAILABLE TO ALL SCHOOLS (41)

Special 0

Special 8,867,616

All Schools 156,944,203



0

Spec

# 2010/2011 Section 52 Budget Statement

## Table 1

LA Level Information

TABLE 1: FUNDING PERIOD 3 (2010-11)

For 2009-11 budget guidance please click here

### For 2009-11 budget technical user guide please

click here

Children, Schools and Families Financial Data Collection Table 1 - Local Authority Information
3252364.784

Year	2010-11	Local Authority Name	Lambeth	Local Authority Number	208	Email Address	dkomolafe@lambeth.gov.uk
Contact	D Komolafe	Tel No.	020 7926 9732	Version No.	1	Completion Date	17/04/2009

1 SCHOOLS BUDGET	Nursery (a)	Primary (b)	Secondary (c)	Special (d)	Gross (e)	Income (f)	Net (g)
1.0.1 Individual Schools Budget	3,254,383	98,550,671	52,808,977	9,228,557	163,842,587		163,842,587
1.0.2 School Standards Grant - Maintained Schools	107,202	3,252,365	1,380,453	217,591	4,957,610	4,957,610	0
1.0.3 School Standards Grant - Pupil Referral Units	0	17,527	65,244	0	82,771	82,771	0
1.0.4 School Standards Grant (Personalisation) - Maintained Schools		936,802	1,209,830	27,771	2,174,403	2,174,403	0
1.0.5 School Standards Grant (Personalisation) - Pupil Referral Units		1,809	3,618	0	5,427	5,427	0
1.0.6 School Development Grant	107,820	4,380,590	5,712,942	130,386	10,331,738	10,331,738	0
1.0.7 Other Standards Fund Allocation - Devolved	316,902	4,203,189	938,590	99,678	5,558,358	5,558,358	0
1.0.8 Threshold and Performance Pay (Devolved)	0	0	0	0	0	, ,	0
1.0.9 Expenditure for Education of Children under 5s in Private/voluntary/independent settings	6,432,133				6,432,133	2,274,500	4,157,633
1.1.1 Support for schools in financial difficulty	0	0	0	0	0	0	0
1.1.2 School-specific contingencies	24,377	720,981	385,927	68,715	1,200,000	0	1,200,000
1.2.1 Provision for pupils with SEN (including assigned resources)	0	0	0	2,163,652	2,163,652	0	2,163,652
1.2.2 Provision for pupils with SEN, provision not included in line 1.2.1	0	0	0	0	0	0	0
1.2.3 Support for inclusion	7,154	393,646	170,695	11,190	582,685	0	582,685
1.2.4 Fees for pupils at independent special schools & abroad	0	0	0	4,286,759	4,286,759	0	4,286,759
1.2.5 SEN transport	0	0	0	0	0	0	0
1.2.6 Fees to independent schools for pupils without SEN	0	0	0	0	0	0	0
1.2.7 Inter-authority recoupment	0	0	0	5,279,893	5,279,893	1,546,245	3,733,648
1.2.8 Contribution to combined budgets	8,140	244,200	130,240	24,420	407,000	0	407,000

1.3.1 Pupil Referral Units

1.3.2 Behaviour Support Services

1.3.3 Education out of school

1.3.4 14 - 16 More practical learning options

1.3.5 Central expenditure on education of children under 5s

1.4.1 School Meals - nursery, primary and special schools1.4.2 Free school meals - eligibility1.4.3 Milk1.4.4 School kitchens - repair and maintenance

#### 1.5.1 Insurance

1.5.2 Museum and Library Services

1.5.3 School admissions

1.5.4 Licences/subscriptions

1.5.5 Miscellaneous (not more than 0.1% total of net SB)

1.5.6 Servicing of schools forums

1.5.7 Staff costs - supply cover (not sickness)

1.5.8 Supply cover - long term sickness

1.5.9 Termination of employment costs

1.6.1 School Development Grant - Non-Devolved

1.6.2 Other Standards Fund Allocation - Non-Devolved

1.6.3 Other Specific Grants

1.6.4 Performance Reward Grant

1.7.1 Capital Expenditure from Revenue (CERA) (Schools)1.7.2 Prudential borrowing costs

1.8.1 TOTAL SCHOOLS BUDGET

0	1,144,450	3,819,685	0	4,964,135	0	4,964,135
2,980	163,603	71,539	4,663	242,785	0	242,785
0	0	0	0	0	0	0
		130,379	0	130,379	130,379	0
19,920,743				19,920,743	15,103,293	4,817,450

86,311	3,848,559		98,412	4,033,282	3,443,598	589,684
0	0	0	0	0	0	0
4,845	92,056		0	96,901	85,338	11,563
4,136	184,406		4,715	193,257	0	193,257

0	0	0	0	0	0	0
0	0	0	0	0	0	0
3,360	184,396	80,632	5,255	273,643	0	273,643
0	0	0	0	0	0	0
0	0	0	0	0	0	0
0	0	0	0	0	0	0
0	0	0	0	0	0	0
0	0	0	0	0	0	0
0	0	0	0	0	0	0

30,073	1,654,655	658,498	38,612	2,381,838	2,381,838	0
29,690	1,664,033	650,108	38,119	2,381,950	2,381,950	0
9,479	418,185	253,832	67,817	749,313	749,313	0
0	0	0	0	0		0

0	0	0	0	0	0	0
0	0	0	0	0	0	0

30,349,726 122,056,122	68,471,188	21,796,205	242,673,242	51,206,760	191,466,481

105.035	2,372,546	100.723	182.822	2.761.126	2.761.126	0

#### MEMORANDUM ITEMS

9 Capital Expenditure (excluding CERA)

10 Expenditure covered by LSC Grant - Include below the part of the expenditure recorded in individual lines in the Schools budget that is supported

by the Learning and Skills Council.

10a.1 SIXTH FORM - Allocation from LSC for 16+ funding for secondary schools (included in expenditure 1.0.1 column (c))

10a.2 SIXTH FORM - Allocation from LSC for 16+ funding for special schools (included in expenditure 1.0.1 column (d))

10b.1 Sixth form element included at 1.2.1 above for pupils with and without statements

10b.2 Sixth form element included at 1.2.2 above for pupils with SEN, provision not included in line 1.2.1

10b.3 Sixth form element included at 1.2.4 above for pupils at independent special schools and abroad

10b.4 Sixth form element included at 1.2.6 above for pupils at independent schools (pupils without SEN)

10c.1 LSC Threshold and Performance Pay Costs (included in expenditure at 1.0.1 columns c and d)

10c.2 LSC Threshold and Performance Pay Costs (included in expenditure at 1.0.8 columns c and d)

4,960,208		4,960,208	4,960,208	0
	661,850	661,850	661,850	0
0	0	0	0	0
0	0	0	0	0
0	0	0	0	0
0	0	0	0	0

٦г

186,677	0	186,677	186,677	o
0	0	0	0	0

TABLE 1 NOTES

Note that the information you provide in this section will be taken into account when returned to DCSF.

# 2010/2011 Section 52 Budget Statement

## Table 2

School level information summary

NO ERRORS/WARNINGS TABLE 2: FUNDING PERIOD 3 (2010-11)

Children, Schools and Families Financial Data Collection

Table 2 - School Level Information

Year	2010-11	Local Authority Name	Lambeth	Local Authority Number	208	Email Address	dkomolafe@lambeth.gov.uk
Contact	D Komolafe	Tel No.	020 7926 9732	Version No.	1	Completion Date	17/04/2009

\*

		Nursery / Primary / Secondary schools		(3) Total age- weighted funding	(4) Total Additional Pupil Led Funding	(5) Total LSC Funding	(6) Total AEN- Learning needs associated with EAL	(7) Total AEN - Identified Special Educational Needs (pupil- led)	(8) Total Identified Special Educational Needs (non pupil-led)	(9) Total AEN - Other learning needs	(10) Total AEN - Social Need	(11) Total Site-specific factors (Including pupil-led)	(12) Total School- specific factors (including pupil led)	(13) Total budget adjustments	(14) Minimum funding guarantee	(15) TO	TAL BUDGET SI	HARE	(18) MFG VARIATION APPLIED?
	Sorting column for Authorities	(1) School name	(2) DCSF Number	£	£	£	£	£	£	£	£	£	£	£	£	£	(16) January 2010 Pupil Count	(17) £ per pupil	IF A VARIATION HAS BEEN APPLIED FOR ANY OF YOUR
Pupil-Led Funding		Nursery Schools																	
Pupil-Led		Effra Nursery School and Early Years Centre	1043	460,620	197,084		0	20,844	30,877	0	13,146	13,542	52,781	0	0	788,895	91	8,669	No Variation Applied
Pupil-Led		Ethelred Nursery School and Childrens' Centre	1049	278,397	120,372		0	12,907	30,877	0	16,697	11,433	61,137	0	0	531,819	55	9,669	No Variation Applied
Pupil-Led		Holmewood Nursery School	1058	453,027	196,916		0	12,907	30,877	0	22,905	13,149	60,415	0	0	790,197	90	8,829	No Variation Applied
Pupil-Led		Maytree Nursery School	1055	306,236	131,371		0	44,656	30,877	0	18,015	8,659	52,433	0	0	592,247		9,789	No Variation Applied
Pupil-Led		Triangle Nursery School	1027	303,706	131,315		0	12,907	30,877	0	14,120	8,137	50,163	0	0	551,225	60	9,187	No Variation Applied
			ſ	,								1	n		n	1			т
		(31) Total/average Nursery Schools	l	1,801,986	777,058		0	104,222	154,384	0	84,883	54,920	276,930	0	0	3,254,383	356	9,142	
		Primary Schools																	
		Allen Edwards Primary School	2808	1,534,763	51,947		0	123,655	0	0	179,506	48,430	103,009	0	0	2,041,310	416		No Variation Applied
		Archbishop Sumner Church of England Primary School	3307	832,604	28,207		0	104,185	0	0	57,780	10,373	50,723	0	11,621	1,095,492	225		No Variation Applied
		Ashmole Primary School Bonneville Primary School	2022 2897	819,180 1,529,263	27,737 52,596		0	74,906	0	0	73,321	26,122	65,676 86,135	0	0	1,086,943	222		No Variation Applied No Variation Applied
		Christ Church (Brixton) Church of England Primary School	3324	680,948	22,401		0	71.127	0	0	76,737		113.706	0	26.902	1,984,993			No Variation Applied
		Christ Church (Streatham) Church of England Primary School	3329	753,497	27,141		0	35,671	0	0	41,427		60,162	0	20,302	927,140			No Variation Applied
		Clapham Manor Primary School	2115	1,619,027	56,059		0	125,048	0	0	104,242			0	0	2,123,984			No Variation Applied
		Corpus Christi Catholic Primary School	5202	1,332,589	45,302		0	51.533	0	0	44.085		116.135	0	0	1,607,747			No Variation Applied
		Crown Lane Primary School	2783	1,482,469	50,585		0	204,786		0	158,880			0	0	2,035,769			No Variation Applied
		Durand Primary School	5207	3,081,685	102,861		0	158,059	0	0	166,431	46.464	235,686	0	0	3,791,187			No Variation Applied
		Elm Wood School	2794	1,037,714	33,255		0	113,507	0	0	77,031	27,691	81,444	0	0	1,370,644			No Variation Applied
		Fenstanton Primary School	2785	1,982,693	68,014		0	283,414	0	0	270,431	49,565	117,351	0	0	2,771,469	539	5,147	No Variation Applied
		Glenbrook Primary School	2836	1,405,548	72,890		0	172,524	0	0	141,342	58,098	102,595	0	0	1,952,997	383	5,099	No Variation Applied
		Granton Primary School	2265	1,579,542	54,828		0	108,714	0	0	128,314	34,277	86,231	0	0	1,991,906	430	4,632	No Variation Applied
		Heathbrook Primary School	2292	1,363,023	46,794		0	108,974	0	0	97,196	51,895	98,738	0	0	1,766,620	371	4,768	No Variation Applied
		Henry Cavendish Primary School	2295	1,537,017	50,668		0	86,148	0	0	57,848	50,567	70,337	0	0	1,852,585	412	4,502	No Variation Applied
		Henry Fawcett Primary School	2901	1,290,132	43,364		0	137,085	0	0	138,446	51,626	86,465	0	0	1,747,119	349	5,013	No Variation Applied
		Herbert Morrison Primary School	2868	810,948	24,722		0	38,329	0	0	56,533	23,322	70,028	0	23,700	1,047,581	216	4,850	No Variation Applied
		Hill Mead Primary School	2898	1,795,515	56,437		0	107,532	0	0	163,948	56,076	108,036	0	13,039	2,300,583	478		No Variation Applied
		Hitherfield Primary School	2900	1,743,494	55,985		0	176,682	0	0	134,389	46,074	91,507	0	0	2,248,130			No Variation Applied
		Holy Trinity Church of England Primary School	3621	1,464,571	52,838		0	101,186	0	0	88,891				0	1,797,988			No Variation Applied
		Immanuel and St Andrew Church of England Primary School	5205	899,004	29,555		0	97,691	0	0	53,135		63,413	0	0	1,153,580			No Variation Applied
		Igra Primary School	3643 2331	470,611	15,621		0	29,058 52,331	0	0	58,008 87,409	24,395	105,412	0	10,367	713,471			No Variation Applied
		Jessop Primary School		964,790	29,659		0		0	0	87,409		81,972	0	0	1,257,771 993.621			No Variation Applied
		Johanna Primary School Jubilee Primary School	2332 3000	721,116	23,232 55,660		0	51,168 538,002	0 185,261	0	71,041		98,393 139,441	0	2,452	993,621 2,800,422			No Variation Applied
		Jubilee Primary School Julian's School	3000	1,642,852 870,313	31,547		0	538,002 40,449	185,261	0	157,173			0	2,452	2,800,422			No Variation Applied No Variation Applied
		Kings Avenue School	2903	2.004.383	31,547		0	40,449	185,261	0	212,399	85,405	44,633	0	0	3,135,227	542		No Variation Applied
		Kingswood Primary School	2903	2,004,383	60,739		0	158.914	103,201	0	138.034			0	34,506	2,434,013			No Variation Applied
		· ·								0					34,500				
		Lark Hall Primary School (Including Lark Hall Centre for Pupils With Autism)	2371	1,452,034	51,103		0	820,494	313,914	0	152,034		145,100	0	0	3,013,878	402		No Variation Applied
		Loughborough Primary School	2905	1,713,914	56,481		0	136,807	0	0	152,715		105,059	0	0	2,222,427			No Variation Applied
		Macaulay Church of England Primary School	3375	803,707	27,152		0	81,810	0	0	29,593	11,920	47,130	0	0	1,001,312	217	4,614	No Variation Applied

TABLE 2: FUNDING PERIOD 3 (2010-11) Children, Schools and Families Financial Data Collection

Year	2010-11	
Contact	D Komolafe	

							Memoran	dum Items					
					Grants						Other		
	Nursery / Primary / Secondary schools		(19) SCHOOL STANDARDS GRANT	(20) SCHOOL STANDARDS GRANT (PERSONALI SATION)	(22) SCHOOL DEVELOPME NT GRANT - MAIN 2010-11	NT GRANT -	STANDARDS	PERFORMAN	FOR	(27) NOTIONAL SEN BUDGET	(28) LSC Pupils (January 2010)	(29) SCHOOL OPENING / CLOSING	(30) DATE OPENING / CLOSING
Sorting column for Authorities	(1) School name	(2) DCSF Number	£	£	£	£	£	£	£	£		C OR O	dd mmm yy

107,820

107,202

Pupil-Led Funding	Nurserv Schools		
Pupil-Led	Effra Nursery School and Early Years Centre	1043	24,100
Pupil-Led	Ethelred Nursery School and Childrens' Centre	1049	19,445
Pupil-Led	Holmewood Nursery School	1058	23,490
Pupil-Led	Maytree Nursery School	1055	20,219
Pupil-Led	Triangle Nursery School	1027	19,946

25,200	0	65,841	0	0	51,721		
17,073	0	49,316	0	0	43,784		
23,937	0	73,123	0	0	43,784		
21,702	0	64,617	0	0	75,532		
19,907	0	64,005	0	0	43,784		

0

0

258,606

316,902

0

(31) Total/average Nursery Schools

Primary Schools				
Allen Edwards Primary School		2808	63,550	26,0
Archbishop Sumner Church of England Prin	ary School	3307	39,988	11,6
Ashmole Primary School		2022	40,315	9,3
Bonneville Primary School		2897	63,355	21,8
Christ Church (Brixton) Church of England P	rimary School	3324	36,721	9,5
Christ Church (Streatham) Church of Englar	d Primary School	3329	38,009	6,4
Clapham Manor Primary School		2115	66,368	21,2
Corpus Christi Catholic Primary School		5202	56,591	8,4
Crown Lane Primary School		2783	61,564	31,1
Durand Primary School		5207	113,335	33,9
Elm Wood School		2794	49,601	14,0
Fenstanton Primary School		2785	79,637	40,6
Glenbrook Primary School		2836	58,922	25,2
Granton Primary School		2265	65,157	17,6
Heathbrook Primary School		2292	57,523	15,8
Henry Cavendish Primary School		2295	62,716	11,:
Henry Fawcett Primary School		2901	54,984	26,8
Herbert Morrison Primary School		2868	40,614	8,7
Hill Mead Primary School		2898	71,340	26,4
Hitherfield Primary School		2900	70,615	21,2
Holy Trinity Church of England Primary Sch	loc	3621	61,666	18,9
Immanuel and St Andrew Church of England	Primary School	5205	42,831	10,1
Iqra Primary School		3643	27,578	3,2
Jessop Primary School		2331	47,427	13,:
Johanna Primary School		2332	38,069	10,
Jubilee Primary School		3000	68,414	18,
Julian's School		5209	43,352	4,9
Kings Avenue School		2903	77,844	37,8
Kingswood Primary School		2359	77,358	26,
Lark Hall Primary School (Including Lark Ha	Centre for Pupils With Autism)	2371	61,775	30,4
Loughborough Primary School		2905	68,112	28,2
Macaulay Church of England Primary School		3375	39.341	5,3

64,897	0	104,225	0	0	123,655		
197,378	0	36,153	0	0	104,185		
37,198	0	56,664	0	0	74,906		
106,088	0	68,373	0	0	155,309		
34,606	0	50,988	0	0	71,127		
34,603	0	26,389	0	0	35,671		
118,131	0	74,169	0	0	125,048		
53,452	0	61,835	0	0	51,533		
110,687	0	96,273	0	0	204,786		
87,334	0	147,572	0	0	158,059		
52,047	0	43,849	0	0	113,507		
81,780	0	146,920	0	0	283,414		
127,782	0	84,034	0	0	172,524		
49,535	0	58,622	0	0	108,714		
128,205	0	77,555	0	0	108,974		
115,650	0	71,877	0	0	86,148		
59,592	0	95,784	0	0	137,085		
39,849	0	53,851	0	0	38,329		
85,358	0	105,234	0	0	107,532		
154,399	0	99,263	0	0	176,682		
50,059	0	46,365	0	0	101,186		
70,001	0	55,162	0	0	97,691		
29,114	0	18,486	0	0	29,058		
46,350	0	27,121	0	0	52,331		
47,241	0	51,734	0	0	51,168		
59,282	0	86,410	0	0	723,263		
72,071	0	18,486	0	0	40,449		
66,909	0	145,741	0	0	544,904		
128,070	0	58,789	0	0	158,914		
95,228	0	130,734	0	0	1,134,408		
65,492	0	96,560	0	0	136,807		
81,612	0	39,448	0	0	81,810		

\_

TABLE 2: FUNDING PERIOD 3 (2010-11) Children, Schools and Families Financial Data Collection

Table 2 - School Level Information

Year 2010-11 Contact D Komolafe

	Nursery / Primary / Secondary schools		(3) Total age- weighted funding	(4) Total Additional Pupil Led Funding	(5) Total LSC Funding	(6) Total AEN- Learning needs associated with EAL	(7) Total AEN - Identified Special Educational Needs (pupil- led)	(8) Total Identified Special Educational Needs (non pupil-led)	(9) Total AEN - Other learning needs	(10) Total AEN - Social Need	(11) Total Site-specific factors (Including pupil-led)	(12) Total School- specific factors (including pupil- led)	(13) Total budget adjustments	(14) Minimum funding guarantee	(15) TC	ITAL BUDGET S	SHARE	(18) MFG VARIATION APPLIED?
Sorting column for Authorities	(1) School name	(2) DCSF Number	£	£	£	£	£	£	£	£		£	£	£	£	(16) January 2010 Pupil Count	(17) £ per pupil	IF A VARIATION HAS BEEN APPLIED FOR ANY OF YOUR
	Orchard School	3642	596,991	21,090		c	56,615	0	0	88,930	25,354	96,994	0	0	885,974	164	5,402	No Variation Applied
	Paxton Primary School	2459	803,502	26,737		c	62,850	0	0	45,975	25,439	46,784	0	2,069	1,013,355	216	4,691	No Variation Applied
	Richard Atkins Primary School	2504	1,281,696	94,953		C	118,238	0	0	141,098	51,668	112,248	0	0	1,799,901	348		No Variation Applied
	Rosendale Primary School	2899 5204	2,372,865	83,535 56,300		C	115,045	0	0	68,027 49,964	80,352	62,913 101.667	0	0	2,782,736			No Variation Applied
	St Andrew's Catholic Primary School	5204 3403	1,623,638 736,418	56,300 26,447			45,718	0	0	49,964 83,221	9,521 20,824	101,667 49,431	0	0	1,918,156	443 203		No Variation Applied No Variation Applied
	St Andrew's Church of England Primary School St Anne's Catholic Primary School	5201	1,457,090	26,447 50,987			45,718 109,312	0	0	129,789	20,824	49,431 78,028	0	7,989	962,058			No Variation Applied
	St Bede's Catholic Infant School	5203	793,426	22,622			41,149	0	0	57,186	9,912	104,531	0	7,505	1,028,826	199		No Variation Applied
	St Bemadette Catholic Junior School	5200	792,435	32,229		0	70,459	0	0	46.942	11,173	76,682		0	1,029,919	232		No Variation Applied
	St Helen's Catholic School	3641	1,084,338	37,154		0	53,774	0	0	111,918	14,668	84,036	0	0	1,385,889	294		No Variation Applied
	St John the Divine Church of England Primary School	3457	868,468	29,131		C	47,785	0	0	79,999	25,275	64,128	0	0	1,114,786	234		No Variation Applied
	St John's Angell Town Church of England Primary School	3466	809,309	26,998		C	63,609	0	0	76,706	10,025	62,536	0	26,461	1,075,645			No Variation Applied
	St Jude's Church of England Primary School	3491	740,859	26,685		c	45,618	0	0	47,257	12,190	50,311	0	0	922,920	205	4,502	No Variation Applied
	St Leonard's Church of England Primary School	3493	726,171	26,030		c	79,203	0	0	32,941	11,334	34,180	0	0	909,859	200	4,549	No Variation Applied
	St Luke's Church of England Primary School	3499	723,302	26,065		c	79,617	0	0	33,547	8,825	49,589	0	0	920,945	200	4,605	No Variation Applied
	St Mark's Church of England Primary School	3502	693,996	24,838		c	57,414	0	0	52,584	20,763	44,647	. 0	0	894,242	191		No Variation Applied
	St Mary's Roman Catholic Primary School	5208	1,264,412	42,855		C	45,814	0	0	84,691	17,859	93,302	0	0	1,548,935	342		No Variation Applied
	St Saviour's Church of England Primary School	3589	741,815	26,783		c	36,294	0	0	33,542	21,963	42,160	0	0	902,556	205		No Variation Applied
	St Stephens Church of England Primary School	3596	761,079	25,046		C	84,979	0	0	76,831	11,825	68,368	0	0	1,028,127	204		No Variation Applied
	Stockwell Primary School	2902	1,707,083	57,026		C	69 134	0	0	136,603 47,323	56,290	107,045 63,586	0	0	2,199,713	460		No Variation Applied
	Streatham Wells Primary School Sudbourne Primary School	2895 2575	871,337	29,261 42,117		C	69,134 130,293	0	0	47,323 82.279	24,994 38.062	63,586 58,179	0	0	1,105,635			No Variation Applied
	Suddourne Primary School Sunnyhill Primary School	2575	1,229,812	42,117 50,088			130,293	0	0	126,285	44,090	58,179 89,221	0	2,038	1,580,742	334		No Variation Applied No Variation Applied
	Telferscot Primary School	2578	830,349	27,594			38,011	0	0	38,097	27,428	44,090	0	2,036	1,949,450	405		No Variation Applied
	The Reay Primary School	5206	868,775	28,889			74,130	0	0	52,885	15,155	52,804	0	0	1,092,638	223		No Variation Applied
	Vauxhall Primary School	2617	788,712	25,998			88,153	0	0	95,754	46,333	79,103		17,136	1,141,188			No Variation Applied
	Walnut Tree Walk Primary School	2626	940,402	30,900		c	86,566	0	0	105,306	54,583	68,659	0	0	1,286,417	253		No Variation Applied
	Woodmansterne Primary School	2657	1,716,066	57,504		C	81,217	0	0	122,786	60,377	49,050	0	0	2,087,000	463		No Variation Applied
	Wyvil Primary School	2664	1,911,795	63,815		c	403,204	56,607	0	178,730	33,763	150,118	0	0	2,798,034	522		No Variation Applied
r	Middle Deemed Primary Schools							1	1						1			
			0	0		c	0 0	0	0	0	0	0	0		0	0	0	
	(32) Total/average Primary Schools	Ī		2,644,171			7,432,376	741,043		5,862,984	2,083,069	5,245,470		178,278	98,550,671	20,144	4,892	1 1
	(32) Total/average Fillinary Schools	L	74,303,278	2,044,171			7,432,376	741,043	0	5,062,964	2,083,089	5,245,470	0	1/0,2/0	96,550,671	20,144	4,092	J I
	Secondary Schools																	
	Archbishop Tenison's School	5403	2,205,668	135,960	293,042	c	157,614	0	0	81.098	50.570	238.561	0	0	3.162.513	535	5.911	No Variation Applied
	Bishop Thomas Grant Catholic Secondary School	5401	4,240,041	259,224	555,525		245,333	0	0	123,309	107,402	140,881	0	0	5,671,716	1,015		No Variation Applied
	Charles Edward Brooke School	4509	3,059,449	182,162	478,128	C	194,686	0	0	186,059	90,578	325,953	0	0	4,517,015	738		No Variation Applied
	Dunraven School	5402	4,500,026	274,405	1,137,814	C	342,685	36,795	0	134,562	111,288	290,852	0	0	6,828,425	1,166		No Variation Applied
	La Retraite Roman Catholic Girls' School	5400	3,340,354	203,034	1,080,936	C	104,813	0	0	113,424	88,561	165,222	0	0	5,096,343	912		No Variation Applied
	Lilian Baylis Technology School	4321	2,859,701	173,860	0	c	324,977	0	0	266,664	222,698	255,907	0	0	4,103,806	619		No Variation Applied
	London Nautical School	5405	2,680,207	162,772	508,178	C	185,225	0	0	62,451	86,502	146,690	0	0	3,832,025	679	5,644	No Variation Applied
	Norwood School	4223	3,191,226	196,674	149,554	c	245,234	0	0	169,747	154,848	200,302	0	0	4,307,586	704	6,119	No Variation Applied
	St Martin In the Fields High School for Girls	5404	3,294,140	201,416	757,031	C	196,404	10,292	0	94,495	86,056	148,316	0	0	4,788,149	848		No Variation Applied
	Stockwell Park School	4322	4,531,295	276,880	0	c	447,215	0	0	427,761	153,702	321,384		0	6,158,236			No Variation Applied
	The Elmgreen School	4731	3,270,965	212,784	0	C (	348,071	31,134	0	152,329	203,991	123,886	0	0	4,343,162	722	6,015	No Variation Applied
	Middle Deemed Secondary Schools																	
	Middle Deemed Secondary Schools										~	0					~	
L			0	. 0	. 0		<b>1</b> U	. 0	. 0	0	0	0	. 0		U	0	U	·I
	(33) Total/average Secondary Schools	I	37,173,072	2,279,170	4,960,208	C	2,792,258	78,221	0	1,811,899	1,356,195	2,357,954	0	0	52,808,977	8,920	5,920	

TABLE 2: FUNDING PERIOD 3 (2010-11) Children, Schools and Families Financial Data Collection

Year	2010-11	
Contact	D Komolafe	

								Memoran	dum Items					
						Grants						Other		
	Nursery / Primary / Secondary schools		(19) SCHOOL STANDARDS GRANT	(20) SCHOOL STANDARDS GRANT (PERSONALI SATION)	DE	(22) SCHOOL EVELOPME IT GRANT - IAIN 2010-11	(23) SCHOOL DEVELOPME NT GRANT - OTHER 2010- 11	(24) OTHER STANDARDS FUND ALLOCATION	(25) THRESHOLD AND PERFORMAN CE PAY	(26) SUPPORT FOR SCHOOLS IN FINANCIAL DIFFICULTY	(27) NOTIONAL SEN BUDGET	(28) LSC Pupils (January 2010)	(29) SCHOOL OPENING / CLOSING	(30) DATE OPENING CLOSING
Sorting column for Authorities	(1) School name	(2) DCSF Number	£	£	Γ	£	£	£	£	£	£		C OR O	dd mmm y
	Orchard School	3642	36,791	9,301		55,839	0	34,481	0	0	56,615			1
	Paxton Primary School	2459	38,415	5,898		41,325	0	50,971	0	0	62,850			
	Richard Atkins Primary School	2504	54,178	21,324		50,641	0	105,286	0	0	118,238			
	Rosendale Primary School	2899	91,610	18,759		133,897	0	72,710	0	0	115,045			
	St Andrew's Catholic Primary School	5204	66,419	10,641		104,555	0	51,694	0	0	77,066			
	St Andrew's Church of England Primary School	3403	39,115	6,230		46,766	0	72,292	0	0	45,718			L
	St Anne's Catholic Primary School	5201	60,903	17,567		49,926	0	122,891	0	0	109,312			L
	St Bede's Catholic Infant School	5203	36,902	4,223		31,911	0	62,423	0	0	41,149			L
	St Bernadette Catholic Junior School	5200	41,378	10,606		106,516	0	27,468	0	0	70,459			L
	St Helen's Catholic School	3641	48,379	13,033		42,445	0	105,788	0	0	53,774			L
	St John the Divine Church of England Primary School	3457	41,110	6,456		38,549	0	51,646	0	0	47,785			I
	St John's Angell Town Church of England Primary School	3466	38,516	11,655	Ļ	35,726	0	73,885	0	0	63,609			I
	St Jude's Church of England Primary School	3491	37,583	7,638		46,323	0	25,346	0	0	45,618			L
	St Leonard's Church of England Primary School	3493	37,434	5,839		40,106	0	18,486	0	0	79,203			<b>I</b>
	St Luke's Church of England Primary School	3499	37,299	7,643		40,463	0	19,585	0	0	79,617			
	St Mark's Church of England Primary School	3502	36,290	7,216		33,424	0	33,263	0	0	57,414			
	St Mary's Roman Catholic Primary School	5208	54,673	8,757		52,481	0	73,326	0	0	45,814			
	St Saviour's Church of England Primary School	3589	37,583	7,688		34,048	0	18,486	0	0	36,294			
	St Stephens Church of England Primary School	3596	37,845	13,470		57,659	0	38,729	0	0	84,979			L
	Stockwell Primary School	2902	69,227	18,621		111,431	0	79,969	0	0	135,664			
	Streatham Wells Primary School	2895	41,340	8,524		68,933	0	68,789	0	0	69,134			L
	Sudbourne Primary School	2575	53,104	10,697		93,659	0	79,198	0	0	130,293			L
	Sunnyhill Primary School	2578	62,747	21,210	-	63,813	0	125,034	0	0	130,700			I
	Telferscot Primary School	2591	39,577	6,532	-	35,450	0	43,120	0	0	38,011			I
	The Reay Primary School	5206	40,968	7,076		45,121	0	50,332	0	0	74,130			l
	Vauxhall Primary School	2617	39,168	12,776	-	44,194	0	65,052	0	0	88,153			I
	Walnut Tree Walk Primary School	2626	43,128	10,616		43,496	0	54,408	0	0	86,566			
	Woodmansterne Primary School Wyvil Primary School	2657 2664	69,361 76,648	22,089		153,232 128,661	0	111,924	0	0	81,217 459,812			
	Middle Deemed Primary Schools													
	(32) Total/average Primary Schools Secondary Schools	I	3,252,365	936,802		4,380,590	0	4,203,189	0	0	8,173,420			
	Archbishop Tenison's School	5403	95,736	46,059	Г	340,659	0	61,604	0	0	157,614	56		
	Bishop Thomas Grant Catholic Secondary School	5401	131,470	92,733		585,956	0	77,885	0	0	245,333	96		
	Charles Edward Brooke School	4509	107,946	124,571		476,541	0	127,122	0	0	194,686	79		
	Dunraven School	5402	163,580	113,416		614,927	0	79,473	0	0	379,480	189		
	La Retraite Roman Catholic Girls' School	5400	131,107	68,509		615,300	0	105,236	0	0	104,813	189		
	Lilian Baylis Technology School	4321	111,322	162,006		538,161	0	107,562	0	0	324,977	0		
	London Nautical School	5405	121,651	50,711		455,490	0	20,335	0	0	185,225	99		
	Norwood School	4223	106,840	127,805		544,090	0	75,297	0	0	245,234	11		
	St Martin In the Fields High School for Girls	5404	126,928	78,490	L	536,969	0	96,721	0	0	206,696	134		L
	Stockwell Park School	4322	139,660	255,862		664,691	0	168,869	0	0	447,215	0		
	The Elmgreen School	4731	144,212	89,666		340,158	0	18,486	0	0	379,206	0		I
	Middle Deemed Secondary Schools				Г		I							1
·					L						· · · · · ·			·
	(33) Total/average Secondary Schools	I	1,380,453	1,209,830		5,712,942	0	938,590	0	0	2,870,479	853	1	

## NO ERRORS/WARNINGS TABLE 2: FUNDING PERIOD 3 (2010-11) Children, Schools and Families Financial Data Collection

Indext of the Microsoft School         Tumber         L	Special schools	т	(3) Total place-led funding	(4) Total Pupil-led Funding		(6) Total AEN- Learning needs associated with EAL			(10) Total AEN - Social Need	(11) Total Site-specific factors (Including pupil-led)	(12) Total School- specific factors (including pupil- led)	(13) Total budget adjustments	(14) Minimum funding guarantee	(15) TO	TAL BUDGET S	SHARE
insudores docid         101         131	(1) School name	(2) DCSF number	£	£		£			£	£	£	£	£	£	(16) January 2010 Pupil Count	(17 £ per p
Implementation         Total	Elm Court School	7445	4 450 205	407.000	Г				07.454	107.000	404.405			4 694 599	400	1
In long decide       714i       1.342.207       1.040.207       0.000.131       0.000       0.000.131					-	0						0	0 0			1
Image Primary and Secondary Special Schools       7220.72       805.828       0       102.029       430.000       42.020       0       0       2.216.440       198         (4) Total Average Special Schools       7220.72       805.828       0       102.029       430.000       42.020       0       0.220.697       90.000       97.042       3.033.130       5.02.079       0       103.206.07       90.000       97.042.445       3.033.130       5.02.079       0       103.026.07       90.000       97.042.445       3.033.130       5.02.079       0       103.026.07       90.000       97.042.445       3.033.130       5.02.079       0       103.026.07       90.000       97.042.445       3.033.130       5.02.079       0       103.026.07       90.000       97.042.445       3.033.130       5.02.079       0       103.026.07       90.000       97.042.445       3.033.130       5.02.079       103.042.697       2.90.000       105.020	The Livity School		1,348,287			0			32,766	84,551		C	0		80	2
(34) Total All Schools       7 220,773       005,022       0       102,007       102,007       0					L	0						C	0 0			2
(3) Total All Schools       100.507.110       6.596.227       4.0406.2001       0       10.328.457       97.3.648       0       7.942.443       3.033.138       0.3.482.671       0       178.278       163.042.687       20.0001         Monorandum items       0       0       7.942.444       3.033.138       0.3.482.671       0       178.278       163.042.687       20.0001         (36) Academy Funding for SEN pupils that would normally be delegated       0       0       153.042.607       0       153.042.607       0       153.042.607       153.042.60	Turney Primary and Secondary Special School	5950	1,862,128	229,265	L	0			51,675	78,063	95,314	0	0 0	2,316,446	165	
Memorandum items     (a) Academy Funding for SEN pupils that would normally be delegated     (a) Academy Funding for SEN pupils that would normally be delegated     (a) Total ISB     (a) Academy Specific Grants     (a) Total Specific Grants     (b) Total Specific Grants     (c) Total Specific Grants     (a) Total Specific Grants     (a) Total Specific Grants     (b) Total Specific Grants     (c) Total Threshold and Performance Pay     (c) Total Intenshold in financial difficulties     (c) Total Inducated funding to support schools in financial difficulties     (c) Total Threshold in financial difficulties     (c) Total Specific Jonals	(34) Total/average Special Schools		7,228,773	895,828		0			182,679	438,954	482,323	0	0	9,228,557	560	
(36) Academy Funding for SEN pupils that would normally be delegated       0         (37) Total ISB       103.042.607         (38) Academy Specific Grants       103.042.607         (39) Unallocated Specific Grants       103.042.607         (40) Total Specific Grants       103.042.607         (41) Unallocated Threshold and Performance Pay       103.042.607         (42) Total Threshold and Performance Pay       103.042.607         (43) Unallocated funding to support schools in financial difficulties       103.042.607         (44) Total funding for schools in financial difficulties       103.042.607	(35) Total All Schools		120,567,110	6,596,227	4,960,208	0	10,328,857	973,648	0 7,942,445	3,933,139	8,362,676	0	178,278	163,842,587	29,980	
(37) Total ISB       183,842,687         (38) Academy Specific Grants       183,842,687         (39) Unallocated Specific Grants       183,842,687         (40) Total Specific Grants       183,842,687         (41) Unallocated Threshold and Performance Pay       183,842,687         (42) Total Threshold and Performance Pay       183,842,687         (43) Unallocated funding to support schools in financial difficulties       183,842,687         (44) Total Threshold and Performance Pay       183,842,687         (45) Total Thresholos in financial difficulties       183,842,687         (46) Total Threshold and Performance Pay       183,842,687         (47) Total Threshold infinancial difficulties       183,842,687         (48) Total Threshold infinancial difficulties       183,842,687         (49) Total Threshold infinancial difficulties       184,842,847         (41) Total Funding for schools in financial difficulties       184,842,847         (42) Total Threshold infinancial difficulties       184,842,847         (43) Dital Threshold infinancial difficulties       184,842,847         (44) Total Funding for schools in financial difficulties       184,842,847	Memorandum items															
(38) Academy Specific Grants         (39) Unallocated Specific Grants         (40) Total Specific Grants         (41) Unallocated Threshold and Performance Pay         (42) Total Threshold and Performance Pay         (43) Unallocated funding to support schools in financial difficulties         (44) Total funding for schools in financial difficulties         (45) Total Specific Strates	(36) Academy Funding for SEN pupils that would normally be d	lelegated				[	o									
(39) Unallocated Specific Grants         (40) Total Specific Grants         (41) Unallocated Threshold and Performance Pay         (42) Total Threshold and Performance Pay         (43) Unallocated funding to support schools in financial difficulties         (44) Total funding for schools in financial difficulties         TABLE 2 Notes	(37)Total ISB													163,842,587	]	
(40) Total Specific Grants         (41) Unallocated Threshold and Performance Pay         (42) Total Threshold and Performance Pay         (43) Unallocated funding to support schools in financial difficulties         (44) Total funding for schools in financial difficulties         (45) Total Threshold and Performance Pay         (46) Total funding to support schools in financial difficulties         (47) Total funding for schools in financial difficulties         (48) Total funding to support schools in financial difficulties	(38) Academy Specific Grants															
(40) Total Specific Grants         (41) Unallocated Threshold and Performance Pay         (42) Total Threshold and Performance Pay         (43) Unallocated funding to support schools in financial difficulties         (44) Total funding for schools in financial difficulties         (44) Total funding for schools in financial difficulties         TABLE 2 Notes																
(43) Unallocated funding to support schools in financial difficulties         (44) Total funding for schools in financial difficulty         TABLE 2 Notes	(41) Unallocated Threshold and Performance Pay															
(44) Total funding for schools in financial difficulty           TABLE 2 Notes		ies														
	(44) Total funding for schools in financial difficulty															
	TABLE 2 Notos															
		taken into accou	unt when ret	turned to DCS	F											

.

Table 2 - School Level Information

								Memorano	dum Items				
						Grants					Other		
Special schools		(3) Total place-led funding	(19) SCHOOL STANDARDS GRANT	(20) SCHOOL STANDARDS GRANT (PERSONALI SATION)		DEVELOPINE	(23) SCHOOL DEVELOPME NT GRANT - OTHER 2010- 11	STANDARDS	(25) THRESHOLD AND PERFORMAN CE PAY	(26) SUPPORT FOR SCHOOLS IN FINANCIAL DIFFICULTY		(29) SCHOOL OPENING / CLOSING	(30) DATE OPENING / CLOSING
(1) School name	(2) DCSF number	£	£	£		£	£	£	£	£		C OR O	dd mm yy
	1	<b></b>			r								1
Elm Court School	7115	1,158,395	43,903	5,321		26,178	0	18,486	0	0			
Lansdowne School	7001	1,511,677	44,000	5,427		30,915	0	18,945	0	0			
The Livity School	7194	1,348,287	40,728	5,321		23,393	0	18,486	0	0			
The Michael Tippett School	7195	1,348,287	44,000	5,321		22,669	0	18,486	0	0			
Turney Primary and Secondary Special School	5950	1,862,128	44,960	6,381	[	27,232	0	25,275	0	0			
(34) Total/average Special Schools		7,228,773	217,591	27,771	[	130,386	0	99,678	0	0			
(35) Total All Schools		120,567,110	4,957,610	2,174,403	[	10,331,738	0	5,558,358	0	0	11,302,505 85	3	

Memorandum items

(36) Academy Funding for SEN pupils that would normally be delegated

(37)Total ISB

(38) Academy Specific Grants

(39) Unallocated Specific Grants

0 0 0 0 0 0

(40) Total Specific Grants	10,331,738 0 5,558,358
(41) Unallocated Threshold and Performance Pay	0
(42) Total Threshold and Performance Pay	0
(43) Unallocated funding to support schools in financial difficulties	0
(44) Total funding for schools in financial difficulty	0

# 2010/2011 Section 52 Budget Statement

## Table 3

**Detailed School level information** 

		NO ERRORS/WARNINGS																										
		NG PERIOD 3 (2010-11) d Families Financial Data Collection													Tal	alo 20 Sol	hool Level I	nformation	1								e _	
cilluren, a		u Families Financial Data Collection													Idi			mormation	1								e le t u m r	e let
Year		2010-11	Local Authority Name	Lambeth					Local Autho	ority Number	208	Email Addre	SS		dkomolafe@	@lambeth.g	gov.uk										Do not delete this column	Do not delete this column
Contact	D Komolafe		Tel No	020 7926 97	32				Version No		1	Completion	Date		17/04/2009													
																			-									
		Table 3a		Pupils funde	ed by year/a	ge groups - a	ige-weighte	d funding [Pl	LEASE NOTE	THAT ADDI	TIONAL BL	ANK COLUMN	S HAVE BEE	N PROVIDE	d in this se	CTION TO /	1	SHOULD YO	U REQUIRE	TO INCLUDE	1	L UNIT VALU	JES AND PU		RS]		<del>,                                     </del>	
				nursery 2-3 yr	nurson Avr	3 & 4 year				Year 1	Year 2	KS1 in Sp Unit	Year 3	Year 4	Year 5	Year 6	KS2 in Sp Unit	Year 7	Year 8	Year 9	KS3 in Sp Unit	Year 10	Year 11	KS4 in Sp Unit	Retakes	(28)		
		Nursery / Primary / Secondary schools		olds	olds	olds on Special Unit		Reception		Key S	Stage 1			Key S	Stage 2				Key Stage 3				Key Stage 4		(Year 12+)	LSC Pupils (Jan 2010)	(16) Total January	
		Un	it value Nursery (£)	5,061.76	5,061.76	6																					2010 Pupil	(3)
	Sortina	Un	it value Primary (£)	4,440.37	4,440.37	7 1,520.66		3,893.8	6	3,893.86	3,893.8	1,333.50	3,415.67	3,415.67	3,415.67	3,415.67	7 1,169.74										Count (FTE registered	Total age- weighted
Place-Led or	column for	Unit v	alue Secondary (£)															4,406.2	4,406.21	4,406.21	1,508.96	4,952.72	4,952.72	1,696.12			pupils)	funding
Pupil-Led Funding	Authorities own use	(1) School name	(2) DCSF number	Pupils	Pupils	Pupils	Pupils	Pupils	Pupils	Pupils	Pupils	Pupils	Pupils	Pupils	Pupils	Pupils	Pupils	Pupils	Pupils	Pupils	Pupils	Pupils	Pupils	Pupils	Pupils	Pupils		£
		Nursery																										
Pupil-Led		Effra Nursery School and Early Years Centre	1043	91		0		_																			91	
Pupil-Led		Ethelred Nursery School and Childrens' Centre	1049	55		)		_																			55	
Pupil-Led	-	Holmewood Nursery School	1058	90																							90	
Pupil-Led		Maytree Nursery School Triangle Nursery School	1055	60 60																							61 60	
Pupil-Led		Thangle Nursery School	1027	60	l	/																					00	303,700
		Nursery Total		355	1	1 0		0																			356	1,801,986
		Primary																										
		Allen Edwards Primary School	2808	33	(	)		6	1	57	7 5	54	55	60	57	35	9										416	1,534,763
		Archbishop Sumner Church of England Primary School	3307	21	(	0		23	9	30	) 3	30	30	30	31	24	4										225	832,604
		Ashmole Primary School	2022	21	(	0		2	9	30	) 2	28	30	28	30	26	6										222	819,180
		Bonneville Primary School	2897	25	(	D		6	D	59	9 8	54	58	59	47	54	4										416	1,529,263
		Christ Church (Brixton) Church of England Primary School	3324	20	(	0		20	В	27	7 1	19	22	23	26	18	8										183	680,948
		Christ Church (Streatham) Church of England Primary School	3329	0	(	D		30	0	30	) 3	80	29	29	30	31	0										208	753,497
		Clapham Manor Primary School	2115	26	(	0		6	D	60	) 6	60	59	59	60	57	7										441	1,619,027
		Corpus Christi Catholic Primary School	5202	29		)		50		53	3 4	13	55	42	10		6										361	
		Crown Lane Primary School	2783	26		)		6		57		56	55	46	54		8										402	
		Durand Primary School	5207	76		0		12		121		)7	110	100			4										830	
		Elm Wood School	2794	22		)		6		60		29	29	29			7										277	
		Fenstanton Primary School	2785	27		)		85		74		34	76				-										539	
		Glenbrook Primary School	2836	25		0		46	-	53		51	50	49	00		-										383	
		Granton Primary School	2265	26		1		56		60		60	52	59			7	L	ļ								430	
		Heathbrook Primary School	2292	21		0		56		57		17	48	46	45		1	ļ									371	
		Henry Cavendish Primary School	2295	48		1		5		61		53	53	44	51		4	ļ									412	
		Henry Fawcett Primary School	2901	26		J		56		56		12	45	42			~	ļ									349	
		Herbert Morrison Primary School	2868	21		1		58		25	-	25	19	22													216	
		Hill Mead Primary School	2898	63				90		60		58	51	51			-										478	1
		Hitherfield Primary School	2900	51		1		87		57		57	56	55			-										467	
		Holy Trinity Church of England Primary School	3621	0	. (	J	1	57	(	60	אן ו	60	59	56	58	54	4	1	1		1			1			404	1,464,571

		NO ERRORS/WARNINGS NG PERIOD 3 (2010-11) d Families Financial Data Collection										Do not delete this column				Do not delete this column			Do not delete this column
Year		2010-11	Local Authority Name									Do not this o				Do not this c			Do not this o
Contact	D Komolafe		Tel No																
				_															
		Table 3a		Additional Pu		0	1		1				LSC Fundin	ig	1	•	EAI	ig needs ass	
					KS1 Alterna Roi														
		Nursery / Primary / Secondary schools		Pre-School Place Led Funding (Nursery Classes 3 & 4 year olds)	Class -Based	Ghost- Funding (Roll Protection)	Personalised Learning	Practical Learning Options	Difference in Funding For Pupils educated additionally at FE colleges, WBLP or Providers of more practical learning options	Local Authority "Top up" for Sixth Form Pupils	Teachers Pay Grant 50% Allocated on pupil numbers	(4)	LSC Grant Allocation Funding Sixth Form Pupils	LSC Teachers Pay Grant 50% allocated on pupil numbers	LSC Teachers Pay Grant 50% allocated on Actuals				(6) Total AEN
		l Init va	alue Nursery (£)	2,076.60								Total							Learning
	Ortina		alue Primary (£)	2,070.00		3.415.67						Additional				(5)			needs
Place-Led or	Sorting column for		e Secondary (£)				251.88	135.90				Pupil Led Funding				Total LSC Funding			associated with EAL
Pupil-Led Funding	Authorities	(1) School name	(2) DCSF	£	£	£			£	£	£	£	£	£	£	£	£	£	£
·	own use	(T) Schoorname	number	L	L	L			L	L	L	L	L	L	L	L	L	L	L
	-	Nursery	1010	400.004		-		1			10,100	107.00							
Pupil-Led		Effra Nursery School and Early Years Centre	1043 1049	186,894 114,213							10,190 6,159	197,084	+ \						0
Pupil-Led		Ethelred Nursery School and Childrens' Centre Holmewood Nursery School	1049	114,213							10,022	120,372							0
Pupil-Led Pupil-Led		Maytree Nursery School	1055	124,596							6,775	130,310							0
Pupil-Led Pupil-Led		Triangle Nursery School	1033	124,596							6,719	131,315	5						0
T upit Ecu				,							-,								
		Nursery Total		737,193	0	0	0	0	0		39,865	777,058	3				0	0	0
		Primary		-		r		r	r										
		Allen Edwards Primary School	2808			0	26,485				25,461	51,947	7						0
		Archbishop Sumner Church of England Primary School	3307			0	14,394				13,813	28,207	-						0
	-	Ashmole Primary School	2022			0	14,147				13,590	27,737							0
		Bonneville Primary School	2897 3324			0	27,225				25,370 11,297	52,596 22,401							0
		Christ Church (Brixton) Church of England Primary School Christ Church (Streatham) Church of England Primary School	3324			0	14,641				12,500	22,40							0
		Clapham Manor Primary School	2115			0	29,200				26,859	56,059	1						0
		Corpus Christi Catholic Primary School	5202			0	23,200				20,039	45,302	, ,						0
		Crown Lane Primary School	2783			0	25,992				24,594	50,585							0
		Durand Primary School	5207			0	51,737				51,124	102,861							0
		Elm Wood School	2794			0	16,039				17,215	33,255	5						0
	<u> </u>	Fenstanton Primary School	2785			0	35,122				32,892	68,014	l						0
		Glenbrook Primary School	2836			23,910	25,663				23,318	72,890	)						0
		Granton Primary School	2265			0	28,624				26,204	54,828	8						0
		Heathbrook Primary School	2292			0	24,182				22,612	46,794	l .						0
		Henry Cavendish Primary School	2295			0	25,169				25,499	50,668	3						0
		Henry Fawcett Primary School	2901			0	21,961				21,403	43,364							0
		Herbert Morrison Primary School	2868			0	11,269				13,453	24,722	2						0
		Hill Mead Primary School	2898			0	26,650				29,787	56,437							0
		Hitherfield Primary School	2900			0	27,061				28,924	55,985							0
		Holy Trinity Church of England Primary School	3621			0	28,542				24,297	52,838	8						0

	a: FUNDI	NG PERIOD 3 (2010-11)															
Children,	Schools an	d Families Financial Data Collection						elete umn			elete umn			elete umn			elete umn
Year		2010-11	Local Authority Name					Do not delete this column			Do not delete this column			Do not delete this column			Do not delete this column
Contact	D Komolafe		Tel No														
				-					(0) T (   A E )		0				<b></b>		
		Table 3a		AEN - identi	fied Special e	ducational n	eeds (pupil le	ed)	(8) Total AEN educational r			AEN - Other	r learning nee	eds	AEN -Socia	al Need	_
					h or without s (pupil-led)	statements (pl	h or without lace-led treated upil-led)										
		Nursery / Primary / Secondary schools		Named pupil individually assigned resources	statemented SEN allocated on Proxy Indicators (Prior	Named pupil individually assigned resources	Special Units Planned Places	(7) Total AEN - Identified	Outreach	Other	(8) Total AEN identified				AEN based on EAL, Mobility & FSM (pupil Led)		
		Un	it value Nursery (£)	7,937.07	7			Special	5,146.13		Special						1
	Sorting	Uni	it value Primary (£)	7,937.07	7			Educational Needs (pupil-	5,146.13		educational needs (non-			<ul> <li>(9) Total AEN</li> <li>Other</li> </ul>			(10) Tota AEN -Soci
Place-Led or Pupil-Led	column for	Unit v	alue Secondary (£)					led)	5,146.13		pupil led)			learning needs			Need
Funding	Authorities own use	(1) School name	(2) DCSF number	£	£	£	£	£	£	£	£	£	£	£	£	£	£
Pupil-Led	1	Nursery Effra Nursery School and Early Years Centre	1043	7,937	12,907			20,844	30,877		30,877		1	0	13,146		13,1
Pupil-Led		Ethelred Nursery School and Childrens' Centre	1049	1,001	12,907			12,907	30,877		30,877			0	16,697	,	16,6
Pupil-Led		Holmewood Nursery School	1043	0	12,907			12,907	30,877		30,877			0	22,905		22,9
Pupil-Led		Maytree Nursery School	1055	31,748				44,656	30,877		30,877			0	18,015		18,0
Pupil-Led		Triangle Nursery School	1027	C	12,907			12,907	30,877		30,877			0	14,120		14,1
		Nursery Total		39,685	64,537	0	) (	104,222	154,384	(	154,384	(	) (	0 0	84,883		84,8
		Primary			-	-	-										
		Allen Edwards Primary School	2808	23,811	99,844			123,655			C			0	179,506	j	179,5
		Archbishop Sumner Church of England Primary School	3307	63,497				104,185			C			0	57,780		57,7
		Ashmole Primary School	2022	23,811										0	73,321		
					51,094			74,906			C						
		Bonneville Primary School	2897	79,371	75,939			155,309			0			0	109,815		109,8
		Christ Church (Brixton) Church of England Primary School	3324	79,371 23,811	75,939 47,316			155,309 71,127						0	76,737		109,8 76,7
		Christ Church (Brixton) Church of England Primary School Christ Church (Streatham) Church of England Primary School	3324 3329	79,371 23,811 15,874	75,939 47,316 19,796			155,309 71,127 35,671						000000000000000000000000000000000000000	76,737 41,427		109,8 76,7 41,4
		Christ Church (Brixton) Church of England Primary School Christ Church (Streatham) Church of England Primary School Clapham Manor Primary School	3324 3329 2115	79,371 23,811 15,874 55,559	75,939 47,316 19,796 69,489			155,309 71,127 35,671 125,048						0 0 0 0	76,737 41,427 104,242	· · ·	109,8 76,7 41,4 104,2
		Christ Church (Brixton) Church of England Primary School Christ Church (Streatham) Church of England Primary School Clapham Manor Primary School Corpus Christi Catholic Primary School	3324 3329 2115 5202	79,371 23,811 15,874 55,559 31,748	75,939 47,316 19,796 69,489 3 19,784			155,309 71,127 35,671 125,048 51,533						0 0 0 0 0 0	76,737 41,427 104,242 44,085		109,8 76,7 41,4 104,2 44,0
		Christ Church (Brixton) Church of England Primary School Christ Church (Streatham) Church of England Primary School Clapham Manor Primary School Corpus Christi Catholic Primary School Crown Lane Primary School	3324 3329 2115 5202 2783	79,371 23,811 15,874 55,559 31,748 95,245	75,939 47,316 19,796 9 69,489 3 19,784 5 109,541			155,309 71,127 35,671 125,048 51,533 204,786							76,737 41,427 104,242 44,085 158,880		109,8 76,7 41,4 104,2 44,0 158,8
		Christ Church (Brixton) Church of England Primary School Christ Church (Streatham) Church of England Primary School Clapham Manor Primary School Corpus Christi Catholic Primary School Crown Lane Primary School Durand Primary School	3324 3329 2115 5202 2783 5207	79,371 23,811 15,874 55,559 31,748 95,245 23,811	75,939 47,316 19,796 69,489 3 19,784 5 109,541 134,248			155,309 71,127 35,671 125,048 51,533 204,786 158,059							76,737 41,427 104,242 44,085 158,880 166,431	· · · · ·	109,8 76,7 41,4 104,2 44,0 158,8 166,4
		Christ Church (Brixton) Church of England Primary School Christ Church (Streatham) Church of England Primary School Clapham Manor Primary School Corpus Christi Catholic Primary School Crown Lane Primary School Durand Primary School Elm Wood School	3324 3329 2115 5202 2783 5207 2794	79,371 23,811 15,874 55,559 31,748 95,245 23,811 63,497	75,939 47,316 9 69,489 9 19,784 5 109,541 134,248 7 50,011			155,309 71,127 35,671 125,048 51,533 204,786 158,059 113,507			0 0 0 0 0 0 0 0 0 0 0 0 0 0 0 0 0 0 0				76,737 41,427 104,242 44,085 158,880 166,431 77,031		109,8 76,7 41,4 104,2 44,0 158,8 166,4 77,0
		Christ Church (Brixton) Church of England Primary School Christ Church (Streatham) Church of England Primary School Clapham Manor Primary School Corpus Christi Catholic Primary School Crown Lane Primary School Durand Primary School Elm Wood School Fenstanton Primary School	3324 3329 2115 5202 2783 5207 2794 2785	79,371 23,811 15,874 55,555 31,748 95,245 23,811 63,497 126,993	75,939 47,316 19,796 69,489 19,784 109,541 134,248 50,011 156,421			155,309 71,127 35,671 125,048 51,533 204,786 158,059 113,507 283,414			0 0 0 0 0 0 0 0 0 0 0 0 0 0 0 0 0 0 0				76,737 41,427 104,242 44,085 158,880 166,431 77,031 270,431		109,8 76,7 41,4 104,2 44,0 158,8 166,4 77,0 270,4
		Christ Church (Brixton) Church of England Primary School Christ Church (Streatham) Church of England Primary School Clapham Manor Primary School Corpus Christi Catholic Primary School Crown Lane Primary School Durand Primary School Elm Wood School Fenstanton Primary School Glenbrook Primary School	3324 3329 2115 5202 2783 5207 2794 2785 2836	79,371 23,811 15,874 55,555 31,748 95,245 23,811 63,497 126,993 87,308	75,939 47,316 9 69,489 9 19,784 109,541 134,248 7 50,011 3 156,421 9 85,216			155,309 71,127 35,671 125,048 51,533 204,786 158,059 113,507 283,414 172,524			0 0 0 0 0 0 0 0 0 0 0 0 0 0 0 0 0 0 0				76,737 41,427 104,242 44,085 158,880 166,431 77,031 270,431 141,342		109,8 76,7 41,4 104,2 44,0 158,8 166,4 77,0 270,4 141,3
		Christ Church (Brixton) Church of England Primary School Christ Church (Streatham) Church of England Primary School Clapham Manor Primary School Corpus Christi Catholic Primary School Crown Lane Primary School Durand Primary School Elm Wood School Fenstanton Primary School Glenbrook Primary School Granton Primary School	3324 3329 2115 5202 2783 5207 2794 2785	79,371 23,811 15,874 55,555 31,748 95,245 23,811 63,497 126,993	75,939 47,316 9 69,489 9 19,784 109,541 134,248 7 50,011 3 156,421 9 85,216			155,309 71,127 35,671 125,048 51,533 204,786 158,059 113,507 283,414			0 0 0 0 0 0 0 0 0 0 0 0 0 0 0 0 0 0 0				76,737 41,427 104,242 44,085 158,880 166,431 77,031 270,431		109,8 76,7 41,4 104,2 44,0 158,8 166,4 77,0 270,4 141,3 128,3
		Christ Church (Brixton) Church of England Primary School Christ Church (Streatham) Church of England Primary School Clapham Manor Primary School Corpus Christi Catholic Primary School Crown Lane Primary School Durand Primary School Elm Wood School Fenstanton Primary School Glenbrook Primary School Granton Primary School Heathbrook Primary School	3324 3329 2115 5202 2783 5207 2794 2794 2785 2836 2265	79,371 23,811 15,874 55,555 31,74£ 95,245 23,811 63,497 126,993 87,306 31,74£ 55,555	75,939 47,316 19,796 9 69,489 3 19,784 109,541 134,248 7 50,011 3 156,421 3 85,216 3 76,966 3 76,966			155,309 71,127 35,671 125,048 51,533 204,786 158,059 113,507 283,414 172,524 108,714			0 0 0 0 0 0 0 0 0 0 0 0 0 0 0 0 0 0 0				76,737 41,427 104,242 44,085 158,880 166,431 77,031 270,431 141,342 128,314		109,8 76,7 41,4 104,2 158,8 166,4 77,0 270,4 141,3 128,3 97,1
		Christ Church (Brixton) Church of England Primary School Christ Church (Streatham) Church of England Primary School Clapham Manor Primary School Corpus Christi Catholic Primary School Crown Lane Primary School Durand Primary School Elm Wood School Fenstanton Primary School Glenbrook Primary School Granton Primary School	3324 3329 2115 5202 2783 5207 2794 2785 2836 2285 2285 2292	79,371 23,811 15,874 55,559 31,748 95,245 23,811 63,497 126,993 87,308 31,748	75,939 47,316 9 69,489 3 19,786 5 109,541 134,248 7 50,011 9 156,421 8 85,216 8 76,966 9 53,415 2 38,525			155,309 71,127 35,671 125,048 51,533 204,786 158,059 113,507 283,414 172,524 108,714 108,974			0 0 0 0 0 0 0 0 0 0 0 0 0 0 0 0 0 0 0				76,737 41,427 104,242 44,085 158,880 166,431 77,031 270,431 141,342 128,314 97,196		109,8 76,7 41,4 104,2 44,0 158,8 166,4 77,0 270,4 141,3 128,3 97,1 57,8
		Christ Church (Brixton) Church of England Primary School Christ Church (Streatham) Church of England Primary School Clapham Manor Primary School Corpus Christi Catholic Primary School Durand Primary School Elm Wood School Fenstanton Primary School Glenbrook Primary School Glenbrook Primary School Heathbrook Primary School Heathbrook Primary School Henry Cavendish Primary School	3324 3329 2115 5202 2783 5207 2794 2795 2836 2836 2265 2292 2292	79,371 23,811 15,874 55,555 31,748 95,244 23,811 63,497 126,993 87,306 87,306 31,748 55,555 47,622 47,622	75,939 47,316 9,69,489 19,784 5,109,541 134,248 7,50,011 156,421 85,216 3,76,966 5,3,415 2,38,525 89,462			155,309 71,127 35,671 125,048 51,533 204,786 158,059 113,507 283,414 172,524 108,714 108,714 86,148			0 0 0 0 0 0 0 0 0 0 0 0 0 0 0 0 0 0 0				76,737 41,427 104,242 44,085 158,880 166,431 77,031 270,431 141,342 128,314 97,196 57,848		73,3; 109,8; 76,7; 41,4; 104,2; 44,0; 158,8; 166,4; 77,0; 44,0; 158,8; 166,4; 77,0; 270,4; 1158,8; 128,3; 97,1; 97,1; 128,3; 97,1; 138,4;138,4; 138,4; 138,4; 138,4;138,4; 138,4; 138,4; 138,4;138,4; 138,4; 138,4;138,4; 138,4; 138,4;138,4; 138,4; 138,4;138,4; 138,4; 138,4;138,4; 138,4; 138,4;138,4; 138,4; 138,4;138,4; 138,4; 138,4;138,4; 138,4;138,4; 138,4; 138,4;138,4; 138,4;138,4; 138,4;138,4; 138,4;138,
		Christ Church (Brixton) Church of England Primary School Christ Church (Streatham) Church of England Primary School Clapham Manor Primary School Corpus Christi Catholic Primary School Crown Lane Primary School Durand Primary School Elm Wood School Ferstanton Primary School Glenbrook Primary School Granton Primary School Heathbrook Primary School Heathbrook Primary School	3324 3329 2115 5202 2783 5207 2794 2785 2836 2285 2295 2295 2295 2295 2295	79,371 23,811 15,874 55,555 31,748 95,245 23,811 63,497 126,993 87,306 87,306 87,305 87,555 47,622	75,939 47,316 9,69,489 9,19,784 109,541 134,248 75,001 1,134,248 76,966 9,53,415 2,38,525 2,38,525 2,89,452 30,392			155,309 71,127 35,671 125,048 51,533 204,786 158,059 113,507 283,414 172,524 108,714 108,974 86,148 137,085			0 0 0 0 0 0 0 0 0 0 0 0 0 0 0 0 0 0 0				76,737 41,427 104,242 44,085 158,880 166,431 77,031 270,431 141,342 128,314 97,196 57,848 138,446		109,8 76,7 41,4 104,2 44,0 158,8 166,4 77,0 270,4 141,3 128,3 97,1 57,8 138,4
		Christ Church (Brixton) Church of England Primary School Christ Church (Streatham) Church of England Primary School Clapham Manor Primary School Corpus Christi Catholic Primary School Crown Lane Primary School Durand Primary School Elm Wood School Fenstanton Primary School Glanbrook Primary School Granton Primary School Heattbrook Primary School Henry Cavendish Primary School Herny Cavendish Primary School Herbert Morrison Primary School	3324 3329 2115 5202 2783 5207 2794 2785 2836 2265 2282 2292 2295 2292 2295 2901 2901	79,371 23,811 15,874 55,555 31,744 95,245 23,811 63,497 126,993 87,306 87,306 31,748 55,555 47,622 47,622 47,622 7,937	75,939 47,316 9,69,489 9,19,784 109,541 134,248 75,001 1,134,248 76,966 9,53,415 2,38,525 2,38,525 2,89,452 30,392			155,309 71,127 35,671 125,048 51,533 204,786 158,059 113,507 283,414 172,524 108,714 108,974 86,148 137,085 38,329			2 0 2 0 2 0 2 0 2 0 2 0 2 0 2 0				76,737 41,427 104,242 44,085 158,880 166,431 77,031 270,431 141,342 128,314 97,196 57,848 138,446 56,533		109,1 76,7 104,2 104,2 158,4 166,7 77,0 270,2 270,2 141,1 128,5 97,1 271,1 28,5 97,1 138,4 56,5 56,5

		NO ERRORS/WARNINGS NG PERIOD 3 (2010-11) d Families Financial Data Collection						de le te viu m n							de le te olu m n			delete vlumn	de le te olu m n	de le te ilu mn
Year		2010-11	Local Authority Name					Do not de lete this column							Do not delete this column			Do not delete this column	Do not delete this column	Do not delete this column
Contact	D Komolafe		Tel No																	
		Table 3a	5	Site-specific	factors(inclu	ding pupil led	)	1	School-spec	cific factors(in	cluding pupil	led)		-	1	Budget adju	stments	1		
		Nursery / Primary / Secondary schools		Premises Floor Area	NNDR	Federation Manageme nt Support	Capital Manageme nt Support	(11) Total Site-	Lumpsum	Small School Protection & Curriculum Protection	Split Site	Free School Meals Taken	Delegation fo Paid Meals Subsidy	Teachers Pay Grant 50% allocated on Actuals	(12) Total School-	Transitional provision	Abatement of Secondary Funding		(14)	(15)
			alue Nursery (£)	8.69		20,000.00	30,000.00	specific factors	43,779.81	1,688.98	0.00	2.12	0.57		specific factors			(13)	(14) Minimum	TOTAL
Place-Led or	Sorting		alue Primary (£)	8.69		20,000.00	30,000.00	(including pupil	10,676.44		20,905.13	2.12	0.57		(including pupil			Total budget	Funding	BUDGET
Pupil-Led	column for Authorities		e Secondary (£)	10.61		20,000.00	30,000.00	led)	10,676.44	1,757.49	20,905.13	2.24	0.00		led)			adjustments	Guarantee	SHARE
Funding	own use	(1) School name	(2) DCSF number	£			£	£	£					£	£	£	£	£	£	£
		Nursery																		II
Pupil-Led		Effra Nursery School and Early Years Centre	1043	7,530	6,013	0	0	13,542	43,780		0	2,014	0	6,987	52,781			0	0	788,895
Pupil-Led		Ethelred Nursery School and Childrens' Centre	1049	8,547	2,886	0	0	11,433	43,780	8,445	0	4,834	0	4,079				0	0	531,819
Pupil-Led		Holmewood Nursery School	1058	7,017	6,133	0	0	13,149	43,780	0	0	5,236	0	11,399	60,415			0	0	790,197
Pupil-Led		Maytree Nursery School	1055	4,017	4,642	0	0	8,659	43,780	0	0	2,417	0	6,237	52,433			0	0	592,247
Pupil-Led		Triangle Nursery School	1027	3,087	5,051	0	0	8,137	43,780	0	0	4,431	0	1,952	50,163			0	0	551,225
		Nursery Total	[	30,197	24,723	0	0	54,920	218,899	8,445	0	18,932	0	30,654	276,930	0	0	0	0	3,254,383
		Primary																		
		Allen Edwards Primary School	2808	24,180	24,250	0	0	48,430	10,676	0	0	74,518	0	17,815	103,009			0	0	2,041,310
		Archbishop Sumner Church of England Primary School	3307	10,373	0	0	0	10,373	21,353	0	0	28,599	0	772	50,723			0	11,621	1,095,492
		Ashmole Primary School	2022	13,755	12,368	0	0	26,122	21,353	0	0	34,641	0	9,683	65,676			0	0	1,086,943
		Bonneville Primary School	2897	27,988	23,886	0	0	51,874	10,676	0	0	56,795	0	18,664	86,135			0	0	1,984,993
		Christ Church (Brixton) Church of England Primary School	3324	8,477	0	0	0	8,477	21,353	41,000	20,905	26,988	0	3,460	113,706			0	26,902	1,000,297
		Christ Church (Streatham) Church of England Primary School	3329	9,242	0	0	0	9,242	21,353	0	0	25,779	0	13,030	60,162			0	0	927,140
		Clapham Manor Primary School	2115	34,431	30,011	0	0	64,442	10,676	0	20,905	48,739	28,808	46,038	155,166			0	0	2,123,984
		Corpus Christi Catholic Primary School	5202	18,102	0	0	0	18,102	21,353	0	20,905	18,529	30,866	24,483	116,135			0	0	1,607,747
		Crown Lane Primary School	2783	22,606	10,670	0	0	33,276	10,676	0	0	65,254	0	29,843	105,773			0	0	2,035,769
		Durand Primary School	5207	46,464	0	0	0	46,464	10,676	0	62,715	113,992	48,302	0	235,686			0	0	3,791,187
		Elm Wood School	2794	14,111	13,580	0	0	27,691	21,353	0	20,905	33,835	0	5,351	81,444			0	0	1,370,644
		Fenstanton Primary School	2785 2836	35,500 38,213	14,065 19,885	0	0	49,565 58,098	10,676 10,676	0	0	85,796 66,059	0	20,878 25,859	117,351 102,595			0	0	2,771,469
	<u> </u>	Glenbrook Primary School Granton Primary School	2836	38,213	19,885	0	0	34,277	10,676	0	0	66,059	0	25,859	102,595 86,231			0	0	1,952,997
		Heathbrook Primary School	2203	28,858	23,038	0	0	51,895	10,676	0	0	42,031	0	45,767	98,738			0	0	1,766,620
		Henry Cavendish Primary School	2292	25,832	24,735	0	0	50,567	10,676	0	0	25,376	0	34,284	70,337			0	0	1,852,585
		Henry Fawcett Primary School	2901	28,710	22,916	0	0	51,626	10,676	0	0	52,364	0	23,425	86,465			0	0	1,747,119
		Herbert Morrison Primary School	2868	10,712	12,610	0	0	23.322	21.353	0	0	30,210	0	18,465	70,028			0	23,700	1,047,581
		Hill Mead Primary School	2898	28,310	27,766	0	0	56,076	10,676	0	0	74,115	16,678	6,567	108,036			0	13,039	2,300,583
		Hitherfield Primary School	2900	24,006	22,068	0	0	46,074	10,676	0	0	54,781	0	26,049	91,507			0	0	2,248,130
		Holy Trinity Church of England Primary School	3621	26,345	0	0	0	26,345	10,676	0	0	39,877	0	13,604	64,158			0	0	1,797,988

1		nd Families Financial Data Collection													Tab	ole 3a - Scl	hool Level In	formation									le le te um n	le le te u m n
Year		2010-11	Local Authority Name	Lambeth					Local Autho	ority Number	208	Email Addres	<b>SS</b>		dkomolafe@	@lambeth.g	qov.uk										Do not delete this column	Do not delete this colum n
Contact	D Komolafe		Tel No	020 7926 97	732				Version No		1	Completion I	Date		17/04/2009													
				1																								
		Table 3a		Pupils fund	ed by year/a	ge groups - a	ige-weighted	d funding (PL	EASE NOTE	THAT ADDI	IONAL BLA	1	S HAVE BEE	N PROVIDE	d in this se	CTION TO /	ASSIST YOU SI	HOULD YO	U REQUIRE	TO INCLUDE		L UNIT VAL	JES AND PU		RS]	,		т
										Year 1	Year 2	KS1 in Sp Unit	Year 3	Year 4	Year 5	Year 6	KS2 in Sp Unit	Year 7	Year 8	Year 9	KS3 in Sp Unit	Year 10	Year 11	KS4 in Sp Unit				
		Nursery / Primary / Secondary schools		nursery 2-3 yr olds	nursery 4 yr olds	3 & 4 year olds on Special Unit		Reception		Key S	1000 1	Unix		Kous	tage 2		Onk		Key Stage 3		Unit		Key Stage 4	Unit	Retakes (Year 12+)	(28) LSC Pupils (Jan 2010)	(16)	
										Neya	ilaye i			itey c	laye z				Ney Stage S				Ney Staye 4				(16) Total January	(
		Unit va	alue Nursery (£)	5,061.76	5,061.76																						2010 Pupil	(3)
	Sorting		alue Primary (£)	4,440.37		1,520.66		3,893.86		3,893.86	3,893.86	6 1,333.50	3,415.67	3,415.67	3,415.67	3,415.67	7 1,169.74										Count (FTE	Total age- weighted
Place-Led or	column for	Unit value	Secondary (£)															4,406.21	4,406.21	4,406.21	1,508.96	4,952.72	4,952.72	1,696.12			registered pupils)	funding
Pupil-Led Funding	Authorities	(4) Orbertanne	(2) DCSF	Durite	Duaila	Durih	Dunite	Pupils	Dunite	Durile	Pupils	Durit	Dunile	Dunih	Durile	Dunik	Dunile	Durih	Dealls	Dunila	Durit	Durile	Durih	Durit	Durit	Duraite	,	
runung	own use	(1) School name	number	Pupils	Pupils	Pupils	Pupils	Pupils	Pupils	Pupils	Pupils	Pupils	Pupils	Pupils	Pupils	Pupils	Pupils	Pupils	Pupils	Pupils	Pupils	Pupils	Pupils	Pupils	Pupils	Pupils		£
		Immanuel and St Andrew Church of England Primary School	5205	32	0			31		29	30	j	30	29	30	3(	0										241	
		Iqra Primary School	3643	0	0 0			32		25	20	j	16	16	11		7										127	
		Jessop Primary School	2331	46				40		52	27	1	25			2	3										252	
		Johanna Primary School	2332	25				30		31		-	25	22		18	8										192	
		Jubilee Primary School	3000	28	8 0	4		90		59	51		51	60		49	9 13										459	
		Julian's School	5209	0				30		60	30	J	30	30		2	9										238	
		Kings Avenue School	2903	36				85		82	76	j	60	70		72	2										542	
		Kingswood Primary School	2359	60	0 0			90		90	60	J	60	59	50	31	6										505	5 1,901,16
		Lark Hall Primary School (Including Lark Hall Centre for Pupils With Autism)	2371	24	-			55		61	54	ı	39	55	53	49	9 12										402	
		Loughborough Primary School	2905	60				58		60	59	1	59	57	51	55	5							-			459	
		Macaulay Church of England Primary School	3375	19	0 0			30		30		-	26	28		27	7							-			217	
		Orchard School	3642	0	0 0			28		22	27	1	25			1	5							-			164	
		Paxton Primary School	2459	24				29		30	27		26	28	24	20	8										216	
		Richard Atkins Primary School	2504	18				57		54	45	5	44	~	40	5	2										348	
		Rosendale Primary School	2899	23				90		90		°	90	90		8	9										650	
		St Andrew's Catholic Primary School	5204	26	0			60		60	60	4	60	57		61	0										443	
		St Andrew's Church of England Primary School	3403	0	0 0			30		30	30	1	30	29	30	24	4										203	
		St Anne's Catholic Primary School	5201	19				54		53	54		55	54	55	5	5										399	
		St Bede's Catholic Infant School	5203	25	13			46		60	55	1	0	0	0	-	U										199	
		St Bernadette Catholic Junior School	5200	0	0			0		0	0	1	61	60	60	5'	1										232	
		St Helen's Catholic School	3641	25				36		40	38	1	39 30	38	40	31	0									<u> </u>	294 234	
		St John the Divine Church of England Primary School	3457 3466	26 23				29		29	31	+	30 26	31		30	0									-		
		St John's Angell Town Church of England Primary School		23							26	1			28	20	0										218	-
		St Jude's Church of England Primary School St Leonard's Church of England Primary School	3491 3493	0				30		26	25	; →	31 26	30	30	2	9		<u> </u>								205	
		St Leonard's Church of England Primary School St Luke's Church of England Primary School	3493 3499	0	, U			30		30	30	;────	26	28		20	7										200	
		St Luke's Church of England Primary School St Mark's Church of England Primary School	3499 3502	0				29		30		-	30	30		2	3										200	
		St Mary's Roman Catholic Primary School	5208	30	-			46		32		<del>,</del> –	45	45		2.	1										342	
		St Mary's Roman Catholic Primary School St Saviour's Church of England Primary School	3589	30				40		44	4/	<del>     </del>	40	43		4	8							-			342	
		St Stephens Church of England Primary School	3596	24	. 0			29		29	25		25	28		20	1										200	-
		Stockwell Primary School	2902	50				61		60			57	56		2 61	0									-	460	
		Streatham Wells Primary School	2902	25				30		30	20	+	30	30	00	21	0										235	
		Subourne Primary School	2093	25				44		45			44	44	44	л. Л.	1		<u> </u>								334	
		Subbulle Filmary School Sunnyhill Primary School	2573	44				56		43	40		44	44		4	8		<u> </u>								405	
	L	ownymer minary output	2010	44		1	1	1 30	1	J 3/		L	43	44	55		<u>ч</u>				l	I	l				400	1,007,02

NO ERRORS/WARNINGS

#### TABLE 3a: FUNDING PERIOD 3 (2010-11)

		NO ERRORS/WARNINGS																	
TABLE 3	a: FUNDI	NG PERIOD 3 (2010-11)		•															
		d Families Financial Data Collection		-								a c				a c			a c
ciliuren, s		d Faimles Financial Data Conection		-								Do not delete this column				Do not delete this column			Do not delete this column
-			Local	1								Sol t				of the			of the
Year		2010-11	Authority									is o				is o			or si
real			Name									s t				S €			S ÷
Contact	D Komolafe		Tel No																
oomaat	Dittoiniolaic		Territo	1															
		Table 3a		Additional P	upil Led Fund	lina							LSC Fundin	a			Аси-сеанніц	<del>g neeus assc</del>	ciated with
				/ laanional /	KS1 Alterna	0	1			1			2001 411411	9					
					Roi				Difference in										
				Pre-School					Funding For										
				Place Led				Practical	Pupils educated additionally at	Local	Teachers Pay		LSC Grant	LSC Teachers Pay Grant	LSC Teachers				
		Nursery / Primary / Secondary schools		Funding		Ghost-	Personalised	Learning	FE colleges,	Authority "Top			Allocation	E00/ allo asted	Pay Grant				
				(Nursery Classes 3 & 4	Class -Based	Funding	Learning	Options	WBLP or	up" for Sixth Form Pupils	Allocated on pupil numbers		Funding Sixth Form Pupils	on pupi	50% allocated on Actuals				
				year olds)		(Roll Protection)			Providers of more practical	r onnr apilo	popir numbere		r onnr apilo	numbers	onvioladio				
									learning options										(6)
												(4)						ļ	Total AEN
		Unit va	lue Nursery (£)	2,076.60								Total Additional				(5)			Learning needs
	Sorting		lue Primary (£)			3,415.67	,					Pupil Led				(5) Total LSC			associated
Place-Led or Pupil-Led	column for	Unit value	Secondary (£)				251.88	135.90				Funding				Funding			with EAL
Funding	Authorities	(1) School name	(2) DCSF	£	£	£			£	£	£	£	£	£	£	£	£	£	£
	own use		number	~	~	~			2	2			~	2	2	2	2	£	L
		Immanuel and St Andrew Church of England Primary School	5205			0	14,641				14,914	29,555					1		0
		Iqra Primary School	3643			0	7,814				7,807	15,621							0
		Jessop Primary School	2331			0	13,654				16,006	29,659							0
		Johanna Primary School	2332			0	11,269				11,963	23,232							0
		Jubilee Primary School	3000			0	27,472				28,187	55,660							0
		Julian's School	5209			0	17,108				14,438	31,547							0
		Kings Avenue School	2903			51,235	34,628				33,252	119,115							0
		Kingswood Primary School	2359			0	29,200				31,540	60,739					,l		0
		Lark Hall Primary School (Including Lark Hall Centre for Pupils With Autism)	2371			0	26567.46899				24535.96306	51103.43205							0
		Loughborough Primary School	2905			0	28,048				28,433	56,481							0
		Macaulay Church of England Primary School	3375			0	13,818				13,333	27,152							0
		Orchard School	3642			0	11,186				9,904	21,090							0
		Paxton Primary School	2459			0	13,407				13,330	26,737							0
		Richard Atkins Primary School	2504			51,235					21,263	94,953							0
		Rosendale Primary School	2899			0	44,169				39,365	83,535							0
		St Andrew's Catholic Primary School	5204			0	29,364				26,936	56,300							0
		St Andrew's Church of England Primary School	3403			0	14,230				12,217	26,447							0
		St Anne's Catholic Primary School	5201	1		0	26,814				24,173	50,987							0
		St Bede's Catholic Infant School	5203			0	9,459				13,163	22,622							0
		St Bernadette Catholic Junior School	5200			0	19,083				13,146	32,229							0
		St Helen's Catholic School	3641			0	19,165				17,989	37,154							0
		St John the Divine Church of England Primary School	3457			0	14,723				14,408	29,131							0
		St John's Angell Town Church of England Primary School	3466			0	13,572				13,426	26,998							0
		St Jude's Church of England Primary School	3491			0	14,394				12,291	26,685							0
		St Leonard's Church of England Primary School	3493			0	13,983				12,047	26,030							0
		St Luke's Church of England Primary School	3499			0	14,065				11,999	26,065							0
		St Mark's Church of England Primary School	3502			0	13,325				11,513	24,838							0
		St Mary's Roman Catholic Primary School	5208			0	21,879				20,976	42,855					I		0
		St Saviour's Church of England Primary School	3589			0	14,476				12,307	26,783					I		0
		St Stephens Church of England Primary School	3596			0	12,420				12,626	25,046					<b> </b>		0
		Stockwell Primary School	2902			0	28,706				28,320	57,026					<b> </b>		0
		Streatham Wells Primary School	2895			0	14,805				14,455	29,261							0
		Sudbourne Primary School	2575			0	21,715				20,402	42,117							0
		Sunnyhill Primary School	2578			0	25,087				25,001	50,088							0

### 68

NO ERRORS/WARNINGS TABLE 3a: FUNDING PERIOD 3 (2010-11) Children, Schools and Families Financial Data Collection

		Local
Year	2010-11	Authority
		Name
Contact	D Komolafe	Tel No

		Table 3a	AEN - identi	fied Special e	ducational ne	eeds (pupil le	:d)	(8) Total AEI educational			AEN - Othe	r learning nee	eds	AEN -Socia	_		
				Pupils with or without statements (pupil-led) Pupils with or without statements (place-led tre as pupil-led)			ace-led treated										
		Nursery / Primary / Secondary schools		Named pupil individually assigned resources	statemented SEN allocated on Proxy Indicators (Prior	Named pupil individually assigned resources	Special Units Planned Places	(7) Total AEN - Identified	N Outreach	Other	(8) Total AEN identified				AEN based on EAL, Mobility & FSM (pupil Led)		
		Unit va	lue Nursery (£)	7.937.07			1	Special	5,146,1		Special						
			lue Primary (£)	7,937.07				Educational	5,146.13		educational		-	(9) Total AEN			(10) Tota
Place-Led or	Sorting column for		Secondary (£)	7,557.07				Needs (pupil- led)	5,146.13	2	needs (non- pupil led)			- Other learning needs			AEN -Soci Need
Pupil-Led	Authorities		(2) DCSF				£		£					learning needs			
Funding	own use	(1) School name	number	£	£	£		£		£	£	£	£	£	£	£	£
		Immanuel and St Andrew Church of England Primary School	5205	63,497	34,194			97,691			C			0	53,135		53,1
		Iqra Primary School	3643	0	29,058			29,058			C			0	58,008		58,0
		Jessop Primary School	2331	0	52,331			52,331			C			0	87,409		87,4
		Johanna Primary School	2332	15,874	35,294			51,168			C			0	71,041		71,0
		Jubilee Primary School	3000	71,434	92,959		373,609	538,002	185,261		185,261			0	157,173		157,1
		Julian's School	5209	23,811	16,638			40,449			C			0	57,653		57,6
		Kings Avenue School	2903	103,182	144,275		112,186	359,643	185,261		185,261			0	212,399		212,3
		Kingswood Primary School	2359	71,434	87,480			158,914			C			0	138,034		138,0
		Lark Hall Primary School (Including Lark Hall Centre for Pupils With Autism)	2371	174615.5136	102446.4579		543431.6574	820493.629	313914.1203		313914.1203			0	152033.9986		152033.99
		Loughborough Primary School	2905	47,622	89,185			136,807			C			0	152,715		152,7
		Macaulay Church of England Primary School	3375	63,497	18,314			81,810			C			0	29,593		29,5
		Orchard School	3642	15,874	40,741			56,615			C			0	88,930		88,9
		Paxton Primary School	2459	39,685	23,164			62,850			C			0	45,975		45,9
		Richard Atkins Primary School	2504	31,748	86,489			118,238			C			0	141,098		141,0
		Rosendale Primary School	2899	47,622	67,422			115,045			C			0	68,027		68,0
		St Andrew's Catholic Primary School	5204	39,685	37,381			77,066			C			0	49,964		49,
		St Andrew's Church of England Primary School	3403	15,874	29,844			45,718			C			0	83,221		83,
		St Anne's Catholic Primary School	5201	47,622	61,689			109,312			C			0	129,789		129,
		St Bede's Catholic Infant School	5203	15,874	25,275			41,149			C			0	57,186		57,
		St Bernadette Catholic Junior School	5200	31,748	38,710			70,459			C			0	46,942		46,9
		St Helen's Catholic School	3641	7,937	45,837			53,774			C			0	111,918		111,9
		St John the Divine Church of England Primary School	3457	23,811	23,974			47,785			C			0	79,999		79,
		St John's Angell Town Church of England Primary School	3466	23,811	39,798			63,609			C			0	76,706		76,
		St Jude's Church of England Primary School	3491	23,811	21,807			45,618			C			0	47,257		47,
		St Leonard's Church of England Primary School	3493	55,559	23,644			79,203			C		L	0	32,941		32,
		St Luke's Church of England Primary School	3499	47,622	31,995			79,617			C			0	33,547		33,
		St Mark's Church of England Primary School	3502	31,748				57,414			C			0	52,584		52,
		St Mary's Roman Catholic Primary School	5208	15,874	29,940			45,814			C			0	84,691		84,
		St Saviour's Church of England Primary School	3589	7,937	28,357			36,294			C			0	33,542		33,
		St Stephens Church of England Primary School	3596	39,685	45,293			84,979			C			0	76,831		76,
		Stockwell Primary School	2902	63,497	72,168			135,664			C			0	136,603		136
		Streatham Wells Primary School	2895	39,685	29,449			69,134			C			0	47,323		47
		Sudbourne Primary School	2575	95,245	35,049			130,293			C			0	82,279		82,
		Sunnyhill Primary School	2578	55,559	75,141			130,700			C			0	126,285		126

Do not delete this column

		NO ERRORS/WARNINGS																		
TABLE 3	a: FUNDI	NG PERIOD 3 (2010-11)	-																	
		d Families Financial Data Collection	-				₽ c							₽ c			a c	a c	ê c	
				-				lum de le							lum Ium			lum dele	lum de le	lum de le
Year		2010-11	Local Authority Name					Do not delete this column							Do not delete this column			Do not delete this column	Do not delete this column	Do not delete this column
Contact	D Komolafe		Tel No																	
				1																
		Table 3a		Site-specific	factors(inclu	iding pupil led	)		School-spe	cific factors(in	cluding pupil	led)				Budget adju	stments			
		Nursery / Primary / Secondary schools		Premises Floor Area	NNDR	Federation Manageme nt Support	Capital Manageme nt Support	(11) Total Site-	Lumpsum	Small School Protection & Curriculum Protection	Split Site	Free School Meals Taken	Delegation fo Paid Meals Subsidy	Teachers Pay Grant 50% allocated on Actuals	(12) Total School- specific	Transitional provision	Abatement of Secondary Funding		(14)	(15)
			alue Nursery (£)	8.69		20,000.00	30,000.00	specific factors	43,779.81	1 1,688.98	0.00	2.12	0.57		factors			(13)	(14) Minimum	TOTAL
Place-Led or	Sorting		alue Primary (£)	8.69		20,000.00	30,000.00	(including pupi	10,676.44	1,688.98	20,905.13	2.12	0.57		(including pupil			Total budget	Funding	BUDGET
Pupil-Led	column for	Unit value	e Secondary (£)	10.61		20,000.00	30,000.00	led)	10,676.44	1,757.49	20,905.13	2.24	0.00		led)			adjustments	Guarantee	SHARE
Funding	Authorities own use	(1) School name	(2) DCSF number	£			£	£	£					£	£	£	£	£	£	£
		Immanuel and St Andrew Church of England Primary School	5205	10,781	0	0 0	0	10,781			0 0	16,515	11,263	14,282	63,413			(	0 0	1,153,5
		Iqra Primary School	3643	3,182	1,213	20,000	0	24,395	5 21,353			22,154	0	0	105,412			(	10,367	713,4
		Jessop Primary School	2331	25,119	16,490	0 0	0	41,609	10,676		20,905	41,086	0	9,305	81,972			(	0 0	1,257,7
		Johanna Primary School	2332	16,546	12,125	i 0	0	28,671	21,353		0	28,196	0	9,997	98,393			(	0 0	993,6
		Jubilee Primary School	3000	23,806	55,775	i 0	0	79,581	21,353		0	71,698	0	46,389	139,441			(	2,452	2,800,4
		Julian's School	5209	13,190	2,934	0	0	16,124			0	10,070	0	13,210	44,633			(	0 0	1,060,7
		Kings Avenue School	2903	37,518	27,888	20,000	0	85,405			41,810	90,630	0	15,228	169,022			(	0 0	3,135,2
		Kingswood Primary School	2359	26,145	22,068	0	0	48,212	2 10,676	6 0	0	68,073	0	13,696	92,446			(	34,506	2,434,0
		Lark Hall Primary School (Including Lark Hall Centre for Pupils With Autism)	2371	29735.83063	29463.75	20000	0	79199.58063			20905.1251	61628.4	0	41213.48887	145099.896			(	0 0	3013878.2
		Loughborough Primary School	2905	31,988	25,463	0	0	57,450			0 0	69,684	0	24,698	105,059			(	0	2,222,4
		Macaulay Church of England Primary School	3375	11,920	0	0 0	0	11,920			0 0	14,904	0	10,873	47,130			(	0	1,001,3
		Orchard School	3642	25,354	0	0 0	0	25,354			0	34,641	0	0	96,994			(	0 0	885,9
		Paxton Primary School	2459	11,616	13,823	0	0	25,439			0 0	17,723	0	7,708	46,784			(	2,069	1,013,3
		Richard Atkins Primary School	2504		23,280	0 0	0	51,668			0 0	67,670	18,194	15,707	112,248			(	0 0	1,799,9
		Rosendale Primary School	2899	41,552	38,800	0 0	0	80,352			0 0	35,849	0	16,387	62,913			(	0 0	2,782,7
		St Andrew's Catholic Primary School	5204	9,521	0	0 0	0	9,521			0 0	18,529	27,508	44,954				(	0 0	1,918,1
	-	St Andrew's Church of England Primary School	3403	20,824	0	0	0	20,824			0	22,960	0	5,118	49,431			(	0 0	962,0
		St Anne's Catholic Primary School	5201	17,337	0	0	0	17,337			0	40,683	20,577	6,091	78,028			(	7,989	1,850,5
		St Bede's Catholic Infant School	5203	9,912	0	0	0	9,912			0	18,126	15,812	8,240	104,531		ļ	(	0	1,028,8
		St Bernadette Catholic Junior School	5200	11,173	0	0	0	11,173			0	22,960	12,238	20,131	76,682			(	0	1,029,9
		St Helen's Catholic School	3641	14,668	0	0	0	14,668			0	33,432	0	29,251	84,036		ļ	(	0	1,385,8
		St John the Divine Church of England Primary School	3457	22,050	3,225	0	0	25,275	21,353		0	33,030	0	9,745	64,128			0	0	1,114,7
		St John's Angell Town Church of England Primary School	3466	10,025	0	0	0	10,025			0	24,974	0	16,210	62,536		ļ	(	26,461	1,075,6
		St Jude's Church of England Primary School	3491	12,190	0	0	0	12,190			0	24,974	0	3,985	50,311		<u> </u>	(	0	922,9
		St Leonard's Church of England Primary School	3493 3499	11,334	0	0	0	11,334			0	8,862	0	3,965	34,180				0	909,8
		St Luke's Church of England Primary School	3499 3502	8,825 20,763	0	0	0	8,825 20,763	5 21,353 8 21,353		0	18,529 17,320	0	9,708 5,974	49,589 44,647				0	920,9 894,2
		St Mark's Church of England Primary School			0	0	0				0		0						0	
		St Mary's Roman Catholic Primary School	5208 3589	17,859 21,963	0	0	0	17,859 21,963			0	22,154 15,306	25,559	24,237 5,500	93,302				0	1,548,9 902,5
		St Saviour's Church of England Primary School	3589	21,963	0	0	0	21,963			0	15,306 26,585	0	3,540	42,160 68,368			(	0	902,5
		St Stephens Church of England Primary School			00.015	0	0			10,890	0		47.070						0	
		Stockwell Primary School	2902	27,675	28,615	0	0	56,290	10,676	0	0	56,392	17,870	22,108	107,045		<u> </u>	(	0	2,199,7
		Streatham Wells Primary School	2895	10,929	14,065	0	0	24,994			0	22,960	0	19,274	63,586		<u> </u>	(	0	1,105,63
		Sudbourne Primary School	2575	19,389	18,673	0	0	38,062	-		0	28,599	0	8,227	58,179		<b>├</b> ──	(	0	1,580,74
		Sunnyhill Primary School	2578	19,476	24,614	0	0	44,090	10,676	0	0	59,614	0	18,930	89,221	1	I	(	2,038	1,949,4

		NG PERIOD 3 (2010-11)																	-									
Children,	Schools ar	nd Families Financial Data Collection													Ta	ible 3a - Sc	hool Level	Informatio	1								Do not delete this colum n	Do not delete this colum n
	1		Local						l .		1	1			1				٦								otde	ot de colu
Year		2010-11		Lambeth					Local Auth	ority Numbe	r 208	Email Add	ress		dkomolafe	@lambeth.g	jov.uk									o n o	o n o his	
			Name																							<u>م</u> ب	õ Ŧ	
Contact	D Komolafe	9	Tel No	020 7926 97	732				Version No		1	Completion	Completion Date		17/04/2009													
			r																									
		Table 3a		Pupils fund	led by year/a	age groups - a	ige-weighted	d funding [PL	EASE NOTE	THAT ADD	ITIONAL BLA	-	NS HAVE BEE	EN PROVIDE	ED IN THIS S	ECTION TO /	1	SHOULD YO	DU REQUIRE	TO INCLUDE	-	AL UNIT VAL	UES AND P		RS]			-
										Year 1	Year 2	KS1 in Sp Unit	Year 3	Year 4	Year 5	Year 6	KS2 in Sp Unit	Year 7	Year 8	Year 9	KS3 in Sp Unit	Year 10	Year 11	KS4 in Sp Unit		(00)		
		Nursery / Primary / Secondary schools		nursery 2-3 yr olds		3 & 4 year olds on		Reception				onit	-				Unit				onik			Unix	Retakes	(28) LSC Pupils		
					olds	Special Unit				Kev	Stage 1			Kev	Stage 2				Key Stage 3				Key Stage 4		(Year 12+)	(Jan 2010)	(16)	
										,				,					,								Total January	y
		Unit va	alue Nursery (£)	5,061.76	5,061.7	6																					2010 Pupil	(3)
	Sorting	Unit va	alue Primary (£)	4,440.37	7 4,440.3	1,520.66		3,893.86	ò	3,893.8	6 3,893.8	6 1,333.5	0 3,415.67	3,415.6	7 3,415.6	7 3,415.67	7 1,169.74	4									Count (FTE registered	Total age- weighted
Place-Led o Pupil-Led	column for	Unit value	e Secondary (£)															4,406.2	4,406.21	4,406.21	1,508.96	4,952.72	2 4,952.7	2 1,696.12	2		pupils)	funding
Funding	Authorities own use	(1) School name	(2) DCSF	Pupils	Pupils	Pupils	Pupils	Pupils	Pupils	Pupils	Pupils	Pupils	Pupils	Pupils	Pupils	Pupils	Pupils	Pupils	Pupils	Pupils	Pupils	Pupils	Pupils	Pupils	Pupils	Pupils		£
	UWIUSE		number	-					-	-																		
		Telferscot Primary School	2591	25		0		30		3			27		6 2		9										223	
		The Reay Primary School	5206	28		0		30		3	-	_	30		9 3		7										234	
		Vauxhall Primary School	2617 2626	26		0		29		3	9 3	15	28		6 2 3 3		4										211	
		Walnut Tree Walk Primary School Woodmansterne Primary School	2620	24		0		43		2			60				0										46	
		Wyvil Primary School	2664	77		1 1		61		6	- -		8 65		5 5		-	0									40.	
		Nym r minaly conoci	2001					0.		0.	-		0 00		0											300000000000000000000000000000000000000	4 02	1,011,100
		Primary Total (excluding middle deemed)	ſ	1,567	1	7 5	0	2,966		2,87	6 2,63	4 1	4 2,576	2,55	0 2,48	5 2,420	0 35	5	0 0	0	(		0	0 0			20.14	4 74,363,278
		Thinkiy Total (oxoldanig madio abonioa)	Ľ						1						. ,.							1					<u></u>	
		Primary Middle Deemed																										
		i many maaro boomoa				1		1		1		1							1									0 (
																									-			
		Middle Deemed Primary Total	[	C	)	0 0	C	0 0	) (	1	0	0	0 0	)	0	0 (	0 (	0	D 0	0	(	) (	0	0 (	D			0 0
									8											8		8			<u>.</u>	4	4	
		Primary Total	[	1,567	1	7 5	0	2,966		2,87	6 2,63	4 1	4 2,576	2,55	0 2,48	5 2,420	0 35	5	0 0	0			o	0 (	0		20.14	4 74,363,278
			Ļ		1		1	J	JI									1		JL		JI	1				<u>a</u>	
		Funding for SEN primary pupils with SEN in receipt of individually	/ assigned																									
		resources in Academies																										
		Secondary																										
		Archbishop Tenison's School	5403															10	1 99	105		93	3 8	1		5f	6 53	2,205,668
		Bishop Thomas Grant Catholic Secondary School	5401															18	4 193			170				9f	6 1,015	
		Charles Edward Brooke School	4509															9	D 136	5 148		14				79	9 738	
		Dunraven School	5402															19	1 217	193	3	18				189	9 1,166	
		La Retraite Roman Catholic Girls' School	5400															15	0 143			14				189	-	
		Lilian Baylis Technology School	4321															12	3 127			12				(	0 619	
		London Nautical School	5405															11	9 119	114		114				99	9 679	
		Norwood School	4223															15	6 147			14				11	1 704	
		St Martin In the Fields High School for Girls	5404			-		-				-				-		15	0 142			13	3 13		-	134	4 848	
		Stockwell Park School	4322 4731			-		-										20	2 206			20-	_	0		<u> </u>	0 982 0 722	
		The Eingreen School	4/31															17	9 100	100		10	0	0			12	2 3,270,900
			ī		1				ar .	1	0	ما	0	1	0	al ,		0 1.64	5 1,709	1,696		1,64	6 1,36		al (	0 853	0.00	0 37,173,072
		Secondary Total (excluding middle deemed)	l	U		U (	L L	1 0			0	0	0 0	1	0	U I	0 0	0 1,64	5 1,709	1,696		1,64	b 1,3b	5 1	U (	853	8,920	J 37,173,072
		Secondary Middle Deemed	-		-					-		-				1	1		1				-			T	T	0
																											`	1
		Middle Deemed Secondary Total	ĩ		1					J	0	۵	0 0	1	0	J	0	1					1		J /	J	J	
		mique Deemed Secondary Total	ļ	U U	1	<u> </u>	1	1	1	1	U	<u> </u>	u 0	1	U	<u>y</u> (	U	1	u (	1	L L	1	<u> </u>	9	սլ ւ	1	1	1
		One of the Table	7	-	1	- J	n -	- 1	1		0		-	1	0	d.	0								di -	al		0 07 170 (
		Secondary Total	l	0	1	9 0	0	0	1(	1	U	U	U 0	1	U	U[ (	U	1,64	5 1,709	1,696	6	1,64	6 1,36	9 (	U (	0 853	8,920	37,173,072
		Funding for SEN secondary pupils with SEN in receipt of individu	aiiy																									

assigned resources in Academies

TABLE 3	a: FUNDI	NO ERRORS/WARNINGS NG PERIOD 3 (2010-11)		I															
Children, S	chools an	d Families Financial Data Collection		-								delete lumn				delete lumn			delete lumn
Year		2010-11	Local Authority Name									Do not delete this column				Do not delete this column			Do not delete this column
Contact	D Komolafe		Tel No																
				A della en el D	and the state of the second	eller er							LOO Funda	-			AEN-Leann	ig needs ass	ociated with
		Table 3a		Additional P		aing ative Funding	1	1	1	1	1	1	LSC Fundin	<u>g</u>	1	T		-	1
		Nursery / Primary / Secondary schools		Pre-School Place Led Funding (Nursery Classes 3 & 4 year olds)		Ghost-	Personalised Learning	Practical Learning Options	Difference in Funding For Pupils educated additionally at FE colleges, WBLP or Providers of more practical learning options	d Local Authority "Top up" for Sixth Form Pupils		(4)	LSC Grant Allocation Funding Sixth Form Pupils	LSC Teachers Pay Grant 50% allocated on pupil numbers	LSC Teachers Pay Grant 50% allocated on Actuals	6			(6) Total AEN
		Unit	value Nursery (£)	2,076.60								Total				(10)			Learning
	Sorting		value Primary (£)			3,415.6	7					Additional Pupil Led				(5) Total LSC			needs associated
Place-Led or	column for	Unit val	ue Secondary (£)				251.88	135.9	0			Funding				Funding			with EAL
Pupil-Led Funding	Authorities own use	(1) School name	(2) DCSF number	£	£	£			£	£	£	£	£	£	£	£	£	£	£
		Telferscot Primary School	2591				0 13,818				13,775	27,594	1						
		The Reay Primary School	5206			1	0 14,476				14,413	28,889							(
		Vauxhall Primary School	2617				0 12,914				13,085	25,998	3						(
		Walnut Tree Walk Primary School	2626				0 15,299				15,601	30,900	D						
		Woodmansterne Primary School	2657				29,035				28,469	57,504	1						
		Wyvil Primary School	2664				0 31,338				32,477	63,815	5						
I		Primary Middle Deemed										(	D						(
		Middle Deemed Primary Total		0	(		D		(	0	C	(					C	0	(
		Primary Total		0	(	126,38	1,281,983		0 (	0	1,235,808	2,644,171					C	0	(
		Funding for SEN primary pupils with SEN in receipt of individua resources in Academies	lly assigned																
		Secondary	F 100			1	70.005	00.01	c.	-	05 100	135,960	070 101		40.11	000.010		1	
		Archbishop Tenison's School Bishop Thomas Grant Catholic Secondary School	5403 5401				76,825	23,64			35,489	259.224		6,099	13,447	293,042		<u> </u>	
		Bishop Thomas Grant Catholic Secondary School Charles Edward Brooke School	5401 4509				143,574 94,205	47,42			68,223 49,227	259,224			16,929			<u> </u>	(
		Dunraven School	4509				94,205	50,69		1	49,227	274,405		20,584	22,802	1,137,814			
		La Retraite Roman Catholic Girls' School	5400				110,829	38,45			53,747	203,034		20,584	15,692	1,080,936			
		Lilian Baylis Technology School	4321			1	94,960	32,88		-	46,013	173,860	) ()	20,004	0 0	1,000,000			
		London Nautical School	5405				88.663	30,98			43,125	162,772	2 485,514	10,782	11,882	508,178			
		Norwood School	4223				111,081	34,24			51,347	196,674	148,356	1,198	8 C	149,554			(
		St Martin In the Fields High School for Girls	5404				111,585	36,82	8		53,003	201,416	6 730,287	14,594	12,150	757,031			(
		Stockwell Park School	4322				153,145	50,82	5		72,909	276,880	0 0	0 0	0 0	0 0			
		The Elmgreen School	4731				135,765	24,46	1		52,557	212,784	4 C	0 0	0 0	0 0			(
		Secondary Total (excluding middle deemed)		0	(	)	1,272,013	409,18	5 (	0 (	597,972	2,279,170	4,774,404	92,902	92,902	4,960,208	C	0	
		Secondary Middle Deemed																	
		Secondary Middle Deemed	1			1	1		1		1		1	1	1	0		1	
	1	ļ.	1	1	1	1	1	L	1	1	I		1	1	1	. 0	1	I.	
		Middle Deemed Secondary Total		0	(	)	D		(	0 (	0 0	(	0 0			0	0	0	(
		Secondary Total		0	(	)	D		(	0 0	597,972	2,279,170	4,774,404	92,902	92,902	4,960,208	C	0	(
		Funding for SEN secondary pupils with SEN in receipt of individ assigned resources in Academies	lually																

		NG PERIOD 3 (2010-11)		-				e _			8 -			e -			e -
ildren, S	chools an	d Families Financial Data Collection		-				umr						nmr elet			elet
ar		2010-11	Local Authority Name					Do not delete this column			Do not delete this column			Do not delete this column			Do not delete this column
ntact	) Komolafe		Tel No														
		Table 3a		AEN - identi	fied Special e	ducational ne	u .	:d)	(8) Total AEI educational	N - identified needs (non-p	Special oupil led)	AEN - Other	learning ne	eds	AEN -Socia	al Need	_
					n or without s (pupil-led)	statements (pl	n or without ace-led treated pil-led)								AEN based		
		Nursery / Primary / Secondary schools		Named pupil individually assigned resources	statemented SEN allocated on Proxy Indicators (Prior	Named pupil individually assigned resources	Special Units Planned Places	(7) Total AEN - Identified	Outreach	Other	(8) Total AEN identified				on EAL, Mobility & FSM (pupil Led)		
			alue Nursery (£)	7,937.07				Special Educational	5,146.13		Special educational			(9) Total AEN			(10)
e-Led or	Sorting		alue Primary (£)	7,937.07				Needs (pupil-	5,146.13		needs (non-			- Other	-		AEN
oil-Led	column for Authorities	Unit value	e Secondary (£)					led)	5,146.13		pupil led)			learning needs	5		N
nding	own use	(1) School name Telferscot Primary School	(2) DCSF number 2591	£ 15,874	£ 22,137	£	£	£ 38.011	£	£	£	£	£	£	£ 38.097	£	
-		The Reay Primary School	5206	47,622	22,137 26,508			74,130							52,885		-
-		Vauxhall Primary School	2617	39.685	48,468			88,153						0	95,754		
-		Walnut Tree Walk Primary School	2626	39,685	46,881			86,566			0			0	105,306		
Ē		Woodmansterne Primary School	2657	15,874	65,343			81,217			0			0	122,786		
		Wyvil Primary School	2664	87,308	91,525		224,371	403,204	56,607		56,607			0	178,730		
ſ		Primary Total (excluding middle deemed) Primary Middle Deemed	1	2,746,226	3,432,553	0	1,253,598	7,432,376	741,043		0 741,043	0			5,862,984	I	0 5
۵		Primary Middle Deemed		2,746,226	3,432,553	0	1,253,598	7,432,376	741,043		0 741,043	0			)		0 5
Ľ		Primary Middle Deemed Middle Deemed Primary Total	[	0	0	0		0	0			0	I I				0
[		Primary Middle Deemed Middle Deemed Primary Total Primary Total	I	0	3,432,553		1,253,598	7,432,376 0 0 7,432,376	741,043 0 741,043		741,043	0 0 0			0 0		0
ſ		Primary Middle Deemed Middle Deemed Primary Total Primary Total Funding for SEN primary pupils with SEN in receipt of individually resources in Academies	y assigned	0	0			0	0			0					0
ſ		Primary Middle Deemed Middle Deemed Primary Total Primary Total Funding for SEN primary pupils with SEN in receipt of individually	y assigned	0	0			0	0								0
ſ		Primary Middle Deemed Middle Deemed Primary Total Primary Total Funding for SEN primary pupils with SEN in receipt of individually resources in Academies Secondary		0	0			0 0 7,432,376	0						0		0
[		Primary Middle Deemed Middle Deemed Primary Total Primary Total Funding for SEN primary pupils with SEN in receipt of individually resources in Academies Secondary Archbishop Terison's School	5403	0	0			0 0 7,432,376 0 157,614	0						) 5,862,984 81,098		0
		Primary Middle Deemed Middle Deemed Primary Total Primary Total Funding for SEN primary pupils with SEN in receipt of individually resources in Academies Secondary Archbishop Tenson's School Bishop Thomas Grant Catholic Secondary School Charles Edward Brooke School Durraven School	5403 5401 4509 5402	0 2,746,226 92,952 131,379 22,834 111,269	0 3,432,553 64,662 113,954 1771,852 122,036			0 0 7,432,376 0 157,614 245,333 194,686 342,685	0						0 0 5,862,984 0 81,098 0 123,309 134,562		0
		Primary Middle Deemed Middle Deemed Primary Total Primary Total Funding for SEN primary pupils with SEN in receipt of individually resources in Academies Secondary Archbishop Tenison's School Bishop Thomas Grant Catholic Secondary School Charles Edward Brooke School Durraven School La Retraite Roman Catholic Girls' School	5403 5401 4509 5402 5400	0 2,746,226 92,952 131,379 22,834 111,269 19,572	0 3,432,553 64,662 113,954 171,852 122,036 85,240		1,253,598	0 0 7,432,376 0 157,614 245,333 194,686 342,685 104,813	741,043		741,043				0 0 5,862,984 0 81,098 0 123,309 0 186,059 0 134,562 0 134,562		0
		Primary Middle Deemed Middle Deemed Primary Total Primary Total Funding for SEN primary pupils with SEN in receipt of individually resources in Academies Secondary Archbishop Terison's School Bishop Thomas Grant Catholic Secondary School Charles Edward Brooke School Durraven School La Retraite Roman Catholic Girls' School Lian Batyis Technology School	5403 5401 4509 5402 5400 4321	0 2,746,226 92,952 131,379 22,834 111,269 19,572 113,780	0 3,432,553 64,662 113,954 171,852 122,036 85,240 211,197		1,253,598	0 0 7,432,376 0 157,614 245,333 194,686 342,685 342,685 104,813 324,977	741,043		741,043				0 5,862,984 0 81,098 0 123,309 186,059 0 134,562 113,424 266,664		0
		Primary Middle Deemed Middle Deemed Primary Total Primary Total Funding for SEN primary pupils with SEN in receipt of individually resources in Academies Secondary Archbishop Tenison's School Bishop Thomas Grant Catholic Secondary School Charles Edward Brooke School Durraven School La Retraite Roman Catholic Girls' School Lilian Baylis Technology School Lilian Baylis Technology School Lindon Nautical School	5403 5401 4509 5402 5400 4321 5405	0 2,746,226 92,952 131,379 22,834 111,269 19,572 113,780 125,214	0 3,432,553 64,662 113,954 171,852 122,036 85,240 211,197 60,011		1,253,598	0 0 7,432,376 0 157,614 245,333 194,686 342,685 342,685 104,813 324,977 185,225	741,043		741,043				0 81,098 0 81,098 0 123,309 143,502 0 134,562 0 13		0
		Primary Middle Deemed Middle Deemed Primary Total Primary Total Funding for SEN primary pupils with SEN in receipt of individually resources in Academies Secondary Archbishop Tenison's School Bishop Thomas Grant Catholic Secondary School Charles Edward Brooke School Durraven School La Retraite Roman Catholic Girls' School Lilian Baylis Technology School London Nautical School Norwood School	5403 5401 4509 5402 5400 4321 5405 4223	0 2,746,226 92,952 131,379 22,834 111,269 19,572 113,780 125,214 56,173	0 3,432,553 64,662 113,954 171,852 122,036 85,240 211,197 60,011 189,062		1,253,598	0 0 7,432,376 0 157,614 245,333 194,685 342,685 3104,813 324,977 185,225 245,234	0 741,043 36,795		741,043				0 0 5,862,984 0 81,098 0 123,309 0 186,059 0 186,059 0 134,562 0 113,424 0 266,664 0 62,451 0 169,747		0
		Primary Middle Deemed Middle Deemed Primary Total Primary Total Funding for SEN primary pupils with SEN in receipt of individually resources in Academies Secondary Archbishop Tenison's School Bishop Thomas Grant Catholic Secondary School Charles Edward Brooke School Durraven School La Retraite Roman Catholic Girls' School Lilian Baylis Technology School Lilian Baylis Technology School Lindon Nautical School	5403 5401 4509 5402 5400 4321 5405	0 2,746,226 92,952 131,379 22,834 111,269 19,572 113,780 125,214	0 3,432,553 64,662 113,954 171,852 122,036 85,240 211,197 60,011		1,253,598	0 0 7,432,376 0 157,614 245,333 194,686 342,685 342,685 104,813 324,977 185,225	741,043		741,043				0 5,862,984 5,862,984 0 81,098 0 123,309 186,059 134,562 0 113,424 0 266,664 0 62,451 169,747 94,495		0
		Primary Middle Deemed Middle Deemed Primary Total Primary Total Funding for SEN primary pupils with SEN in receipt of individually resources in Academies Secondary Archbishop Terison's School Bishop Thomas Grant Catholic Secondary School Charles Edward Brooke School Durraven School La Retraite Roman Catholic Girls' School Linan Baylis Technology School London Nautical School Norwood School St Martin In the Fields High School for Girls	5403 5401 4509 5402 5400 4321 5405 4223 5404	0 2,746,226 92,952 131,379 22,834 111,269 19,572 113,780 19,572 113,780 125,214 56,173 46,386	0 3,432,553 64,662 113,954 171,852 122,036 85,240 211,197 60,011 189,062 102,673		1,253,598	0 7,432,376 7,432,376 0 157,614 245,333 194,686 342,685 342,697 345,797345,797 345,79735,797 345,797 345,797 345,797 345,79735,797 345,797 345,797 345,79735,797 345,797 345,79735,797 345,797 345,79735,797 345,797 345,797 345,79735,797 345,797 345,79735,797 345,797 345,79735,797 345,797 345,79735,797 345,797 345,797735,7977 345,797735,7977 345,797735,7977 345,7977735,79777 3	0 741,043 36,795		741,043				0 0 5,862,984 0 81,098 0 123,309 0 186,059 0 186,059 0 134,562 0 113,424 0 266,664 0 62,451 0 169,747		0
		Primary Middle Deemed Middle Deemed Primary Total Primary Total Funding for SEN primary pupils with SEN in receipt of individually resources in Academies Secondary Archbishop Tenison's School Bishop Thomas Grant Catholic Secondary School Charles Edward Brooks School Durraven School La Retraite Roman Catholic Girls' School Lilian Baylis Technology School London Nautical School Norwood School St Martin In the Fields High School for Girls Stockwell Park School	5403 5401 4509 5402 5400 4321 5405 4223 5404 4322	0 2,746,226 92,952 131,379 22,834 111,269 19,572 113,780 125,214 56,173 46,386 85,531	0 3,432,553 64,662 113,954 171,852 122,036 85,240 211,197 60,011 189,062 102,673 361,684 149,518		C 1,253,598 109,381 47,344	0 7,432,376 0 157,614 245,333 194,686 342,685 3104,813 324,977 185,225 245,234 196,404 447,215 348,071	0						0 5,862,984 0 81,098 0 123,309 134,562 0 134,562 0 134,562 0 134,562 0 134,562 0 143,424 0 266,664 0 169,747 94,495 0 427,761		
		Primary Middle Deemed Middle Deemed Primary Total Primary Total Funding for SEN primary pupils with SEN in receipt of individually resources in Academies Secondary Archbishop Terison's School Bishop Thomas Grant Catholic Secondary School Charles Edward Brooke School Durraven School La Retraite Roman Catholic Girls' School Lilian Baylis Technology School Lilian Baylis Technology School St Martin In the Fields High School for Girls Stockwell Park School The Elmgreen School	5403 5401 4509 5402 5400 4321 5405 4223 5404 4322	0 2,746,226 92,952 131,379 22,834 111,269 19,572 113,780 125,214 56,173 46,386 85,531 49,110	0 3,432,553 64,662 113,954 171,852 122,036 85,240 211,197 60,011 189,062 102,673 361,684 149,518		0 1,253,598 109,381 47,344 149,444	0 7,432,376 0 157,614 245,333 194,686 342,685 304,813 324,977 185,225 245,234 196,404 447,215 348,071	0 741,043 36,795 10,292 31,134		741,043				0 5,862,984 5,862,984 123,309 146,059 134,562 113,424 266,664 62,451 169,747 94,495 169,747 94,495 152,329		
		Primary Middle Deemed Middle Deemed Primary Total Primary Total Funding for SEN primary pupils with SEN in receipt of individually resources in Academies Secondary Archbishop Tenison's School Bishop Thomas Grant Catholic Secondary School Charles Edward Brooke School Durraven School La Retraite Roman Catholic Girls' School Lilian Baylis Technology School Lindon Nautical School Norwood School St Martin In the Fields High School for Girls Stockwell Park School The Elmgreen School Secondary Total (excluding middle deemed) Secondary Middle Deemed	5403 5401 4509 5402 5400 4321 5405 4223 5404 4322	0 2,746,226 92,952 131,379 22,834 111,269 19,572 113,780 125,214 56,173 46,386 85,531 49,110	0 3,432,553 64,662 113,954 171,852 122,036 85,240 211,197 60,011 189,062 102,673 361,684 149,518		0 1,253,598 109,381 47,344 149,444	0 7,432,376 0 157,614 245,333 194,686 342,685 304,813 324,977 185,225 245,234 196,404 447,215 348,071	0 741,043 36,795 10,292 31,134		741,043				0 5,862,984 5,862,984 123,309 146,059 134,562 113,424 266,664 62,451 169,747 94,495 169,747 94,495 152,329		
		Primary Middle Deemed Middle Deemed Primary Total Primary Total Funding for SEN primary pupils with SEN in receipt of individually resources in Academies Secondary Archbishop Tenison's School Bishop Thomas Grant Catholic Secondary School Charles Edward Brooke School Durraven School Lilian Baylis Technology School Lilian Baylis Technology School Lilian Baylis Technology School Lilian School St Martin In the Fields High School for Girls Stockwell Plank School The Eingreen School Secondary Total (excluding middle deemed)	5403 5401 4509 5402 5400 4321 5405 4223 5404 4322	0 2,746,226 92,952 131,379 22,834 111,269 19,572 113,780 125,214 56,173 46,386 85,531 49,110	0 3,432,553 64,662 113,954 171,852 122,036 85,240 211,197 60,011 189,062 102,673 361,684 149,518		0 1,253,598 109,381 47,344 149,444	0 7,432,376 0 157,614 245,333 194,686 342,685 304,813 324,977 185,225 245,234 196,404 447,215 348,071	0 741,043 36,795 10,292 31,134		741,043				0 5,862,984 5,862,984 123,309 146,059 134,562 113,424 266,664 62,451 169,747 94,495 169,747 94,495 152,329		
		Primary Middle Deemed Middle Deemed Primary Total Primary Total Funding for SEN primary pupils with SEN in receipt of individually resources in Academies Secondary Archbishop Tenison's School Bishop Thomas Grant Catholic Secondary School Charles Edward Brooke School Durraven School La Retraite Roman Catholic Girls' School Lilian Baylis Technology School Lindon Nautical School Norwood School St Martin In the Fields High School for Girls Stockwell Park School The Elmgreen School Secondary Total (excluding middle deemed) Secondary Middle Deemed	5403 5401 4509 5402 5400 4321 5405 4223 5404 4322	0 2,746,226 92,952 131,379 22,834 111,269 19,572 113,780 125,214 56,173 46,386 85,531 49,110	0 3,432,553 64,662 113,954 171,852 122,036 85,240 211,197 60,011 189,062 102,673 361,684 149,518		0 1,253,598 109,381 47,344 149,444	0 0 7,432,376 0 157,614 245,333 194,685 342,685 104,813 324,977 185,225 245,234 196,404 447,215 348,071 2,792,258 0 0	0 741,043 36,795 10,292 31,134		741,043				0 5,862,984 5,862,984 123,309 146,059 134,562 113,424 266,664 62,451 169,747 94,495 169,747 94,495 152,329		

		NO ERRORS/WARNINGS NG PERIOD 3 (2010-11) In Families Financial Data Collection		 -				lete mn							mn			lete mn	iete mn	mn m
Year		2010-11	Local Authority Name					Do not delete this column							Do not delete this column			Do not delete this column	Do not delete this column	Do not delete this column
Contact	D Komolafe		Tel No	]																
		Table 3a		Sito-specific	factors(inclu	ding pupil lod			School-spor	vific factors/in	cluding pupil	lod)				Budget adju	etmonte		1	
				Site-specific	laciois(iliciu		)	1	School-spec			ieu)	1			Duuget auju	Sumerius	1		
		Nursery / Primary / Secondary schools		Premises Floor Area	NNDR	Federation Manageme nt Support	Capital Manageme nt Support	(11) Total Site-	Lumpsum	Small School Protection & Curriculum Protection	Split Site	Free School Meals Taken	Delegation fo Paid Meals Subsidy	Teachers Pay Grant 50% allocated on Actuals	(12) Total School-	Transitional provision	Abatement of Secondary Funding			
	1		alue Nursery (£)	8.69		20,000.00	30,000.00		43,779.81						specific factors			(13)	(14) Minimum	(15) TOTAL
Place-Led or	Sorting		alue Primary (£) e Secondary (£)	8.69		20,000.00	30,000.00	(including pupi	10,676.44		20,905.13	2.12			(including pupi			Total budget	Funding	BUDGET
Pupil-Led Funding	column for Authorities own use	(1) School name	(2) DCSF number	10.61 £		20,000.00	30,000.00 £	led) £	10,676.44	1,757.45	20,905.13	2.24	0.00	£	led) £	£	£	adjustments £	Guarantee £	SHARE £
		Telferscot Primary School	2591	13,120	14,308	0	C	27,428	21,353	i (	0 0	16,918	0	5,820	44,090			C	0	1,005,569
		The Reay Primary School	5206	15,155	0	0	C	15,155	21,353	i (	0 0	18,932	12,130	390	52,804			C	0	1,092,638
		Vauxhall Primary School	2617	28,388	17,945	0	C	46,333	21,353		6 O	39,877	0	11,117	79,103			C	17,136	
		Walnut Tree Walk Primary School	2626	36,396	18,188	0	C	54,583	21,353		0 0	36,252	0	11,054	68,659			C	0	1,286,417
		Woodmansterne Primary School	2657	25,093	35,284	0	C	60,377	10,676		0 0	28,196	0	10,178	49,050			C	0	2,087,000
		Wyvil Primary School	2664	28,501	5,262	0	Ĺ	33,763	21,353	i (	0 0	68,073	0	60,692	150,118			L L	0	2,798,034
		Primary Total (excluding middle deemed)		1,274,880	748,189	60,000	C	2,083,069	1,046,291	226,492	250,862	2,435,329	285,804	1,000,693	5,245,470	0	C	0 C	178,278	98,550,671
		Primary Middle Deemed																		
		· · · · · · · · · · · · · · · · · · ·						0	)						C			C		0
		Middle Deemed Primary Total		0			C	0 0	C					0	C	0	C	) C	C	0
		Primary Total		1,274,880			C	2,083,069	1,046,291					1,000,693	5,245,470	0	C	0 0	178,278	98,550,671
		Funding for SEN primary pupils with SEN in receipt of individuall resources in Academies	y assigned																	
		Secondary							-		-									-
		Archbishop Tenison's School	5403	50,570	0	0	C	50,570	32,029		0 0	45,965	0	83,567	238,561			C	0	3,162,513
		Bishop Thomas Grant Catholic Secondary School	5401	107,402	0	0	C	107,402	10,676		0 0	50,646	0	79,558	140,881			C	0	5,671,716
		Charles Edward Brooke School	4509 5402	90,578	0	0	0	90,578	10,676		104,526		0	105,203	325,953			0	0	4,517,015
		Dunraven School La Retraite Roman Catholic Girls' School	5402	111,288 88,561	0	0	L L	) 111,288 ) 88,561	10,676		62,715	75,757	0	141,703 97,515	290,852			l	0	6,828,425 5,096,343
		Lilian Baylis Technology School	4321	73,318	149,380	0		222,698	21,353			172,368	0	62,186	255,907			0	0	4,103,806
		London Nautical School	5405	86,502	143,500	0	0	86,502	21,353			51,498	0	73,839	146,690			0	0	3,832,025
		Norwood School	4223	91,798	63,050	0	0	154,848	10,676	( )	0	102,570	0	87,056	200,302			0	0	4,307,586
		St Martin In the Fields High School for Girls	5404	86,056	0	0	C	86,056	10,676		0 0	62,138	0	75,502	148,316			C	0	4,788,149
		Stockwell Park School	4322	137,358	16,345	0	C	153,702	10,676	i (	0 0	274,086	0	36,621	321,384			C	0	6,158,236
		The Eimgreen School	4731	85,588	118,403	0	C	203,991	10,676	i C	0 0	113,210	0	0	123,886			C	0	4,343,162
		Secondary Total (excluding middle deemed)		1,009,018	347,178	0	C	1,356,195	160,147	77,000	167,241	1,110,816	0	842,750	2,357,954	0	C	0 0	0	52,808,977
		Secondary Middle Deemed																		
								0							C			C		0
		Middle Deemed Secondary Total		0			C	0 0	C					0	C	0	C	) C	0	0
		Secondary Total		1,009,018			C	1,356,195	160,147	r				842,750	2,357,954	0	C	0 0	C	52,808,977
		Funding for SEN secondary pupils with SEN in receipt of individu	Jally																	

assigned resources in Academies

	NO ERRORS/WARNING Bb: FUNDING PERIOD 3 (2010-11)																			
Children,	Schools and Families Financial Data Co	ollection							Та	ble 3b - Scl	nool Level I	nformation							m n	m n
Year	2010-11	Local Authority Name	Lambeth			Local Authority Number	208	Email Addro	ess	dkomolafe@	lambeth.gov	.uk							Do not delete this column	Do not delete this column
Contact	D Komolafe	Tel No.	020 7926 97	32		Version No.	1	Completion	Date	17/04/09										
	Table 3b		Place-led fur	nding																]
	Special schools		Band 1	Band 2	Band 3	Band 4														(3) Total
Sorting column for		Unit value (£)	18,526.08	13,379.95	10,292.27	7 5,146.13													(16) Total places	Place-led funding
Authorities own use	(1) School name	(2) DCSF number	Places	Places	Places	Places	Places	Places	Places	Places	Places	Places	Places	Places	Places	Places	Places	Places	piaces	£
								-	1				I							
	Elm Court School	7115	0	59	32			-											100	
	Lansdowne School	7001	0	56	69	9 10													135	
	The Livity School The Michael Tippett School	7194 7195	70	0	( 	10													80 80	, ,
	Turney Primary and Secondary Special School	5950	0	70	85	5 10										<u> </u>			165	, ,
L	Special Total		140	185	186	50		0 0		) (	C	0	0	0	0	0 0	0	C	560	

# NO ERRORS/WARNINGS

# TABLE 3b: FUNDING PERIOD 3 (2010-11)

Children, Schools and Families Financial Data Collection

Year	2010-11	Local Authority Name
Contact	D Komolafe	Tel No.

	Table 3b		Pupil-led Fur	nding									
Sorting	Special schools		Nursery	KS1	KS2	KS3	KS4	Sixth Form	Teachers Pay Grant 50% allocated on pupil numbers	Personalised Learning	Practical Learning Options		_ (4) Total Pupil-
column for		Unit value (£)	1,520.66	1,333.50	1,169.74	1,508.96	1,696.12	1,953.46	;		135.90		led funding
Authorities own use	(1) School name	(2) DCSF number	£	£	£	£	£	£	£	£	£	£	£
	•												
	Elm Court School	7115	0	0	0	79,975	64,453	0	24,386	13,350	5,164		187,328
	Lansdowne School	7001	0	0	0	86,011	76,325	15,628	30,049	14,357	6,115		228,485
	The Livity School	7194	9,884	37,338	40,941	0	0	0	14,886	4,113	0		107,162
	The Michael Tippett School	7195	0	0	0	36,215	30,530	48,837	19,516	6,045	2,446		143,589
	Turney Primary and Secondary Special School	5950	0	38,672	61,996	52,814	16,961	11,721	30,758	14,985	1,359		229,265

	4 70.040	400 007	055 044	400.000	70 405	440 504	50.050	45.005		005 000
Special Total 9,8	4 76,010	102,937	255,014	188,269	76,185	119,594	52,850	15,085	0	895,828

	NO ERRORS/WARNINGS b: FUNDING PERIOD 3 (2010-11) Schools and Families Financial Data C	ollection			le le te lu m n			le le te lu m n				lelete lumn					le le te lum n
Year	2010-11	Local Authority Name			Do not delete this colum n			Do not delete this column				Do not delete this column					Do not delete this column
Contact	D Komolafe	Tel No.															
	Table 3b			ing neeus as	socialeu wilin	AEN -Social	Need		Site-specific	factors (inc	luding pupil-le	ed)	School-spec	ific factors (i	ncluding pupi	l led)	
Sorting	Special schools				(6) Total AEN -Learning needs associated with EAL	AEN based on EAL, Mobility & FSM (pupil-led)		(10) Total AEN -Social Need	Premises Floor Area	NNDR	Capital Management Support	(11) Total Site specific factors (including pupil	Lumpsum	Split Site	Free School Meals Taken		(12) Total School- specific factors (including pupil
column for		Unit value (£)									30,000.00	led)					led)
Authorities own use	(1) School name	(2) DCSF number	£	£	£	£	£	£	£		£	£	£			£	£
	Elm Court School	7115		1		07.454		07.454	127,202			127,202	65,217		) 21,706	47.000	404 405
	Lansdowne School	7115			0	27,451 42,403		27,451 42,403				59,919	,		21,700	,	134,125 79,829
	The Livity School	7194			0	42,403		32,766	,			84,551	65,217		18,529	,	93,366
	The Michael Tippett School	7195			0	28,384		28,384			0 0	89,220	65,217	0	) 14,470		79,688
	Turney Primary and Secondary Special School	5950		1	0	51,675		51,675			0 0	78,063		C	26,326		95,314
	· · · · · · · · · · · · · · · · · · ·					· · ·									1		
	Special Total		0	) (	0 0	182,679	0	182,679	438,954	. (	0 0	438,954	260,870	C	102,311	119,142	482,323

	~ ~ ~ ~ ~	 $\sim$
	/WAF	

# TABLE 3b: FUNDING PERIOD 3 (2010-11)

# Children, Schools and Families Financial Data Collection

Year	20 <sup>-</sup>	10-11	Local Authority Name
Contact	D Komolafe		Tel No.

Do not delete

Do not delete this column

Table 3b Budget adjustments Transitional Special schools provision (14) (15) (13) Minimum TOTAL Sorting Total budget Funding BUDGET Unit value (£) column for adjustments Guarantee SHARE Authorities (2) DCSF (1) School name £ £ £ £ own use number

Elm Court School	7115	0	0	1,634,500
Lansdowne School	7001	0	0	1,922,312
The Livity School	7194	0	0	1,666,131
The Michael Tippett School	7195	0	0	1,689,167
Turney Primary and Secondary Special School	5950	0	0	2,316,446

**Special Total** 

0 0	0	9,228,557

# 2010/2011 Section 52 Budget Statement

Table 4

Funding Factors Methodology

#### TABLE 4: FUNDING PERIOD 3 (2010-11)

For 2009-11 budget guidance please click here For 2009-11 budget technical user guide please click here

Table 4: Funding Factors

Children, Schools and Families Financial Data Collection

Year	2010-11	Local Authority Name	Lambeth	Local Authority Number	208	Email Address	<u>dkomolafe@lambeth.go</u> <u>v.uk</u>
Contact	D Komolafe	Tel No.	020 7926 9732	Version No.	1	Completion Date	17/4/2009

(1) Nursery, Primary and Secondary Schools

PUPIL COUNT ARRANGEMENTS (2) Supply Method of pupil count, count dates and worked example(s) where appropriate: ר ר Г Г


			(3) Band, Range or Level	(4) Unit Value £	(5) Total allocated through factor	(6) % of Nursery, Primary & Secondary budgets	
AGE-WEIGHTED FUND	ING (7)		Weighting Ratios (8)				]
Key Stage	School Year	Age group (pupils' ages as at 31 <sup>st</sup> August 2010)					Pupil numbers (9)
-	Nursery	2-4 yr old in Nurseries	1.30	5,061.76	Nursery		356.00
	Nursery	2-4 yr old in Primaries	1.30	5,061.76	1,801,986.38	1.17%	1,583.00
-	Reception		1.14	3,893.86			2,966.00
1	1	5	1.14	3,893.86			2,876.00
	2	6	1.14	3,893.86			2,634.00
	3	7	1.00	3,415.67			2,576.00
2	4	8	1.00	3,415.67			2,550.00
2	5	9	1.00	3,415.67			2,485.00
	6	10	1.00	3,415.67			2,420.00
	7	11	1.29	4,406.21			1,645.00
3	8	12	1.29	4,406.21	Primary:		1,709.00
	9	13	1.29	4,406.21	74,363,278.28	48.10%	1,696.00
	10	14	1.45	4,952.72	Secondary:		1,646.00
4	11	15	1.45	4,952.72	37,173,071.68	24.04%	1,365.00
	Special Unit	Nursery	1.45	1,520.66			5.00
	Special Unit	KS1	1.45	1,333.50			14.00
	Special Unit	KS2	1.45	1,169.74			35.00
	Special Unit	KS3	1.45	1,508.96			6.00
	Special Unit	KS4	1.45	1,696.12			0.00
	-	-	Re-takes (Year 12+)	0	0.00	0	
					Secondary 0.00		
	Method a	and worked example(s) where	e appropriate:				
year.	k Housing Proje	from the DCSF pupil censu	-				
PRE-SCHOOL Place-Le	d Funding (Nur	sery Classes) (10)					
		2-3 year olds y 4 year olds	n/a n/a	2,076.60 2,076.60	Nursery: 737,193 Primary:	0.48%	
	Method	and worked example(s) where	annronriate.	1	0	0.00%	
Nursery place led fundin		e maximum capacity of place		serv schools			

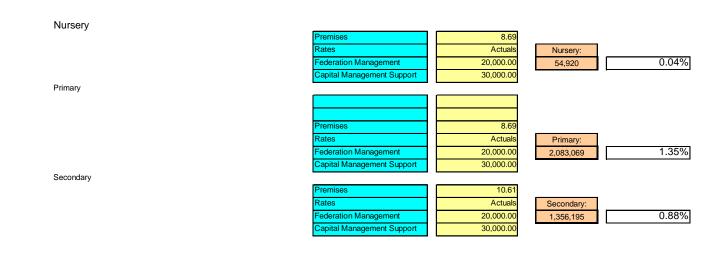
KS 1 ALTERNATIVE FUNDING ROUTES FROM 1/9/03 (i.e. not by AWPU) (12)				
Class-based	0.00	Nursery: 0	0.00%	
Class-based	0	Primary: 0	0.00%	
		Nursery:		
Ghost funding	0	0 Primary:	0.00%	
Ghost funding	0	0	0.00%	
Method and worked example(s) where appropriate:				
n/a				
Difference in funding for pupils educated additionally at F.E colleges, work based learning providers or other providers of more practical learning options				
Method and worked example(s) where appropriate:				
n/a				
FUNDING OF SIXTH FORM PUPILS FROM LEA FUNDS (13)				
"Top-up"	0.00	0	0.00%	
		Secondary:		
Method and worked example(s) where appropriate:		0		
n/a				
OTHER PLACE-LED FUNDING TREATED AS PUPIL-LED such as in boarding units and ho	ostels (14)			
		Nursery:		
Teachers Pay Grant 50% Allocated on Pupil Numbers	Weighted pupil units	38,737	0.03%	
Teachers Pay Grant 50%	Weighted pupil units	Primary:		
Allocated on Pupil Numbers Personalised Learning	80.54	2,451,916	1.64%	
Teachers Pay Grant 50% Allocated on Pupil Numbers	Weighted pupil units			
Personalised Learning	242.64	Secondary:	4 4007	
Practical Learning Options	91.13	2,080,862	1.40%	
Method and worked example(s) where appropriate:				
Fifty percent of the Teachers Pay Grant is allocated based on weighted January PLASC pup	il numbers.			
Personalised Learning Grant is allocated based on pupil numbers as at January PLASC.				
Practical Learning Options Grant is allocated based on actual KS4 pupils as at January PLA	SC.			
LSC GRANT ALLOCATION FUNDING SIXTH FORM PUPILS (15)				
			2 00%	
FTE Pupils (LSC Funded) 77	<mark>84</mark>	4,479,833	3.00%	
		Secondary: 4,661,815		
Mothed and worked every later and set				
Method and worked example(s) where appropriate: The Authority has funded schools with sixth forms in accordance with the allocation received the financial year	from the LSC for			
the financial year. Fifty percent of the Teachers Pay Grant from the LSC is allocated based on weighted Janua numbers.	ry PLASC pupil			
Fifty percent of the Teachers Pay Grant from the LSC is allocated as a percentage of actual 2005/06.	payments for for			

AEN -Learning needs associated with EAL (15)				
				·1
			Nursery: 0	
			Primary:	
			0	
			Secondary: 0	
Method and worked example	(s) where appropriate:			
n/a				
AEN Identified Special Educational Needs (pupil led) (16)				
SEN - pupils with or without statements (pupil-led) Named P	upil Individually Assigned Resource	es (17)		
Nursery				
<b>D</b>	Statements	7,937.07	Nursery: 39,685	0.03%
Primary	Statements	7,937.07	Primary: 2,746,226	1.78%
Secondary	Statements with EBD	3,441.47	Secondary:	1.10%
	Statements without EBD	3,262.05	854,201	0.55%
SEN - pupils with or without statements (pupil-led) Other (18)	)			
Nursery	Non-Statemented SEN	12,907.40	Nursery: 64,537	0.04%
Primary	Prior Attainment	294.08	Primary:	0.0470
Secondary	Free School Meals	245.74	3,432,553	2.22%
	Prior Attainment Free School Meals	198.67 286.00	Secondary: 1,631,887	1.06%
Method and worked example				
Nursery and Primary Schools receive an allocation based on January PLASC/SLASC. Secondary Schools receive an allou behavioural difficulties in their statement as recorded on Janu	cation on the number of statements			
Nursery Schools receive equal allocations for non statemente	d SEN Pupils.			
SEN - pupils with or without statements (place-led treated as Resources (19)	pupil-led) Named Pupil Individually	Assigned		
Nursery				
			Nursery:	
Primary			0	
i inita y			Primary:	
			0	
Secondary				
			Secondary:	
Mathed and under downed			0	
Method and worked example	שווכוב מטטוטטוומוב.			
n/a				

SEN - pupils with or without statements (place-led treated as pupil-	led) Other (20)			
Nursery				
			Nursery: 0	0.00%
Primary			0	0.0070
	Special Units: Bands 1-3	n/a	Primary: 1,253,598	0.81%
Secondary			1,200,000	0.0170
	Special Units: Bands 1-3	n/a	Secondary: 306,169	0.20%
			000,100	0.2070
Method and worked example(s) wh Primary Schools with Special Units with a designated special educ calculated on places and pupils variables.	ere appropriate: ation need specialism attract	t additional funding		
Secondary Schools with Special Units with a designated special ed funding calculated on places.	lucation need specialism attr	ract additional		
AEN - Identified Special Educational Needs (not pupil led) (21)				
	Outreach	5,146.13		
			Nursery: 154,384	0.10%
	Outreach	5,146.13	Primary:	
	Outreach	5,146.13	741,043	0.48%
	Oulleach	3,140.13	Secondary:	
			78,221	0.05%
Method and worked example(s) wh	ere appropriate:			
Nursery and Special units receive place funding for Outreach work				
AEN - Other Learning Needs (22)				
				[]
			Nursery: 0	
			Primary: 0	
			Secondary:	
			0	
AEN - Social Needs (23)				
	Free School Meal Eligibility	466.65		
	Mobility Fluency (EAL)	533.41 263.72	Nursery: 84,883	0.05%
	Free School Meal Eligibility	466.65		
	Mobility Fluency (EAL)	533.41 263.72	Primary: 5,862,984	3.79%
	Free School Meal Eligibility	466.65		
	Mobility Fluency (EAL)	533.41 263.72	Secondary: 1,811,899	1.17%
Method and worked example(s) wh				

The Additional Education Needs budget is 5% of the ISB planned budget. The AEN budget is split 60% allocated to Free School Meals, 30% to Fluency in English and 10% to inward mobility. Unit values are obtained by dividing the available budgets by the unit values in all schools.

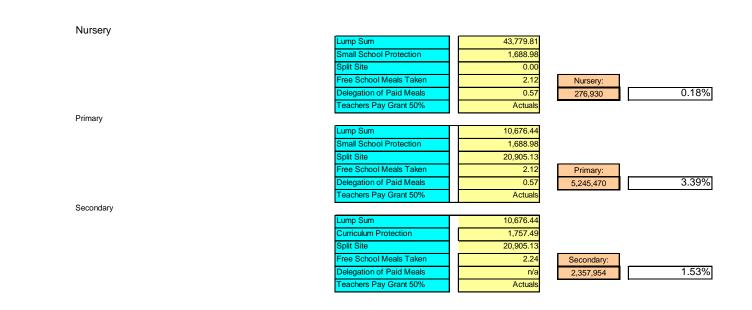




#### Method and worked example(s) where appropriate:

Available budget for floor area is allocated on actual internal floor area. National Non Domestic Rate allocations are based on actuals. Capital Management support is one-off sum available to eligible schools undertaking capital programmes exceeding £1.5M

#### School-Specific Factors (including pupil led) (25)



Method and worked example(s) where appropriate:	
Nursery Schools receive equal lump sums. Primary and Secondary schools receive an allocation on the b points for planned size ranges. Small schools allocations are made to nursery schools where the roll falls b pupils.	
Primary schools receive an allocation when their roll (excluding Nursery roll) falls below 190 pupils, a ceilin £40,000 applies.	g of
Secondary Schools receive Curriculum Protection where their roll (excluding Sixth form pupils) falls below ceiling of £75,000 applies.	570, a
Split site allocations are determined on the bases of points by derived by ranges of distance and major roa between sites.	ads
The Free School Meal Take up allocation is determined by mulitpliying the number of of meals taken on Pl day by 190 by the unit value.	LASC
Primary Schools receive an allocation for paid school meals subsidy using the January PLASC.	
Fifty percent of the Teachers Pay Grant is allocated as a percentage of actual payments for for 2005/06.	
Federated schools will receive management support for the first two years of the school becoming federate	ed.

84

#### **BUDGET ADJUSTMENTS (26)**

TRANSITIONAL PROVISION (27)

Nursery:
0
Primary:
0
Secondary:
0

Method and worked example(s) where appropriate:

ABATEMENT OF Secondary (11-16) FUNDING arising from operation of the LA's formula (28)



Method and worked example(s) where appropriate:

n/a

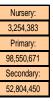
MINIMUM FUNDING GUARANTEE (29)

Nursery:
0
Primary:
178,278
Secondary:

Method and worked example(s) where appropriate:

Some schools receive an additional top-up allocation in order to meet the Minimum Funding Guarantee level of funding.

TOTAL FUNDS AVAILABLE TO MAINSTREAM SCHOOLS (30)



Method and worked example(s) where appropriate:

#### SPECIAL SCHOOLS (31)

PLACE-LED FUNDING (32)

Band 1	18,526.08
Band 2	13,379.95
Band 3	10,292.27
Band 4	5,146.13



Method and worked example(s) where appropriate:

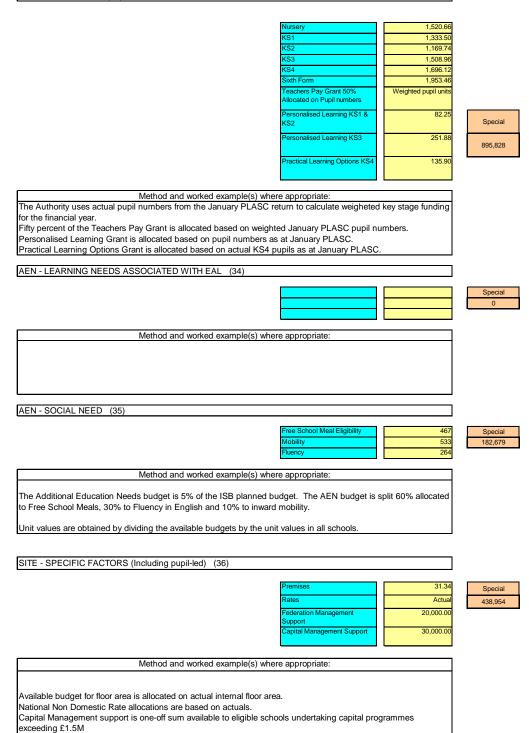
Places in one or more bands are allocated based on approved designation and are allocated to each school as follows:

**Band 1:** Pupils with severe cognitive delay, diagnosed with autistic spectrum disorders and other complex disabilities, profound and multiple learning difficulties, medical needs, rare chromosome syndromes and physical sensory needs.

Band 2: Pupils have a severe cognitive delay, are profoundly deaf, educationally blind or have profound sensory impairment

Band 3: Pupils with social and communication needs, including a diagnosis of autism, with a combination of special educational needs such as; hearing impairment, visual impairment and speech and language difficulty. Band 4: Identifies pupils suitable for Outreach Services. Pupils working a key stage below age related expectations who may have; speech and language difficulty, hearing or visual impairments, social and communication difficulty, specific learning difficulty needs.

PUPIL-LED FUNDING (33)



86

SCHOOL - SPECIFIC FACTORS (Including pupil-led) (3	SCHOOL	- SPECIFIC	FACTORS	(Including	pupil-led)	(37)
--	--------	------------	---------	------------	------------	------

Lump Sum	32,608.73	
Split Site	20,905.13	
Primary Free School Meals Taken	2.12	Special
Secondary Free School Meals Taken	2.24	482,323
Teachers Pay Grant 50% Allocated on Actual	Actuals	

	Method and worked example(s) where appropriate:
Special schools rece	ive an allocation on the basis of points for planned size range.
Split site allocations	are determined on the bases of points by derived by ranges of distance and major roads
between sites.	
The Free School Me	al Take up allocation is determined by mulitpliying the number of of meals taken on PLASC
day by 190 by the ur	it value.
Fifty percent of the T	eachers Pay Grant is allocated as a percentage of actual payments for for 2005/06.

BUDGET ADJUSTMENTS e.g transitional provision	(38)	Special
		0

Method and worked example(s) where appropriate:

MINIMUM FUNDING GUARANTEE (39)

MINIMUM FUNDING GUARANTEE (39)	Special
	 0
Mathematical and unstand automatical subsets and an environmental	
Method and worked example(s) where appropriate:	
TOTAL FUNDS AVAILABLE TO SPECIAL SCHOOLS (40)	Special
	 9,228,557
TOTAL FUNDS AVAILABLE TO ALL SCHOOLS (41)	All Schools



# Fair Funding The Resource Allocation Formula for Nursery, Primary, Secondary and Special Schools 2009/10 to 2010/11

### FOREWORD

This booklet sets out the formula funding allocations for each nursery, primary, secondary and special school for the financial year 2009/10 to 2010/11. It also sets out how the total available for distribution was determined from the 2007/08 base, and how the increase has been distributed through the various formula factors.

#### SCHOOL FUNDING ARRANGEMENTS 2006-2008

On 12<sup>th</sup> November 2007 the new funding arrangements for schools applicable from April 2008 was announced by Jim Knight, the Minister of State for Schools and 14-19 Learning. These new arrangements build on the DCSF's vision for schools with the following key features: a continuation of the spend plus methodology for DSG distribution; a Minimum Funding Guarantee (MFG) dependent on average cost pressures, but with efficiency taken into account; further measures to broaden the membership of schools forums, particularly from early years and 14-19 stakeholders; a staged approach to the reform of early years funding; and additional funding for diplomas to be provided through a specific formula grant, with local discretion on how this funding is used to pay for provision.

The overall level of schools funding will increase by 4.3% in 2008/09, 4.7% in 2009/10 and 5.3% in 2010/11. This includes funding for key priorities as outlined by the DCSF: the personalisation of teaching and learning, support for all pupils to make good progress, the extension of the early years offer to parents, and extended children's services provided from schools.

From 2008, schools will receive budgets for the three years 2008/09 to 2010/11. School budgets on an academic year basis will not be introduced.

The Minimum Funding Guarantee for nursery, primary, secondary and special schools will operate in 2008/09. The calculation of the minimum funding guarantee will be consistent from 2008/09 to 2010/11 as follows:

Sector	2009-10
Nursery and Primary Schools	2.1%
Secondary Schools (excluding six	kth 2.1%
forms)	
Special Schools	2.1%

The purpose of these arrangements is to guarantee the delivery of the government's commitment to increase spending on schools in every local authority area, to provide schools with the tools to take a strategic approach to their financial planning, to reduce bureaucracy, to ensure stability and to enable schools to focus on raising standards for all pupils.

Finally, I would like to thank all Headteachers who have contributed to the funding process for the new financial year. This includes the School Revenue Funding Working Group, Lambeth Schools Forum and other Headteachers who have contributed individually.

# Phyllis Dunipace Executive Director of Children and Young Peoples' Service

# CONTENTS

- 1. Introduction and context
- 2. General Description
- 3. Minimum Funding Guarantee
- 4. Single Pupil Count
- 5. Planned Places
- 6. Teachers Pay Grant
- 7. Personalised Learning
- 8. Practical Learning Options
- 9. Premises
- 10. School Meals Delegated Budget 10.1 Primary Schools 10.2 Special Schools
  - 10.3 Secondary Schools
- 11. Free School Meals Take up
- 12. Adult Meals
- Additional Educational Needs Register
   13.2 Free School Meals Eligibility
   13.3 Fluency in English
   13.4 Mobility
- 14. SEN Code of Practice School Action Plus, Statutory Assessment and Statement
- 15. National Non Domestic Rates (NNDR)
- 16. Lump Sums
- 17. Capital Management Support
- 18. Small Schools Protection (Primary)
- 19. Curriculum Protection (Secondary)
- 20. Split Sites
- 21. New or significantly reorganised schools and school closures
- 22. Contingency
- 23. Maternity

#### January PLASC 24.

Appendix 1 Bands of Learning Difficulty

# 1. INTRODUCTION AND CONTEXT

- 1.1 This document sets out the funding formula arrangements for Nursery, Primary, Secondary and Special schools. It should be read in conjunction with the revised Authority's Section 48 Scheme for Financing Schools, which will be available for reference at each school, at the Authority's offices and on the Lambeth website.
- 1.2 These funding formula arrangements build on the DCSF vision for schools as set out in the Five Year Strategy for Children and Learners and include:

# • The ring-fenced Dedicated Schools Grant (DSG):

This grant will be given by the DCSF to each local authority. The DSG is the Schools Budget which is divided into the Individual Schools Budget (ISB) and the Centrally Retained Items (CRI). The ISB covers expenditure on direct educational provision for pupils and is distributed to all maintained schools in the Borough via the funding formula. The CRI covers expenditure not spent by maintained schools – for example, spending on non-maintained special schools.

# • Multi year budgets for schools:

From April 2008, schools will receive three year budgets for the financial years 2008/09 to 2010/11. Schools will receive multi year budgets, enabling them to plan further ahead, to take better long term decisions, to use their budgets more efficiently and strategically over a three year period.

# • Standards Fund Grant and Specific Grants:

A list of the grants is available on the TeacherNet website. Some grants will remain separate because they are targeted at particular schools, or time-limited.

1.3 The MFG per pupil for all schools will operate over 2008/09 to 2010/11 taking into account the average cost pressures facing schools in those years but with efficiency taken into account. The calculation of the MFG has been amended from previous years. The MFG for 2009/10 has been set as follows:

Sector	2009-10
Nursery and Primary Schools	2.1%
Secondary Schools (excluding sixth	2.1%
forms)	
Special Schools	2.1%

These increases will be delivered through the Individual Schools Budget (ISB). In 2009/10 the Age Weighted Pupil Unit Funding for all sectors has been increased by a minimum of 2.4%. Unit values for small schools, split site, curriculum protection, lump sum, and floor area have been inflated by 3% from 2008/09 values. The ceiling for Small Schools was held static at £40k and the ceiling for Curriculum Protection held constant at £75k. The funding for secondary school with sixth form pupils is in accordance with the Learning Skills Council (LSC) allocation as notified to both schools and the LA.

Teachers Pay Grant, Personalised Learning (including extended opportunities outside the school day at Key Stage 2 and 3) and Practical Learning Options at KS4 are included in the DSG for distribution through the funding formula.

Schools will also receive an increase in the per pupil amount of Standards Fund, Schools Standards Grant and funding from the Learning Skills Council (LSC) (where applicable) in line or in addition to the minimum guarantee.

Funding for Additional Educational Needs has once again been maintained at 5% of the total funding available and now includes the nursery sector.

- 1.4 The arrangement for the funding of maintained schools is set out in the School Standards and Framework Act 1998 (SSFA) Chapter IV as amended by the Education Act 2005 and all relevant regulations. All Local Authorities (LAs) are required to determine school budget shares to be allocated to schools each financial year by a resource allocation formula which must be developed following consultation with all governing bodies and headteachers. The formula used must be objective, measurable and predictable in effect, clearly expressed and simple to understand. Budget shares must be determined in advance of the financial year to which they apply.
- 1.5 The Fair Funding Resource Allocation Formula for Lambeth schools (nursery, primary, secondary and special) for 2009/10 has been developed throughout the year in consultation with the Schools Forum (SF), the School Revenue Funding Working Group (SRFWG) and in a consultation exercise with governing bodies and Headteachers during December 2008 January 2009. To further inform the 2009/10 funding review process, two twilight briefing sessions were held for Headteachers and Chairs of Governors. The formula will be used to determine the budget shares of all primary, secondary and special schools from 1 April 2009. The formula will continue to be reviewed annually in consultation with the Schools Forum and all schools will be consulted prior to any changes in 2010/09.

Pupil Referral Units are not classified as schools and therefore are also outside the scope of the Formula and Scheme. They are directly funded by Children & Young Peoples' Service.

#### 2. GENERAL DESCRIPTION

- 2.1 The resource allocation formula is a method of dividing the available budget between schools by means of agreed rules and criteria, which are applied to relevant and objective factors. The overall sum is known as the Individual Schools Budget (ISB) and is broken down across a number of different allocation factors, each of which has its own specific allocation basis.
- 2.2 The DCSF prescribes that 75% of the amount delegated to schools by the Individual Schools Budget (ISB) be distributed through the pupil related factors. However, this authority has delegated 90% of funds via the pupil related factors in 2009/10.

The pupil-related factors applicable in calculating the percentage are:

- A Pupil/Place Element for nursery schools. (The place related factor is based on the maximum capacity of places for pupils at the school).
- The Age Weighted Pupil Unit (AWPU) which is age weighted at the various key stages for primary, secondary and special schools.
- The number of planned places for special schools.
- Additional educational needs and special educational needs.
- Earmarked formula funding allocated per pupil.

In addition to pupil-related and place-related funding, the SSFA as amended defined Regulations prescribe other factors that Authorities may include in a resource allocation formula. They must not make use of any factors other than those prescribed.

- 2.3 Schools receive funding via allocations under various formula headings (e.g. Additional Education Needs or Lump Sum). These separate allocations are added together to form the school's Budget Share. Generally, funds under each heading are allocated in accordance with a school's position relative to other schools. So, for example, a school which has 5% of the total Key Stage 2 pupils in the overall system will receive 5% of the funding allocated in relation to Key Stage 2 pupils. The usual mechanism for this is to calculate a 'unit value' (cash amount per pupil) under each formula factor by dividing the overall budget for the factor by the overall number of units (pupils). Each school's allocation is then determined by multiplying the overall unit value by the number of units at the school.
- 2.4 Unit values may change from year to year as a result of variations in either the budget or the number of relevant units to be funded. However, the formula is capable of maintaining the relative levels of funding for the constituent elements of some factors even where actual cash values may change. So, for example, in the absence of any policy changes the funding for pupils at Key Stage 1 relative to those at Key Stage 2 will be held constant through any change in budgets or pupil numbers. This is done by applying a 'weighting' to unit values to calculate allocations.
- 2.5 In a small number of cases (for example, NNDR rates) the Regulations permit the Authority to allocate funds on the basis of the actual or estimated costs falling on individual schools.
- 2.6 Data for the formula calculations are collected each year, partly through the DCSF PLASC data census each January and partly through other special returns. As each allocation can only be finally derived once complete data is available it is essential that all schools co-operate to ensure that deadlines for submission of data are met. Otherwise the calculation and issuing of budget shares is unavoidably delayed.
- 2.7 The remainder of this document sets out in detail the different factors in the formula and the way in which allocations are calculated under each factor. It also makes provision for contingency payments in exceptional circumstances.

#### 3. MINIMUM FUNDING GUARANTEE (MFG)

3.1 The MFG has been calculated for the nursery, primary, secondary and special sectors in accordance with DCSF guidance and as per the DCSF minimum funding guarantee exemplifier, which can be found at on the Teachernet website: <u>http://www.teachernet.gov.uk/docbank/index.cfm?id=12226</u>

# 4. SINGLE PUPIL COUNT FOR ALL SECTORS

4.1 Pupil numbers are determined on the basis of the returns made by schools for the purposes of the annual DCSF PLASC/SLASC data census each January. As part of the funding arrangements all local authorities have to use a single pupil count based on the return for the January immediately preceding the financial year for budget share calculations.

The budget share calculation for 2009/10 will therefore be based on the January 2009 pupil count. Pupils attending nursery classes and nursery schools for only one session each day are counted as 0.5 full time equivalent (FTE).

4.2 For resource allocation purposes, pupil numbers are grouped under the appropriate National Curriculum Key Stage (where applicable) and the relativities between the funding levels for each group are as follows:

Resourced Group	Weighting
Nursery classes	1.30
Key Stage 1	1.14
Key Stage 2	1.00
Key Stage 3	1.29
Key Stage 4	1.45
Special Sixth Form	1.67

4.3 Where pupils are placed for teaching purposes in a group other than the one in which pupils of their chronological age would normally be found, they are resourced at the level that applies to the teaching group. So, for example, a pupil transferring early to secondary school is funded at the Key Stage 3 level, whereas a 16-year old repeating a GCSE course by 'infilling' Year 11 classes, or who is one year behind his/her age group due to particular circumstances relevant to that pupil is resourced at Key Stage 4.

#### 5. PLANNED PLACES

- 5.1 Planned places are the mechanism by which schools receive funding they require to enable them to discharge their duties. Planned places for 2009/10 at each Special school have been determined on the following basis.
  - The planned place of a special school has been linked to its **current** approved designation to ensure that schools admit pupils they are approved to admit (unless there are other relevant circumstances that have been agreed with the LA). Subsequently, each special school has received funding based on its banding allocation and its approved designation.
  - The actual number of planned places has been determined based upon the number of pupils on roll, known planned referral dates (e.g. 11+ transfer analysis of Section S322's) etc.
  - The Band weightings as illustrated below have been used in the funding formula to reflect the requirements in DES Circular 11/90 on the staffing ratios appropriate to support various learning difficulties. A description of the Bands of Learning Difficulty is given in Appendix 1.

Band	Weighting
Band 1	1.80
Band 2	1.30
Band 3	1.00
Band :Outreach	0.50

- Statutory outreach in support of pupils in mainstream schools is included as band 4 in the formula at a weighting of 0.5.
- Nursery schools receive "Nursery PPE Outreach" as an additional factor in their delegated budget. The funding for this factor is derived from the special schools PPE. This funding will enable nursery schools to support pupils with SEN during the transitional phase from nursery to primary school. This funding continues to promote the Authority's policy of early intervention and social inclusion in schools.
- 5.2 Special units attached to mainstream schools to provide for specific special educational needs (e.g. for pupils with autistic difficulties), or as specially designated resourced centre to support particular needs have been funded on the same basis as special schools in relation to the following factors:
  - the relevant value of the weighted bands for planned places and
  - special schools age weighted pupil funding for pupils.

# 6. TEACHERS PAY GRANT

- 6.1 From 2006/07 the teachers' pay grant has been included in each local authority's baseline for calculating the Dedicated Schools Grant (DSG) for distribution through the funding formula. In determining the amount of teachers pay grant to be transferred to the DSG, the DCSF has removed an element that relates to post-16 provision which has been transferred to the Learning Skills Council (LSC). The authority has retained £158,039 of this grant in 2009/10 for the Pupil Referral Units.
- 6.2 The DCSF concluded that local authorities can determine the approach of distributing this grant that best suits their needs in consultation with their Schools Forum. Following consultation with the Schools Forum and schools it was agreed that this grant would be distributed on the following basis:
  - 50% based on actual costs. The basis of the 50% actual costs allocation was calculated as the % of school actual costs based on payments through the cash summary relating to 2005/06 and
  - 50% based on roll numbers based on current January PLASC returns.

# 7. PERSONALISED LEARNING

7.1 In November 2005, the DCSF announced its priorities for personalised learning by earmarking additional funding within the DSG at KS2 and KS3.

For 2009/10 Lambeth has allocated £1,244,564 for KS2 and £1,234,978 for KS3 for personalised learning, which will be included in the overall DSG settlement.

Following consultation with schools and the schools forum it was agreed that this funding would be distributed through the formula on the following basis for 2008-11:

- KS2 is distributed through the current January PLASC for pupils aged 5 10 years.
- KS3 is distributed through the current January PLASC for pupils aged 11 13 years.

# 8. PRACTICAL LEARNING OPTIONS

- 8.1 In 2006 the DCSF also announced its intention to provide funding through the DSG for more practical learning options for pupils at Key Stage 4 to maintain their engagement for learning. The DCSF distributed this funding to all local authorities on the basis of pupil number aged 11-15. The funding for 2009/10 is £390,682.
- 8.2 Following consultation with schools and the schools forum it was agreed that this funding would be distributed through the formula on the following basis for 2008/09 to 2010/11:
  - Based on KS4 pupil numbers as at current January PLASC data.

# 9. PREMISES

- 9.1 Premises' funding for the nursery, primary, secondary and special schools sector (excluding Children Centres) has been allocated on the following basis:
  - Allocated on floor area. Floor areas are the same as those used in the relevant cleaning contracts, adjusted as necessary for any subsequent increases or decreases in accommodation. Any adjustments to floor area taken as at the budget setting date and no in year adjustments are made for increases or decreases to the floor area.
  - Special schools that have hydrotherapy pools receive a supplement of 1000 m<sup>2</sup> to their basic floor area in calculating their area-related funding under Section 7.1 above.

School Sector	Unit Cost for Floor Area 2009/10
Nursery/Primary	£8.13
Secondary	£9.92
Special	£29.29

• Schools have delegated responsibility for ensuring that they have insurance cover for buildings and contents which is as least as good as that which would be arranged by the LA.

#### 10. SCHOOL MEALS DELEGATED BUDGET

### 10.1 **Primary Schools**

The budget for Foundation schools and those schools that opt to receive a delegated annual budget is based upon the actual take up of free and paid meals as at the DCSF PLASC data census count date in January.

The sum delegated for free meals is equivalent to the unit cost of meals provided under the Authority's meals contract. The unit cost for 2009/10 is £2.12.

The sum delegated for paid meals is equivalent to the net subsidy. The subsidy is the difference between the unit cost and the selling price. The selling price for a primary meal charged by the Authority in 2009/10 is to be £1.55. The net subsidy is 57p.

#### 10.2 Special Schools

The budget for Foundation schools and those schools that opt to receive a delegated annual budget is based upon the actual take up of free and paid meals as at the DCSF PLASC data census count date in January.

The formula funding for special schools in relation to free school meals reflects the all age provision in special schools. Therefore the sum delegated for primary and secondary free meals is equivalent to the unit cost of meals provided under the Authority's meals contract. The unit cost for 2009/10 for a primary free meal is £2.12 and a secondary free meal is £2.24.

#### 10.3 Secondary Schools

The budget delegated to secondary schools in 2008/09 to 2010/11 is based upon the actual take up of free and paid meals as at the DCSF PLASC data census count date in January.

The sum delegated for free meals is equivalent to the unit cost of meals provided under the Authority's meals contract. The unit cost for 2009/10 is £2.24.

There is no additional funding in respect of paid meals as this service is not subject to an LA subsidy.

#### 11. FREE SCHOOL MEALS – TAKE UP

11.1 Those schools that do not receive an annual delegated budget receive an allocation based on the number of take up of free school meals as reported on the DCSF PLASC/SLASC data census count date in January. The unit value each year is determined in accordance with the unit cost of meals provided under the Authority's meals contract. Under the Authority's meals contract the sum

recovered from schools will be equal to the sum delegated and recovered in full. The current arrangements for the administration of free school meals and the procedure for the recovery of the delegated sum will continue for 2008/09 to 2010/11.

### 12. ADULT MEALS

- 12.1 The cost of adult free meals is the responsibility of schools and funding for this item is included in the Age Weighted Pupils Unit (AWPU) of the formula.
- 12.2 As a general principle school staff are provided with a free meal when undertaking duties during the lunch period. These meals are provided at the discretion of the Headteacher. Some staff, such as Nursery Nurses, may be provided with free meals as a condition of contract.

# 13. ADDITIONAL EDUCATIONAL NEEDS (AEN) REGISTER

13.1 The Additional Educational Needs Register consists of the three indicators shown below and is funded at 5% of the ISB. This 5% is distributed via the formula to the three indicators within the register (as detailed below) on the following percentage basis as agreed with the SF and SRFWG:

Free School Meals – Eligibility	60%
Fluency in English	30%
Inward Mobility	10%

# 13.2 Free School Meals – Eligibility

Schools receive funding in relation to the number of pupils eligible for free school meals, as reported on DCSF PLASC data census count date in January. Free school meals are used nationally as a 'proxy' measure to distribute resources to address social and educational deprivation. The per school allocation is also intended to support pupils identified as being at Stages 1 and 2 of the Code of Practice of Special Needs. The unit value is determined each year in accordance with the available budget and the number of qualifying pupils.

# 13.3 Fluency in English

In 2009/10, schools will receive an allocation related to the number of pupils not fully fluent in English (Stages 1 - 3), as recorded in the Authority's annual Pupil Survey for 2008 (subject to any agreed moderation or updating). In January 2008 Schools were consulted on the distribution the AEN element based on Fluency (EAL) where issues were raised on quality of the data and fluency assessment of pupils. Subsequently proposals were made for an equal weighting factor to be applied to all 3 Fluency stages and the proposals were ratified by the Schools Forum. Therefore the cash values allocated for pupils at each of the three stages in the attainment of English will be equal.

The relative funding levels for each Stage for 2008/09 to 2010/11 have equal weighting factor applied as follows:

Stage	Weighting
Stage 1	1.0
Stage 2	1.0
Stage 3	1.0

# 13.4 Mobility

Schools receive an allocation related to the numbers of inwardly mobile pupils who joined the school other than at the start of the school year. Data used is per information submitted by schools to the Research and Information Unit for the previous academic year. For the 2009/10 budget Inward Mobility data for the 2008/09 academic year has been utilised. The unit value is determined each year in accordance with the available budget and the number of qualifying pupils.

# 14. SEN CODE OF PRACTICE – STATEMENTS BUDGET AND DIRECT AND PROXY INDICATORS FOR NON STATEMENTED BUDGET

The nursery, primary and secondary sectors receive funds, which reflect the different needs within each sector.

Funding to meet the needs of mainstream pupils with special educational needs (i.e. under Statutory Assessment or holding a signed Statement of SEN) will be given to schools in 2 ways: through delegated funding (direct to schools through their ISB) and devolved funding (through payments to schools by the LA).

The total available budget for SEN delegation will be split between the primary and secondary sectors to reflect the different needs within each sector as follows:

- 68.5% of the budget distributed to the primary sector
- 31.5% of the budget distributed to the secondary sector.

The SEN Budget for each sector is applied to fund the statements and the remaining budget funds the SEN Non Statemented Budget.

#### 14.1.1 Delegated funding for SEN statements:

#### Delegated funding for <u>nursery</u> and <u>primary</u> school statements:

Funding to meet the needs of nursery and primary pupils with statements of SEN will be delegated to primary schools through the Fair Funding Formula based on:

•	Statements at PLASC	Calculated	at	15	hours	per
		statement				

# Delegated funding for <u>secondary</u> school statements:

In 2009/10 the earmarked SEN Statemented budget has then allocated as follows:

•	SEN ( <b>with</b> 'Emotional Behavioural Difficulties') Statement (stage 5)	26.5% of the secondary delegated budget
•	SEN – (without 'Emotional	73.5% of the secondary
	Behavioural Difficulties')	delegated budget
	Statement (stage 5)	

# 14.1.2 Non Statemented SEN funding:

In January 2007, Schools were consulted on the distribution of non-statemented SEN using proxy factors and the proposals were ratified by the Schools Forum. Accordingly the subsequent budgets shall be formulated using prior attainment and free school meals to fund non-statemented SEN.

In order to minimize undue turbulence, the change will be phased in over 3 years. Consequently in 2007-08 only 25% of the loss or gain was be passed on to schools, rising to 50% in 2008-09 and thereafter to 100% in 2009-10. Nursery Schools, who were consulted separately, opted to move 100% to a new non statemented budget allocation in 2007/08. In 2009/10 a schools allocation is therefore 100% of the proxy indicators allocation.

#### Nurseries Non Statemented Budget Allocation:

Nursery schools notional SEN Budget Allocation is divided between all Nursery Schools so they receive equal allocations.

#### Primary Non Statemented Budget Allocation

#### Proxy (Indirect) Indicators:

The overall non statemented budget allocation is divided as per the table below. The budget pots (50:50) are then divided by the unit values or total number of pupils in that category to obtain a unit value.

The prior attainment units are number of pupils not reaching KS1 level 2 in each of writing, reading, or maths in the previous years' PLASC year 3, 4 and 5 cohorts. For 2009/10 PLASC 2008 data is utilised. The number of pupils "not achieving" includes; pupils who took the tests and did not achieve the level; pupils who did not take the test due to absence and pupils who were not in the education system when the tests took place. Pupils are counted as having achieved if they have attained Level 2 at Key Stage 1, including those attaining Level 2c.

Prior Attainment	50% of the primary delegated budget
Free School Meal Eligibility	50% of the primary delegated budget

#### Secondary Non Statemented Budget Allocation

#### Proxy (Indirect) Indicators:

The overall non statemented budget allocation is divided as per the below table. The budget pots (50:50) are then divided by the unit values or total number of pupils in that category to obtain a unit value.

The prior attainment units are number of pupils not achieving KS2 Level 4 in each of English, Maths and Science in the previous years' PLASC Year 7, 8 & 9 cohorts. For 2009/10 PLASC 2008 data is utilised.

The number of pupils "not achieving" includes; pupils who took the tests and did not achieve the level; pupils who did not take the test due to absence and pupils who were not in the education system when the tests took place. Pupils are counted as having achieved if they have attained Level 4 at Key Stage 2.

	50% of the primary delegated budget
Free School Meal Eligibility	50% of the primary delegated budget

#### 14.2 Devolved Funding

Lambeth CYPS will retain an element of resources to provide schools with funding for support written into Statements of SEN where:

- The statement is for Lambeth resident pupils whose prime need has been classed as a "low incident need".
- The statement is the financial responsibility of another Local Authority and the allocated resources exceed the "high incident need" threshold.

In both cases, it is expected that resources delegated to mainstream schools will provide up to 15 hours cash equivalent LSA per statement i.e. high incident. Schools may choose to provide over or under this level, as they feel appropriate to meet the needs of the child.

#### 15. NATIONAL NON-DOMESTIC RATES (NNDR)

15.1 Schools receive an allocation related to their estimated liability for NNDR. The NNDR allocation is calculated by multiplying the rateable value of the school property by the appropriate years 'multiplier' as supplied by Revenue Services (Revenue Services are responsible for Business Rates and Council Tax). This is the same calculation used to calculate the actual rate demand value. The amounts allocated will not subsequently be adjusted in the light of actual rate demands unless there have been material errors of fact or calculation (material

being defined as a difference greater that 2% between the estimate and the actual).

# 16. LUMP SUMS

16.1 Nursery, primary, secondary and special schools receive a lump sum allocation as a 'core' element of funding. Since fixed costs are a proportionately greater burden on the budget of a small school, those in the lower size ranges receive a higher lump sum than larger schools. Allocations are determined on the basis of points score related to *planned size* (excluding nursery classes and sixth form pupils), as follows:

School type	Roll range	Score
Primary schools	Below 350	2 points
Primary schools	350 or more	1 point
Secondary schools	Below 520	3 points
Secondary schools	520 to 679	2 points
Secondary schools	680 or more	1 point
Special schools	Below 50 places	3 points
Special schools	50 to 99 places	2 points
Special schools	100 or more	1 Point
	places	

- 16.2 Nursery Schools allocation for lump sum is equal between schools. Therefore the total available nursery lump sum budget is divided by the total number of nursery schools.
- 16.3 Primary Schools with attached Special Units continue to receive one additional lump sum point. Unit values are inflated in line with the available budget and the number of points scored.

#### **17 MANAGEMENT SUPPORT**

- 17.1 There will be a financial management support sum of money available to eligible schools undergoing major capital projects exceeding £1.5 million. This is intended to contribute to the increased senior management staff costs incurred by schools during the project.
- 17.2 This is payable as a single "one-off" payment and is included in the eligible schools budget share allocation. However, the Capital Management Support funding is excluded from the Minimum Funding Guarantee calculation.
- 17.3 Federated schools will receive a payment of £20,000 to support management for the first two years of the school becoming federated.

# **18 SMALL SCHOOLS PROTECTION (NURSERY PRIMARY)**

- 18.1 The funds allocated through the main formula elements are intended to provide for schools in the normal planned size range of one to three forms of entry. However, schools which fall significantly below this size range are likely to have difficulty in sustaining the full curriculum without additional financial support. Primary schools whose roll (excluding nursery classes) is below 190 pupils receive a supplementary allocation related to the difference between their roll total and 190. In the nursery sector this is less than 60 pupils.
- 18.2 Support in the primary sector is limited to a maximum of £40,000 per school

# **19.CURRICULUM PROTECTION (SECONDARY)**

- 19.1 The funds allocated through the main formula elements are intended to provide for schools in the normal planned size range of four to six forms of entry. However, schools that fall significantly below this size range are likely to have difficulty in sustaining the full curriculum without additional financial support. Secondary schools whose roll (excluding sixth form) is below 570 pupils receive a supplementary allocation related to the difference between their roll total and 570.
- 19.2 Support is limited to a maximum of £75,000 per school.

# 20. SPLIT SITES

- 20.1 Schools whose accommodation is on two or more sites separated by a main road and necessitating movement between sites of staff and/or pupils during the school day receive a supplementary allocation related to a points score.
- 20.2 Federated schools will not be eligible to receive funding individually for each participating school but jointly on the basis of 1 point between two schools, 2 points between three schools. Only the supported federated school will receive the allocation as part of their budget share. Federated schools will be eligible for split-site funding for the duration of the federation. Funding will be provided on a flat rate basis of one point regardless of distance between the two sites.
- 20.3 Points scores for 2009/10 are as follows:

Primary school	
on two sites less than 1/4 mile	1 point
apart	
Primary school	
on two sites more than 1/4 mile	3 points
apart	
Secondary school	
on two sites less than 1/4 mile	3 points
apart	
Secondary school	
on two sites more than 1/4 mile	5 points
apart	
Federation between two schools	1 point
Federation between three schools	2 point

# 21.NEW OR SIGNIFICANTLY REORGANISED SCHOOLS AND SCHOOL CLOSURES

- 21.1 When a new or significantly reorganised school is opened, pupil numbers for the first two full financial years of operation will be based on an estimate by the Authority in consultation with the school, rather than on actual DCSF PLASC data census totals. The budget shares for these years will not be redetermined downwards if actual numbers do not match the estimate.
- 21.2 Where a school phases in new cohorts, each new cohort will be funded on planned places until PLASC data is available
- 21.3 Schools have been funded on the basis of those open at 1 April 2009. Where a school closes during the financial year, the budget share will be reduced pro rata to the number of months of operation. Details will be provided directly to the schools concerned

#### 22. CONTINGENCY

- 22.1 The Authority may make a supplementary payment in respect of expenditure at a school if, in the opinion of the Executive Director of Children & Young Peoples' Service, it is expenditure without which the education of pupils at the school would be seriously impaired and which because of both its size and unexpectedness it would not be reasonable to expect the governing body to meet from the school's budget share.
- 22.2 On precedent, additional payments in relation to pupil adjustments will be made from Contingency budget. The calculation method, in making pupil adjustment payments to schools, is based on AWPU only amounts and does not include funding for other formula factors such as SEN and Premises

# 23. MATERNITY

- 23.1 Maternity provision in 2008/09 to 2010/11 will be subsided from the DSG.
- 23.2 Maternity claims will continue to be processed by Human Resources and Schools Finance. Schools are required to submit claims by the end of January. In the event that the maternity budget is over subscribed then all claims will be paid on a pro-rata basis. Schools will have to plan to meet any shortfall for maternity payments from within their delegated budget.

#### 24. JANUARY PLASC

24.1 Schools are required to give access to any and all records in relation to school resourcing including January PLASC for verification as requested by the Authority.

# BANDS OF LEARNING DIFFICULTY

#### Band 1

- Pupils with intensive complex needs.
- Pupils with severe cognitive delay.
- Pupils with profound and multiple learning difficulties.
- Pupils with medical needs such as epilepsy, gastrostomy, trachiostemy, rare chromosome syndromes and physical sensory needs.
- Pupils diagnosed with autistic spectrum disorders and other complex disabilities.

#### Band 2

Pupils have a combination of needs within the categories below:

- Non ambulant young people with complex needs
- Pupils with no communication skills
- Pupils who have one or more profound sensory impairments; profoundly deaf or educationally blind
- Pupils with SEBD resulting in physically challenging behaviour which prevents their access to the curriculum

#### Band 3

Pupils with a combination of special educational needs, which may include:

- a cognitive need
- those working a key stage below age related expectations
- speech and language
- hearing impairment
- visual impairment
- social and communication needs
- medical needs

#### Band 4

Outreach services will facilitate a young person attending a mainstream school, a special school, project or other setting for at least one session per week if appropriate. This promotes community inclusion

Pupils working a key stage below age related expectations who may have one of the following needs:

- speech and language needs
- social and communication
- hearing impairment
- visual impairment
- specific learning difficulty
- medical needs (e.g. Ducheyne)
- SEBD



# PART C

# Section 48 Scheme for Financing Schools 2009-2011

LAMBETH SCHOOLS FINANCE

# L.B.LAMBETH SCHEME FOR FINANCING SCHOOLS

# Foreword

Lambeth Council is committed to working in partnership with schools, parents, the community and other stakeholders to raise the standards of educational achievement. This scheme for the Financing of Schools contributes to the objective by setting out the framework for resourcing of schools and the Council. The scheme, and the associated Funding Formula, have been compiled in conjunction with school governors, headteachers and other interested parties and has been the subject of a consultation process. The scheme and formula are based on the following principles:

The Council recognises that each school is a self-managing organisation working within a policy framework set by the government and the Council. Our aim is to raise standards of achievement, not to control day to day management and activity within schools.

The Council takes into account the social and economic factors presented by the nature of Lambeth as an inner city borough with a multi-ethnic population in determining its approach to school improvement and the planning and resourcing of the education service.

The Council intends to concentrate on the following educational functions:

- Strategic management and planning of the service and the provision of school places.
- Supporting school improvement as exemplified in the Education Development Plan.
- Monitoring and evaluating the performance of schools.
- Intervening and supporting schools where schools are not meeting the educational needs of their pupils.
- Addressing issues of social exclusion.
- Providing opportunities for learning including pre school (under fives), youth service, supplementary schools and holiday activities.

The Council will deliver its core functions at a level that aims to achieve best value and to maximise resources available to schools.

Where appropriate the Council will seek to enable other agencies to provide services to schools. The Council will offer support services to schools where these can demonstrate that they add value and are delivered in a cost-effective manner.

# L.B.LAMBETH SCHEME FOR FINANCING SCHOOLS

# LIST OF CONTENTS

# 1. INTRODUCTION

- 1.1. The funding framework
- 1.2. The role of the scheme
- 1.3. Application of the scheme to the Authority and maintained schools
- 1.4. Publication of the scheme
- 1.5. Revision of the scheme
- 1.6. Delegation of powers to the headteacher
- 1.7. Maintenance of Schools

# 2. FINANCIAL CONTROLS

- 2.1 Application of financial controls to schools
  - 2.1.2 Provision of financial information and reports
  - 2.1.3 Payment of salaries
  - 2.1.4 Control of assets
  - 2.1.5 Accounting policies (including year-end procedures)
  - 2.1.6 Writing off of debts
- 2.2 Basis of accounting
- 2.3 Submission of budget plans
  - 2.3.1 Submission of Financial Forecasts
- 2.4 Best value
- 2.5 Virement
- 2.6 Audit: General
- 2.7 Separate external audits
- 2.8 Audit of voluntary and private funds
- 2.9 Register of business interests
- 2.10 Purchasing, tendering and contracting requirements
- 2.11 Application of contracts to schools
- 2.12 Central funds and earmarking
- 2.13 Spending for the purposes of the school
- 2.14 Capital spending from budget shares
- 2.15 Financial Management Standard

# 3. INSTALMENTS OF BUDGET SHARE; BANKING ARRANGEMENTS

- 3.1 Frequency of installments
- 3.2 Proportion of budget share payable at each installment
- 3.3 Interest claw back
  - 3.3.1 Interest on late budget share payments
- 3.4 Budget shares for closing schools
- 3.5 Bank and building society accounts
- 3.5.1 Restrictions on accounts
- 3.6 Borrowing by schools
- 3.7 Credit Cards
- 3.8 Other provisions

# 4. THE TREATMENT OF SURPLUSES AND DEFICIT BALANCES ARISING IN RELATION TO BUDGET SHARES

- 4.1 Right to carry forward surplus balances
- 4.2 Controls on surplus balances
- 4.3 Interest on surplus balances
- 4.4 Obligation to carry forward deficit balances
- 4.5 Planning for deficit balances
- 4.6 Charging of interest on deficit balances
- 4.7 Writing off deficits
- 4.8 Balances of closing and amalgamating schools
- 4.9 Licensed deficits
- 4.10 GM schools' balances

#### 5. INCOME

- 5.1 Income from lettings
- 5.2 Income from fees and charges
- 5.3 Income from fund raising activities
- 5.4 Income from the sale of assets
- 5.5 Administrative procedures for the collection of income
- 5.6 Purposes for which income may be used

# 6. THE CHARGING OF SCHOOL BUDGET SHARES

- 6.1 General provision
- 6.1.2 Charging of salaries at actual costs
- 6.2 Circumstances in which charges may be made
- 6.3 General Teaching Council

# 7. TAXATION

- 7.1 Value Added Tax
- 7.2 CITS
- 7.3 P11D

# 8. THE PROVISION OF SERVICES AND FACILITIES BY THE AUTHORITY

- 8.1 Provision of services from centrally retained budgets
- 8.2 Provision of services bought back from the Authority using delegated budgets 8.2.1 Packaging
- 8.3 Service level agreements
- 8.4 Teachers Pensions

# 9. PFI/PPP CLAUSES

9.1 PFI/PPP Regulations

#### **10. INSURANCE**

10.1 Insurance cover

#### **11. MISCELLANEOUS**

- 11.1 Right of access to information
- 11.2 Liability of governors
- 11.3 Governors expenses
- 11.4 Responsibility for legal costs
- 11.5 Health and Safety
- 11.6 Right of attendance for Chief Finance Officer
- 11.7 Delegation to new schools
- 11.8 Optional Delegated Funding
- 11.9 Special Educational Needs
- 11.10 Interest on Late Payments
- 11.11 'Whistle Blowing'
- 11.12 Child Protection
- 11.13 School Meals
- 11.14 Statutory Requirements

#### 12. GM AND GM SPECIAL SCHOOLS

12.1 Balances of schools which were formerly GM and GM Special Schools

# **13. RESPONSIBILITY FOR REPAIRS AND MAINTENANCE**

#### **14. COMMUNITY FACILITIES**

- 14.1 Introduction
- 14.2 Consultation with the Authority
- 14.3 Funding Agreements
- 14.4 Other prohibitions, restrictions and limitations
- 14.5 Supply of Financial Information
- 14.6 Audit
- 14.7 Treatment of Income
- 14.8 Health and Safety Matters
- 14.9 Insurance
- 14.10 Tax
- 14.11 Banking

- ANNEX A: RESPONSIBILITY FOR REPAIRS AND MAINTENANCE
- ANNEX B: PRINCIPLES OF BEST VALUE
- ANNEX C: PAYMENT TO SCHOOLS PURCHASING / NOT PURCHASING THE COUNCIL'S PAYROLL SERVICE
- ANNEX D: APPLICATION OF SCHEMES FOR FINANCING SCHOOLS TO THE COMMUNITY FACILITIES POWER
- ANNEX E: LIST OF SCHOOLS WHICH THE AUTHORITY WILL BE MAINTAINING

# L.B.LAMBETH SCHEME FOR FINANCING SCHOOLS

# **SECTION 1: INTRODUCTION**

#### 1.1 The Funding Framework Main Features

The funding framework which replaces Local Management of Schools is based on the legislative provisions in sections 45-53 of the School Standards and Framework Act 1998.

Under this legislation, local authorities determine for themselves the size of their Schools Budget and Local Authority Budget – although <u>at a minimum a local authority</u> <u>must appropriate all of its Dedicated Schools Grant to their Schools Budget</u>. The categories of expenditure which fall within the two budgets are prescribed under regulations made by the Secretary of State, but included within the two, taken together, is all expenditure, direct and indirect, on an authority's maintained schools except for capital and certain miscellaneous items. Local authorities may centrally retain funding in the Schools Budget for purposes defined in regulations made by the Secretary of State under s.45A of the Act. The amounts to be retained centrally are decided by the authority, subject to any limits or conditions <u>(including gaining the approval of their School Forum or the Secretary of State in certain instances) as</u> prescribed by the Secretary of State. The balance of the Schools Budget left after deduction of centrally retained funds is termed the Individual Schools Budget (ISB). Expenditure items in the local authority's budget must be retained centrally (although earmarked allocations may be made to schools).

Local authorities must distribute the ISB amongst their maintained schools using a formula which accords with regulations made by the Secretary of State, and enables the calculation of a budget share for each maintained school. This budget share is then delegated to the governing body of the school concerned, unless the school is a new school which has not yet received a delegated budget, or the right to a delegated budget has been suspended in accordance with s.51 of the Act. The financial controls within which delegation works are set out in a scheme made by the local authority in accordance with s.48 of the Act and approved by the Secretary of State. All revisions to the scheme must also be approved by the Secretary of State, who has power to modify schemes or impose one.

Subject to provisions of the scheme, governing bodies of schools may spend budget shares for the purposes of their school. They may also spend budget shares on any additional purposes prescribed by the Secretary of State in regulations made under s.50.

The Authority may suspend a school's right to a delegated budget if the provisions of the school financing scheme (or rules applied by the scheme) have been substantially or persistently breached, or if the budget share has not been managed satisfactorily. There is a right of appeal to the Secretary of State. A school's right to a delegated budget share may also be suspended for other reasons (s.17 of the SSAF Act 1998) but in that case there is no right of appeal.

The Authority is obliged to publish each year a statement setting out details of its planned Schools Budget and Local Authority Budget, showing the amounts to be centrally retained, the budget share for each school, the formula used to calculate those budget shares, and the detailed calculation for each school. After each financial

year the authority must publish a statement showing out-turn expenditure at both central level and for each school, and the balances held in respect of each school.

The detailed publication requirements for financial statements are set out in regulations, but each school must receive a copy of the scheme and any amendment, and each year's budget and out-turn statements so far as they relate to that school or central expenditure.

Regulations also require the authority to publish their scheme and any amendments to it in a manner they determine.

# 1.2 The Role of the Scheme

This scheme sets out the financial relationship between the Authority and the maintained schools that it funds. It contains requirements relating to financial management and associated issues, which are binding on both the Authority and on the schools.

# **1.2.1** Application of the Scheme to the Authority and Maintained Schools

This scheme applies to all community, nursery, voluntary, foundation, community special and foundation special schools in the area of the Authority. Annex E lists school maintained by The Authority.

Pupil Referral Units are not maintained schools within the meaning of S20 of the Act and are not covered by this scheme.

# 1.3 Publication of the Scheme

A copy of the scheme will be supplied to the governing body and the headteacher of each school covered by the scheme and will be placed on a publicly accessible website, and any approved revisions will be notified to each such school.

# 1.4 Revision of the Scheme

Any proposed revisions to the scheme will be the subject of consultation with all schools and will require approval by the Secretary of State.

# **1.5** Delegation of Powers to the Headteacher

Each Governing body is required to consider the extent to which it wishes to delegate its financial powers to the headteacher and to record its decision (and any revisions) in the minutes of the governing body. This should include the responsibilities of the headteacher and governing body in respect of the annual budget plan. However, the first formal budget plan of each financial year must be approved by the governing body or by a committee of the governing body. The Authority considers that it would be appropriate to review the level of delegation as part of the approval process for the annual budget.

# 1.6 Maintenance of Schools

The Authority is responsible for maintaining the schools covered by the scheme, and this includes the duty of defraying all the expenses of maintaining them (except in the case of a voluntary school where some of the expenses are, by statute, payable by the

governing body). Part of the way an authority maintains schools is through the funding system put in place under sections 45 to 53 of the Act<sup>1</sup>.

\_\_\_\_\_

<sup>&</sup>lt;sup>1</sup> The School Standards and Framework Act 1998.

# SECTION 2: FINANCIAL REQUIREMENTS: AUDIT

# 2.1.1 Application of Financial Controls to Schools

In managing their delegated budgets schools must abide by the Authority's requirements on financial controls and monitoring. Certain of these are directly referred to in this scheme while others are included in the School Financial Procedures Manual.

# 2.1.2 Provision of Financial Information and Reports

Schools are required to provide the Authority with details of expected and actual expenditure and income, in a form and at times determined by the Authority, consistent with ensuring that the local authority's role in ensuring proper use of public funds is achieved. Information will normally be required on a quarterly basis. However, if, in the view of the Authority, a school's financial position and/or its financial systems are weak, or the school is in its first year of operation, submission of information on a monthly basis may be required. The Executive Director, Children and Young People's Service or his/her nominated representative will inform such schools in writing of this requirement.

All schools may submit information for reimbursement of VAT on a monthly basis. (See Section 7).

# 2.1.3 Payment of Salaries

The procedures for these will vary according to the choices schools make about the buying back of the authority's payroll service. The procedures which, apply to the different choices made by schools are as follows:

- For schools that choose to purchase the Council's payroll service payments will be made monthly to employees on the 15<sup>th</sup> of each month (or on the last working day before the 15<sup>th</sup> where this falls either on a Saturday, Sunday or Public Holiday).
- For schools that purchase a payroll service from an external provider, or provide their own payroll service the arrangements are for schools to determine. The Authority will make transfers of funds on or before the 13<sup>th</sup> of each month.

# 2.1.4 Control of Assets

Each school must maintain an inventory of its moveable non-capital assets and setting out the basic authorisation procedures for disposal of assets.

The format of the required inventory and the basic authorisation procedures for disposal of assets worth £1,000 or more are as set out in the School Financial Procedures Manual.

# 2.1.5 Accounting Policies (including year-end procedures)

Schools must abide by procedures issued by the authority in relation to accounting policies and year-end procedures and as outlined in the School Financial Procedures Manual. Schools must comply with the accounting timetable. Circumstances,

which prevent a school from achieving this must be notified to the Authority in writing prior to the timetable deadline.

# 2.1.6 Writing off of debts

Governing bodies are only authorised to write off debts up to £250. In the case of larger debts the school must consult with the Authority's Chief Finance Officer through the Executive Director, Children and Young People's Service or his/her nominated representative.

# 2.2 Basis of accounting

Reports and accounts furnished to the Authority must be on an accruals basis and in line with UK Generally Accepted Accounting Practice (GAAP).

# 2.3 Submission of budget plans

Each school is required to submit a final budget plan, approved by the governing body to the Authority by the 1<sup>st</sup> of June each year. The budget plan should take full account of the estimated surplus or deficit as at the previous 31<sup>st</sup> March.

The budget plan must show the school's intentions for expenditure in the current financial year and the assumptions underpinning the budget plan.

The format of the budget plan shall be as set out in the Authority's annual Budget Preparation Pack, which, is distributed to schools each January.

The school's formal annual budget plan must be approved by the governing body or a committee of the governing body.

The authority may also require the submission of revised plans where the authority deems it necessary. Such revised plans shall not be required at intervals of less than three months. Revised plans will be required where it is evident that the original approved budget plan is no longer sustainable. The Authority will supply schools with all income and expenditure data which, it holds and which is necessary to efficient planning by schools.

# 2.3.1 Submission of Financial Forecasts

The authority may require schools to submit a financial forecast covering each year of a multi-year period for which schools have been notified of budget shares beyond the current year.

LAs should consider the extent to which such forecasts may be used for more than just confirming schools are undertaking effective financial planning or not. For instance: they could be used as evidence to support the LA's responsibility for declaring their schools' adherence to the Financial Management Standard in Schools and/or used in support of the LA's balance control mechanism. However, the requirement to submit a financial forecast should not place undue burdens on schools and should be proportionate to need. In requesting such forecasts LAs should state the purposes for which they intend to use this forecast: such a forecast may be used in conjunction with a LA's balance control mechanism.

# 2.4 Best value

Given the very high proportion of local authority spending which flows through delegated budgets the government considers it is desirable that schools should demonstrate that they are following best value principles in their expenditure. To meet this intention, when submitting the annual budget plan, the governing body of each school shall submit a statement setting out what steps it will be taking in the course of the year to ensure that expenditure, particularly in respect of large service contracts, will reflect the principles of the best value regime. To assist schools in doing this the principles of 'best value' are set out in Annex B.

# 2.5 Virement

Schools are free to vire between budget heads in the expenditure of their budget shares but governors are advised to establish criteria for virements and financial limits above which the approval of the governors is required.

# 2.6 Audit: General

Schools are required to co-operate both with auditors employed by the Authority (internal audit) and auditors appointed by the Audit Commission to audit the local authority itself (external audit). Schools are required to give access to any and all records as requested by the auditors.

With regard to internal audit, all schools fall within the audit regime determined by the Authority. Price Waterhouse Coopers (PWC) largely carry out the Council's internal audit function under contract. PWC carry out school audits on a cyclical basis.

In relation to external audit all schools come within the Authority external audit regime as determined by the Audit Commission.

# 2.7 Separate External Audits

In instances where a school wishes to seek an additional source of assurance at its own expense, a governing body is permitted to spend funds from its budget share to obtain external audit certification of its accounts, separate from any local authority internal or external audit process. Where a school chooses to seek such an additional audit it does not remove the requirement that the school must also cooperate with the Authority's internal and external audit ors. There is no expectation by the Secretary of State that routine annual external audit at school level of budget share expenditure should be a usual feature of the funding system; merely that schools should not be prevented from seeking an additional source of assurance at their own expense.

# 2.8 Audit of Voluntary and Private Funds

In addition to the normal internal and external audits, schools must provide audit certificates in respect of any voluntary and private funds they hold and of the accounts of any trading organisations controlled by the school. The procedures for furnishing these audit certificates and advice on the handling of such voluntary and private funds will be set out in a supplement to the School Financial Procedures Manual.

# 2.9 Register of Business Interests

The governing body of each school is required to maintain a register which lists for each member of the governing body and the headteacher, any business interests they or any member of their immediate family have. Schools are required to keep the register up to date with notification of changes and through annual review of entries, and to make the register available for inspection by governors, staff and parents and the Authority. More detailed guidance on the maintenance of such a register will be made available to schools.

# 2.10 Purchasing, Tendering and Contracting requirements

Schools are required to abide by the Authority's financial regulations and standing orders in purchasing, tendering and contracting matters<sup>1</sup>. This includes a requirement to assess in advance, where relevant, the health and safety competence of contractors, taking account of the Authority's policies and procedures.

# 2.11 Application of Contracts to Schools

Schools have the right to opt out of Authority-arranged contracts except where they have lost that right for particular contracts (whenever started) in accordance with a specified written procedure: in which case they will be bound into the contract for its length (although the contract might contain clauses allowing variance of its terms and conditions). Schools may not opt out of:

- Local Authority arranged contracts where they have agreed to be covered by in respect of services for which funding was delegated to the Authority prior to 1<sup>st</sup> April 1999
- Local Authority arranged contracts where they agree to be covered by in respect of services for which funding is delegated by the Authority after 1<sup>st</sup> April 1999 and for
- Certain contracts listed in the scheme as approved by the Secretary of State for services for which funding is delegated after 1<sup>st</sup> April 1999, irrespective of the agreement of schools.

Although governing bodies are empowered under paragraph 3 of schedule 10 to the School Standards and Framework Act 1998 to enter into contracts, in most cases they do so on behalf of the Authority as maintainer of the school and the owner of the funds in the budget share. The School Financial Procedures Manual sets out levels of contract, which require Local Authority approval.

<sup>&</sup>lt;sup>1</sup><u>However</u>, any section of the Authority's financial regulations and standing orders shall not apply if it requires schools: a. to do anything incompatible with any of the provisions of this scheme, or any statutory provision, or any EU Procurement Directive; b. to seek LEA officer countersignature for any contracts for good or services for a value below £60,000 in any one year; c. to select suppliers only from an approved list or permit schools to seek fewer than three tenders in respect of any contract with a value exceeding £10,000 in any one year.

Other contracts may however be made solely on behalf of the governing body, when the governing body has clear statutory obligations – for example, contracts made by aided or foundation schools for the employment of staff.

# 2.12 Central funds and earmarking

The Authority is authorised to make sums available to schools from central funds, in the form of allocations, which are additional to and separate from the schools' budget shares (the Standards Fund regulations will <u>require</u> local authority's to do this with many grants). Such allocations shall be subject to conditions setting out the purpose or purposes for which the funds may be used: and while these conditions need not preclude virement (except, of course, where the funding is supported by a specific grant which the local authority itself is not permitted to vire), this should not be carried to the point of assimilating the allocations into the school's budget share.

The Authority will not make any deduction in respect of interest costs incurred by the Authority from payments of devolved specific or special grant.

Such earmarked funding from centrally retained funds is to be spent only on the purposes for which it is given, or on other budget heads for which earmarked funding is given, and is not to be vired into the school's budget share. Where earmarked funds are not spent on the purposes for which they were given the Authority will recoup the monies.

To assist schools to demonstrate compliance with this requirement specific accounting guidance will be issued.

# 2.13 Spending for the purposes of the school

Governing bodies are free<sup>2</sup> to spend budget shares 'for the purposes of the school', subject to any provisions of this scheme.

# 2.14 Capital spending from budget shares

Governing bodies are permitted to use their budget shares to meet the cost of capital expenditure on the school premises<sup>3</sup>.

If the expected capital expenditure from the budget share in any one year will exceed £15,000, the governing body must notify the Authority and take into account any advice from the Executive Director, Children and Young People's Service as to the merits of the proposed expenditure.

Where the Authority owns the premises, or the school has voluntary controlled status, then the governing body shall seek the consent of the Authority to the proposed works, but such consent will only be withheld on health and safety grounds.

# 2.15 Financial Management Standard

<sup>&</sup>lt;sup>2</sup> In accordance with s.50(3) of the School Standards and Framework Act 1998 (the SSAF Act 1998). Under s.50(3) (b) the Sof S may prescribe additional purposes for which expenditure of the budget share may occur. This has been done in the School Budget Shares (Prescribed Purposes)(England) Regulations 2002 (SI 2002/378), which have been amended by the School Budget Shares (Prescribed Purposes)(England) (Amendments) Regulations 2004 (SI 2004/444)

<sup>&</sup>lt;sup>3</sup> This includes expenditure by the governing body of a voluntary aided school on work which is their responsibility under paragraph 3 of Schedule 3 of the SSAF Act 1998.

The Authority will require maintained schools must demonstrate compliance with the DCSF' Financial Management Standard in Schools in line with the timetable determined by the authority, and at any time thereafter.

The authority may require schools to demonstrate compliance through the submission of evidence showing that the school has undergone an external assessment. External assessment must be carried out by the authority or by a third party that has been approved to carry out such assessment by either the DCSF or the local authority. Where the Authority considers it necessary for the school to undergo an external assessment against the Standard, this will be funded from the school's delegated budget. The Authority will provide an approved list of external assessors for the school to choose from.

The Financial Management Standard & Toolkit (FMS&T) was developed and released to schools as a self-management package in June 2004. The standard and toolkit is available at:

http://www.ipfbenchmarking.net/consultancy\_dfes\_update/

As local authorities will be responsible for declaring their schools' adherence to the Standard, it will be up to them to decide how that compliance is delivered. The evidence to support the declaration is a matter for the CFO's judgement - it need not rely on formal FMSiS assessment of every individual school.

This provision is designed to assist local authorities in getting compliance with FMSiS, by allowing them to impose a requirement on schools to demonstrate achievement of and maintain the FMSiS, and to declare external assessment of the standard compulsory for their schools.

If schools do not have an external assessment, a review of their self-assessment may provide the LA with the appropriate information to make a judgement. CFOs will of course also take account of relevant comments in the reports of auditors, advisers and inspectors, of budgetary and accounting performance, and of any other relevant information available. Where schools are subject to a local authority-led assessment of the standard the local authority should set out clearly what such an assessment will entail. Where a school chooses to gain external assessment of the standard, despite it not being a requirement of the local scheme, such external assessment should, unless there are exceptional circumstances, be accepted in place of the local authority led assessment.

# 2.16 Notice of concern

The scheme must include a provision that allows the authority to issue a notice of concern to any of its maintained schools. Model text is provided below but the Department will be willing to consider alternative wording, including any additional conditions, prohibitions or limitations a local authority considers to be relevant in support of a notice of concern.

The authority may issue a notice of concern to the governing body of any school it maintains where, in the opinion of the Chief Finance Officer and the Chief Education Officer/Director of Children's Services, the school has failed to comply with any

provisions of the scheme, or where actions need to be taken to safeguard the financial position of the local authority or the school.

Such a notice will set out the reasons and evidence for it being made and may place on the governing body restrictions, limitations or prohibitions in relation to the management of funds delegated to it.

These may include:

- insisting that relevant staff undertake appropriate training to address any identified weaknesses in the financial management of the school;
- insisting that an appropriately trained/qualified person chairs the finance committee of the governing body;
- placing more stringent restrictions or conditions on the day to day financial management of a school than the scheme requires for all schools – such as the provision of monthly accounts to the local authority;
- insisting on regular financial monitoring meetings at the school attended by local authority officers;
- requiring a governing body to buy into a local authority's financial management systems; and
- imposing restrictions or limitations on the manner in which a school manages extended school activity funded from within its delegated budget share – for example by requiring a school to submit income projections and/or financial monitoring reports on such activities.

The notice will clearly state what these requirements are and the way in which and the time by which such requirements must be complied with in order for the notice to be withdrawn. It will also state the actions that the authority may take where the governing body does not comply with the notice.

The purpose of this provision is to enable a local authority to set out formally any concerns it has regarding the financial management of a school it maintains and require a governing body to comply with any requirements it deems necessary. The principal criterion for issuing a notice, and determining the requirements included within it, must be to safeguard the financial position of the local authority or school.

It should not be used in place of withdrawal of financial delegation where that is the appropriate action to take; however, it may provide a way of making a governing body aware of the authority's concerns short of withdrawing delegation and identifying the actions a governing body should take in order to improve their financial management to avoid withdrawal.

Where a local authority issues a notice of concern the scheme must provide for the notice to be withdrawn once the governing body has complied with the requirements it imposes.

In placing this provision in their scheme, a local authority may wish to consider the way in which a dispute between it and the school it is issuing a notice to regarding any aspect of the notice may be resolved.

# SECTION 3: INSTALMENTS OF THE BUDGET SHARE; BANKING ARRANGEMENTS

#### 3.1 Frequency of Installments

The budget share will be made available to governing bodies monthly, on or before the 13<sup>th</sup> of each month. Payment will normally be by bank transfer (either BACS or CHAPS).

Any adjustments to the January PLASC data resulting in minor funding amendments will be made via the cash summary as a one off payment by the June of the year they relate to.

#### 3.2 Proportion of Budget Share Payable at each Installment

The proportion of the budget share to be made available to schools shall be calculated as set out in Annex C.

#### 3.3 Interest Claw back

The Authority will make no deduction from budget share installments to cover the estimated interest lost by the Authority in making available the budget share in advance.

# 3.3.1 Interest on Late Budget Share Payments

The Authority will add interest to late payments of budget share installments, where such late payment is the result of Authority's error. The interest rate used will be the current Bank of England base rate.

# 3.4 Budget Shares for Closing Schools

Budget shares of schools for which DCSF approval for closure has been secured, will be made available until closure on a monthly basis even where a different basis was previously used.

#### 3.5 Bank and Building Society Accounts

All schools must have a bank account into which their budget share installments (as determined by other provisions) are paid. Where schools have such accounts they shall be allowed to retain all interest payable on the account unless they choose to have an account within a local authority contract, which makes other provision.

New bank account arrangements may only be made with effect from the beginning of each financial year. If a school chooses to open an external bank account the Authority will, on request from the school, transfer immediately to the account an amount agreed by the school and Authority as the estimated surplus bank balance in respect of the school's budget share. These will then be an adjusted when the accounts for the relevant financial year are closed and the final amount is known.

# 3.5.1 Restrictions on Accounts

Accounts may only be held for the receipt of budget share payments, at the following banks or building societies:

National Westminster, Lloyds, HSBC(Midland), Co-operative Bank, Northern Rock, Bank of Scotland, Barclays, Halifax, Royal Bank of Scotland, Woolwich, Abbey National, Nationwide, Bradford and Bingley BS, Britannia BS, Yorkshire BS, Birmingham & Midshires BS, Portman BS, Coventry BS, Skipton BS, Chelsea BS or Leeds & Holbeck BS<sup>4</sup>.

Any school closing an account which used to receive its budget share, and opening another, must select the new bank or building society from the approved list, even if the closed account was not with an institution on that list.

Schools are allowed to have accounts for budget share purposes, which are in the name of the school rather than the Authority. However, if a school has such an account the account mandate should provide that the Authority is the owner of the funds in the account; that it is entitled to receive statements; and that it can take control of the account if the school's right to a delegated budget is suspended by the Authority.

The Authority will continue with the arrangements negotiated with National Westminster Bank whereby the accounts are in the name of the Authority but specific to each school, for schools who wish to use such arrangements.

# 3.6 Borrowing by schools

Governing bodies may borrow money only with the written permission of the Secretary of State<sup>5</sup>. For the purposes of this document, "borrow" includes entry into any arrangement, which commits the school to payments over a period of more than twelve months. Borrowing will include:

- Bank Overdraft
- Finance Leases
- Credit Arrangements
- Hire Purchase

# 3.7 Credit Cards

# Schools are explicitly barred from using credit cards. However this restriction does not apply to debit cards.

If the Governing Body or Headteacher is in any doubt as to the effects of any financial arrangement they must contact the Executive Director, Children and Young People's Service or his/her nominated representative.

<sup>&</sup>lt;sup>4</sup> Former GM schools and special schools are allowed to nominate as the account for budget share payments the account used in 1998-99 for payments of AMG by the FAS, even if it is not on the above list.

<sup>&</sup>lt;sup>5</sup> This does not apply to Trustees and Foundations, whose borrowing, as private bodies, makes no impact on Government accounts. These debts may not be serviced directly from the delegated budgets, but schools are free to agree a charge for a service which the Trustees or Foundation are able to provide as a consequence of their own borrowing. Governing bodies do not act as agents of the Authority when repaying loans.

# 3.8 Other Provisions

The Authority may make other provisions from time to time, which affect the operation of school bank accounts. The Authority will seek to give at least one month's notice of any changes.

# SECTION 4: THE TREATMENT OF SURPLUS AND DEFICIT BALANCES ARISING IN RELATION TO BUDGET SHARES

# 4.1 The right to carry forward surplus balances

Schools will carry forward from one financial year to the next any surplus/deficit in net expenditure relative to the school's budget share for the year plus/minus any balance brought forward from the previous year<sup>6</sup>.

# 4.2 Controls on surplus balances

Surplus balances held by schools as permitted under this scheme are subject to the following restrictions with effect from 1 April 2007:

- a. the authority shall calculate by 31 May each year the surplus balance, if any, held by each school as at the preceding 31 March. For this purpose the balance will be the recurrent balance as defined in the Consistent Financial Reporting Framework;
- b. the authority shall deduct from the calculated balance any amounts for which the school has a prior year commitment to pay from the surplus balance and any unspent Standards Fund grant for the previous financial year;
- c. the authority shall then deduct from the resulting sum any amounts which the governing body of the school has declared to be assigned for specific purposes permitted by the authority, and which the authority is satisfied are properly assigned. To count as properly assigned, amounts must not be retained beyond the period stipulated for the purpose in question, without the consent of the Authority. In considering whether any sums are properly assigned the Authority may also take into account any previously declared assignment of such sums but may not take any change in planned assignments to be the sole reason for considering that a sum is not properly assigned.

The condition outlined here is intended to ensure schools can build up reserves towards particular projects but cannot defer implementation indefinitely. In deciding whether a sum is properly assigned a scheme may make explicit the right of an Authority to take account of a school's previous plans for any surplus balances in the event that such plans have changed. However, an Authority may not take a change in the plans of a school as the only criterion by which it can consider a sum to be properly assigned or not.

d. if the result of steps a-c is a sum greater than 5% of the current year's budget share for secondary schools, 8% for primary and special schools, or £10,000 (where that is greater than either percentage threshold), then the authority shall deduct from the current year's budget share an amount equal to the excess.

<sup>&</sup>lt;sup>6</sup> A school's surplus or deficit balance at 1 April shall be equal to that at the preceding 31 March.

The thresholds set out in paragraph (d) above are the maximum permitted. The department will accept (a) lower thresholds or (b) higher thresholds for particular types of schools where local authorities can justify them

Funds deriving from sources other than the authority will be taken into account in this calculation if paid into the budget share account of the school, whether under provisions in this scheme or otherwise.

Funds held in relation to a school's exercise of powers under s.27 of the Education Act 2002 (community facilities) will not be taken into account unless added to the budget share surplus by the school as permitted by the authority.

The total of any amounts deducted from schools' budget shares by the authority under this provision are to be applied to the Schools Budget of the authority.

# 4.3 Interest on surplus balances

Where balances are held by the Authority on behalf of schools, interest will be paid on the basis of negotiations with the Council's Treasury Manager.

# 4.4 Obligation to carry forward deficit balances

Deficit balances will be carried forward by the deduction of the relevant amounts from the following year's budget share (see also 4.9).

The Authority has the power to schedule repayments of deficits that already existed at schools maintained by the Authority on 31 March 1999.

# 4.5 Planning for deficit budgets

Schools may only plan for a deficit budget in accordance with the terms of paragraph 4.9 below.

# 4.6 Charging of interest on deficit balances

The Authority will not charge interest on any deficit balance, except where the deficit has been incurred through the school ignoring advice of the Authority. The basis of the calculation of interest shall be on the basis of Base Rate plus 2%. This provision does not apply to deficits of former Grant maintained Schools if the deficit was incurred prior to April 1<sup>st</sup> 1999.

# 4.7 Writing off deficits

The Authority has no power to write off the deficit balance of any school. The Authority if it wishes may give assistance towards elimination of a deficit balance through the allocation of a cash sum.

# 4.8 Balances of closing (and replacement) schools

When a school closes any balance (whether surplus or deficit) shall revert to the Authority; it cannot be transferred as a balance to any other school, even where the school is a successor to the closing school.

# 4.9 Licensed deficits

The Authority will permit schools to plan for a deficit budget in particular circumstances. The funding to allow such a deficit budget shall be provided from the collective surplus of school balances held by the authority on behalf of schools<sup>7</sup>.

The maximum length over which schools may repay the deficit (i.e. reach at least a zero balance) is three years. The Executive Director, CYPS or his/her nominated representative will meet termly with the Chair and Headteacher of each school with a licensed deficit to review progress against the agreed deficit repayment plan.

Deficits will normally only be agreed for items of a one off nature and may not be agreed to support recurrent spending.

The maximum deficit will normally be 2% of the school's formula funding for the year in which the deficit is applied for. Deficits will not be licensed for sums less than  $\pounds 3,000 -$  these must be contained by budget reductions.

The total amount of licensed deficits will be backed by the collective balances of all schools. A maximum of 40% of the total surpluses may be used to support licensed deficits

Applications for licensed deficits will be copied to the Authority's Chief Finance Officer and he/she (or accredited representative) will have the right to attend any meetings to discuss licensed deficits with individual schools.

The detailed arrangements applying to this scheme are set out in the School Financial Procedures Manual. The above provisions do not apply in respect of deficits held prior to April 1999. These will be reviewed and brought into balance as agreed with individual schools.

If a school with a licensed deficit proposes to spend amounts received in respect of School Standards Grant on purposes other than reducing the deficit, the Authority will agree to such a proposal unless in its view the proposed expenditure is unreasonable in the school's financial circumstances.

# 4.10 GM schools' balances

See section 12.

<sup>&</sup>lt;sup>7</sup> Although it is open to the Authority, in circumstances where there is no such surplus, to make alternative arrangements if it can do so within the relevant local authority finance legislation.

# SECTION 5: INCOME

Schools shall be able to retain income except in certain specified circumstances.

# 5.1 Income from lettings

Schools may retain income from lettings of the school premises which would otherwise accrue to the Authority, subject to alternative provisions arising from any joint use or PFI agreements. Schools are permitted to cross-subsidise lettings for community and voluntary use with income from other lettings, provided there is no net cost to the budget share. However, schools whose premises are owned by the Authority shall be required to have regard to directions issued by the Authority as to the use of school premises. Income from lettings should not be payable into voluntary or private funds held by the school.

# 1) Voluntary Schools

The occupation and use of the premises of the following, both during and outside school hours, shall be under the control of the governing body, subject to any directions given by the local education authority.

# 2) Voluntary Controlled Schools

The governing body of a voluntary controlled school may determine the use to which the school premises (or any part of them) are put on a Saturday when not required

- for the purposes of the school or
- by the Authority for the provision accommodation in connection with the education and welfare of the young.

Foundation governors may determine the use to which the premises are put on a Sunday.

# 3) Voluntary Aided Schools

The Authority may direct the governing body of a voluntary aided school to provide accommodation when not needed for the purpose of the school, on any weekday for no more than three days for any purpose connected with the education and welfare of the young if it is satisfied that there is no suitable alternative accommodation in their area.

The accommodation is to be provided free of charge and governors of voluntary schools in exercising control, occupation and use of premises outside school hours shall have regard of those premises being made available for community use.

# 4) Control Agreements

The governing body of any voluntary school shall have the power to enter into a transfer of control agreement with any body or person if their purpose is to promote community use of the whole or part of the school premises.

The governing body of any voluntary school shall not enter into any transfer of control agreement which makes or includes provision for the use of the whole or any part of

the school premises during school hours unless they have first obtained the Authority's consent to the agreement in so far as it makes such a provision.

# 5.2 Income from Fees and Charges

Schools may retain income from fees and charges except where a service is provided by the Authority from centrally retained funds. However, schools are required to have regard to any policy statements on charging produced by the Authority.

# 5.3 Income from Fund-Raising Activities

Schools may retain income from fund-raising activities.

# 5.4 Income from the Sale of Assets

Schools may retain the proceeds of sale of assets except in cases where the asset was purchased with non-delegated funds (in which case it should be for the Authority to decide whether the school should retain the proceeds), or the asset concerned is land or buildings forming part of the school premises and is owned by the Authority.

# 5.5 Administrative Procedures for the Collection of Income

Because of the potential VAT implications of providing services, which lead to fees and charges, fund raising activities and the sale of assets, the Authority has established administrative procedures for the collection of income, which are set out in the School Financial Procedures Manual.

# 5.6 Purposes for which income may be used

Income from the sale of assets purchased with delegated funds may only be spent for the purposes of the school.

# SECTION 6: THE CHARGING OF SCHOOL BUDGET SHARES

# 6.1 General provision

The budget share of a school may be charged by the Authority without the consent of the governing body <u>only</u> in circumstances set out in 6.2 below.

**6.1.2** The Authority is required to charge school budget shares with the salaries of school based staff at actual cost. For schools using the Council's payroll provider this will be done using the payroll systems employed and by adjustments to the schools' cash advances.

The Authority shall consult a school as to the intention to so charge, and shall notify a school when it has been done.

Schools are reminded that the Authority cannot act unreasonably in the exercise of any power given by this scheme, or it may be the subject of a direction under s.496 of the Education Act 1996.

The Authority will make arrangements for a disputes procedure to operate in relation to such charges.

# 6.2 Circumstances in which charges may be made

- 1) Where premature retirement costs have been incurred without the prior written agreement of the Authority to bear such costs (the amount chargeable being only the excess over any amount agreed by the Authority).
- 2) Other expenditure incurred to secure resignations and redundancies where the school had not followed Authority advice.
- 3) Awards by courts and industrial tribunals or out of court settlements against the Authority arising from action or inaction by the governing body contrary to the Authority's advice. Awards made against a governing body directly would fall to be met from the budget share. Where the Authority is joined with the governing body in the action and has expenditure as a result of the governing body not taking Authority advice the charging of the budget share protects the Authority's position.
- 4) Expenditure by the Authority in carrying out health and safety work or capital expenditure for which the Authority is liable where funds have been delegated to the governing body for such work, but the governing body has failed to carry out the required work.
- 5) Expenditure by the Authority incurred in making good defects in building work funded by capital spending from budget shares, where the premises are owned by the Authority or the school has voluntary controlled status.
- 6) Expenditure incurred by the Authority in insuring its own interests in a school where funding has been delegated but the school has failed to demonstrate that it has arranged cover at least as good as that which would be arranged by the Authority.
- 7) Recovery of monies due from a school for services provided to the school, where a dispute over the monies due has been referred to a disputes procedure set out in a service level agreement, and the result is that monies are owed by the school to the Authority.

- Recovery of penalties imposed on the Authority by the Board of Inland Revenue, the Contributions Agency, Teachers Pensions, HM Customs and Excise or regulatory authorities as a result of school negligence.
- 9) Correction of Authority errors in calculating charges to a budget share (e.g. pension deductions).
- 10) Additional transport costs incurred by the Authority arising from decisions by the governing body on the length of the school day, and failure to notify the Authority of non-pupil days resulting in unnecessary transport costs.
- 11) Legal costs which are incurred by the Authority because the governing body did not accept the advice of the Authority (see also section 11).
- 12) Costs of necessary health and safety training for staff employed by the Authority, where funding for training has been delegated but the necessary training not carried out.
- 13) Compensation paid to a lender where a school enters into a contract for borrowing beyond its legal powers, and the contract is of no effect.
- 14) Cost of work done in respect of teacher pension remittance and records for schools using non-local authority payroll contractors, the charge to be the minimum needed to meet the cost of the Authority's compliance with its statutory obligations;
- 15) Costs incurred by the Authority in securing provision specified in a statement of SEN where the governing body of a school fails to secure such provision despite the delegation of funds in respect of that statement;
- 16) Costs incurred by the Authority due to submission by the school of incorrect data;
- 17) Recovery of amounts spent from specific grants on ineligible purposes;
- 18) Costs incurred by the Authority as a result of the governing body being in breach of the terms of a contract.

# 6.3 General Teaching Council

#### Fees to be deducted from teachers' salaries and remitted to the General Teaching Council for England

The General Teaching Council for England (Deduction of Fees) Regulations 2001 ("the Regulations", S.I. 2001 No. 3993) came into force on 10 January 2002. The Regulations apply to teachers at maintained schools registered with the General Teaching Council for England ("the GTC") or required to be so registered by the Teachers (Compulsory Registration) (England) Regulations 2001 (S.I. 2001 No.1266). The Regulations place a duty on the employer of such teachers to deduct and remit the GTC fee in respect of a teacher who has not already paid the fee to the GTC where the GTC has notified the employer to deduct and remit the fee of that teacher. This includes teachers who have indicated to the GTC that they wish to pay the fee by a salary deduction as well as teachers who have not indicated how they wish to pay the fee.

In order to ensure the performance of the duties to deduct and remit the fee imposed on employers by the Regulations the following conditions are imposed on the Authority and governing bodies of all maintained schools covered by this Scheme in relation to their budget shares.

- (1) By virtue of section 46 of the School Standards and Framework Act 1998 and the regulations made under that section (at present the Financing of Maintained Schools (England) Regulations 2001 (S.I. 2001 No.475, Part II and Schedule 1) the costs of payroll administration for teachers in the Authority's maintained schools fall to be met from the budget shares which are allocated to governing bodies pursuant to section 47 of the Act, and which are delegated to them pursuant to sections 49-50. Accordingly, by virtue of Chapter IV of Part II of that Act and this Scheme, governing bodies of maintained schools are responsible for making suitable arrangements (or ensuring that such arrangements are made) for the administration of payroll services in respect of their teachers.
- (2) A governing body of a community school, community special school or a voluntary controlled school, though not the employer of the teachers at such a school, shall where:-
  - the governing body has entered into any arrangement or agreement with the Authority to provide payroll services, ensure that any such arrangement or agreement is amended to allow for the deduction and remittance of fees by the Authority to the GTC. The governing body shall meet any consequential costs from the school's budget share;
  - the governing body has entered into any arrangement or agreement with a
    person other than the Authority to provide payroll services, ensure that any
    such arrangement or agreement is amended to allow for the deduction and
    remittance of fees by that person to the Authority or directly to the GTC
    where this has been agreed between the GTC and the Authority. The
    governing body shall meet any consequential costs from the school's budget
    share; and
  - the governing body directly administers the payroll, deduct and remit the fees to the Authority or directly to the GTC where this has been agreed between the GTC and the Authority. The governing body shall meet any consequential costs from the school's budget share.

(3) A governing body of a foundation school, a foundation special school or a voluntary aided school, as the employer of its teachers, is by virtue of the Regulations under a duty to deduct (or arrange for the deduction of) the fee and to remit the fee to the GTC. Accordingly, a governing body shall where:-

- the governing body has entered into any arrangement or agreement with the Authority to provide payroll services, ensure that any such arrangement or agreement is amended to allow for the deduction and remittance of the fees by the Authority to the GTC on the governing body's behalf. The Authority shall agree to any such amendment. The governing body shall meet any consequential costs from the school's budget share;
- the governing body has entered into any arrangement or agreement with a person other than the Authority to provide payroll services, ensure that any

such arrangement or agreement is amended to allow for the deduction and remittance of the fees by that person to the GTC or to the governing body for onward transmission to GTC. The governing body shall meet any consequential costs from the school's budget share; and

• the governing body directly administers the payroll, deduct and remit the fees to the GTC. The governing body shall meet any consequential costs from the school's budget share.

(4) All this shall be done whether the funding for the salary payments is paid to the Authority by the school from budget share installments which have been held by the school in an independent bank account, or the salary costs are directly charged by the Authority to the school's budget share account.

# **SECTION 7: TAXATION**

# 7.1 VALUE ADDED TAX

HM Revenue and Customs have agreed that VAT incurred by schools when spending any funding made available by the local authority is treated as being incurred by the authority and qualifies for reclaim by the local authority (separate provisions apply to VAT incurred by voluntary aided schools on capital expenditure –see below).

The Authority has established procedures to enable schools to utilise the Authority's ability to reclaim VAT on expenditure relating to non-business activity. These are set out in separate guidance in the School Financial Procedures Manual.

However, VAT incurred on expenditure by the governors of a voluntary aided school when carrying out their statutory responsibilities to maintain the external fabric of their buildings is reclaimed directly from the DCSF and not through the monthly return to the Authority.

Schools are expected to submit regular monthly VAT returns detailing the VAT paid and collected during that period. The Authority will reimburse legitimate VAT expenditure to schools during the following period upon receipt of the VAT reports.

# 7.2 CIS (Construction Industry taxation Scheme)

Schools are required to abide by procedures issued by the Authority in connection with CIS.

# 7.3 P11D

Schools are required to abide by procedures issued by the Authority in connection with personal taxation and taxable benefits.

# SECTION 8: THE PROVISION OF SERVICES AND FACILITIES BY THE AUTHORITY

# 8.1 **Provision of services from centrally retained budgets**

The Authority shall determine on what basis services from centrally retained funds will be provided to schools. The Authority is debarred from discriminating in its provision of services on the basis of categories of schools except where (a) funding has been delegated to some schools only or (b) such discrimination is justified by differences in statutory duties.

# 8.2 Provision of services bought back from the Local Authority using delegated budgets

Centrally arranged premises and liability insurance are excluded from the requirements set out in this paragraph and 8.3 as to service supply, as the limitations envisaged may be impracticable for insurance purposes.

The term of any arrangement with a school starting on or after 1 April 1999 to buy services or facilities from the Authority shall be for a minimum of one year and a maximum of three years from the inception of the scheme or the date of the agreement, whichever is the later, and periods not exceeding five years for any subsequent agreement relating to the same services. However, schemes may contain an extension to five and seven years respectively for contracts for supply of catering services.

When a service is provided for which expenditure is not retainable centrally by the Authority under the Regulations made under section 46 of the Act, it must be offered at prices, which are intended to generate income, which is no less than the cost of providing those services. The total cost of the service must be met by the total income, even if schools are charged differentially.

# 8.2.1 Packaging

The Authority may provide any services for which funding has been delegated. This will be on a service level agreement/buyback arrangement. The Authority does not intend to offer such services in a way, which unreasonably restricts schools' freedom of choice among the services available. Schools will not have to receive one service as a condition of receiving another service that is available separately.

# 8.3 Service Level Agreements

- **8.3.1** If services or facilities are provided under a service level agreement whether free or on a buyback basis the terms of any such agreement starting on or after the inception of the scheme:
  - will be in place by the end of January to be effective for the following financial year, and schools will have at least a month to consider them;
  - will be reviewed at least every three years.
- **8.3.2** Services, if offered at all by the Authority, shall be available on a basis, which is not related to an extended agreement, as well as on the basis of such agreements.

# 8.3.3 Services purchased from the Local Authority by schools will normally charged through the provision of an invoice to the school and fees will be collected via direct debit effective from 1<sup>st</sup> April 2005.

#### 8.4 Teachers' Pensions

In order to ensure that the performance of the duty on the Authority to supply Teachers Pensions with information under the Teachers' Pensions Regulations 1997, the following conditions are imposed on the Authority and governing bodies of all maintained schools covered by this Scheme in relation to their budget shares.

The conditions only apply to governing bodies of maintained schools that have not entered into an arrangement with the Authority to provide payroll services.

A governing body of any maintained school, whether or not the employer of the teachers at such a school, which has entered into any arrangement or agreement with a person other than the Authority to provide payroll services, shall ensure that any such arrangement or agreement is varied to require that person to supply salary, service and pensions data to the Authority which the Authority requires to submit its annual return of salary and service to Teachers' Pensions and to produce its audited contributions certificate. The Authority will advise schools each year of the timing, format and specification of the information required. A governing body shall also ensure that any such arrangement or agreement is varied to require that Additional Voluntary Contributions (AVCs) are passed to the Authority within the time limit specified in the AVC scheme. The governing body shall meet any consequential costs from the school's budget share.

A governing body of any maintained school, which directly administers its payroll shall supply salary, service and pensions data to the Authority which the Authority requires to submit its annual return of salary and service to Teachers' Pensions and to produce its audited contributions certificate. The Authority will advise schools each year of the timing, format and specification of the information required from each school. A governing body shall also ensure that Additional Voluntary Contributions (AVCs) are passed to the Authority within the time limit specified in the AVC scheme. The governing body shall meet any consequential costs from the school's budget share.

#### SECTION 9: PFI/PPP

#### 9.1 **PFI/PPP** Regulations

The Authority shall have the power to issue regulations from time to time relating to PFI/PPP projects. The Authority will consult with schools on the content of any such regulations and, if required, will seek Department for Education and Skills approval. Amongst other issues these may deal with the reaching of agreements with the governing bodies of schools as to the basis of charges relating to such schemes; and the treatment of monies withheld from contractors due to poor performance.

#### **SECTION 10: INSURANCE**

#### 10.1 Insurance cover

The Authority may require any school to demonstrate that cover relevant to an Authority's insurable interests, under a policy arranged by the governing body, is at least as good as the relevant minimum cover arranged by the Authority if the Authority makes such arrangements, either paid for from central funds or from contributions from schools' delegated budgets.

The Authority will have regard to the actual risks which might reasonably be expected to arise at the school in question in operating such a requirement, rather than applying an arbitrary minimum level of cover for all schools.

They will also take into account the local authority Financial Guidance for schools issued by the Department in July 1999, where the following guideline cover levels were suggested for non-property insurance:

Business interruption:	£100,000 to £250,000
Contract works:	£500,000
Money:	£25,000 but cheques £250,000
Fidelity guarantee:	£250,000
Employers and public liability:	at least £10m any one incident
Governors' liability:	£500,000
Libel and slander	£100,000 any one incident
Legal expenses:	£100,000

These categories are not exhaustive.

Further guidance on insurance for schools can be found at: http://publications.teachernet.gov.uk/eOrderingDownload/DfES-0256-2003.pdf

# SECTION 11: MISCELLANEOUS

# 11.1 Right of access to information

Governing bodies shall supply to the Authority all financial and other information which might reasonably be required to enable the Authority to satisfy itself as to the school's management of its delegated budget share, or the use made of any central expenditure by the Authority (e.g. earmarked funds) on the school.

# 11.2 Liability of governors

Because the governing body is a corporate body<sup>8</sup>, governors of maintained schools will not incur personal liability in the exercise of their power to spend the delegated budget share provided they act in good faith.

# 11.3 Governors' expenses

The Authority shall have the power to delegate to the governing body of a school yet to receive a delegated budget, funds to meet governors' expenses.

Only allowances in respect of purposes specified in regulations<sup>9</sup> may be paid to governors from a school's delegated budget share. Schools are expressly forbidden from paying any other allowances to governors. The Authority will publish occasional guidance as to what it considers to be reasonable expenses.

Schools are also barred from payment of expenses duplicating those paid by the Secretary of State to additional governors appointed by him to schools under special measures.

# 11.4 Responsibility for legal costs

Legal costs (not the costs of legal advice) incurred by the governing body, although the responsibility of the Authority as part of the cost of maintaining the school unless they relate to the statutory responsibility of aided school governors for buildings, may be charged to the school's budget share unless the governing body acts in accordance with the advice of the Authority.

Where advice is required that may result in a conflict of interest then the following procedure must be followed:

- The Authority or a school requiring advice may contact legal service for that advice
- A file note will be made that the advice or the case may lead to a conflict of interest
- Legal services will normally treat the Authority as its main client and a school will be advised of a potential conflict of interest with the Authority and offered the use of the Council's main or reserve legal contractors.
- If however advice has already been given to a school then the Authority will be offered the use of the Council's main or reserve legal contractors.

<sup>&</sup>lt;sup>8</sup> and because of the terms of s.50(7) of the SSAF Act

<sup>&</sup>lt;sup>9</sup> schedule 11 of the School Standards and Framework Act 1998,

# 11.5 Health and Safety

In expending the delegated budget Governing bodies are required to have due regard to duties placed on the Authority in relation to health and safety, and the Authority's policy on health and safety matters.

#### 11.6 Right of attendance for Chief Finance Officer

Governing bodies are required to permit the Executive Director, CYPS or his/her representative, to attend meetings of the governing body at which any agenda items are relevant to the exercise of her or his responsibilities.

The Chief Finance Officer's attendance shall normally be limited to items, which relate to issues of probity or overall financial management and shall not be regarded as routine. Where possible prior notice will be given of attendance.

#### 11.7 Delegation to New Schools

The Authority is empowered to delegate selectively and optionally to the governing bodies of schools, which have yet to receive delegated budgets.

# 11.8 Optional Delegated Funding

Where schools have the option to receive or not receive delegated or devolved funding for an item the option may only be exercised once in any financial year and by the end of January prior to the financial year in question.

#### 11.9 Special Educational Needs

The Authority requires schools to use their best endeavours in spending the budget share, to secure the special educational needs of their pupils, and reserves the right to suspend delegation where a situation is serious enough to warrant it (this would not normally relate to an individual pupil).

#### 11.10 Interest on late payments

Statutory requirements have now been introduced on this matter.

#### 11.11 'Whistleblowing'

If persons working at a school or school governors wish to complain about financial management or financial propriety at the school, they should follow the Authority's agreed procedure. The Council's Corporate Complaints Unit is the main point of contact for reporting an incident using the whistleblowing procedure.

# 11.12 Child Protection

The Authority will release staff to attend child protection case conferences and other related events. The funding for school staff to attend child protection case conferences and other related events are included in the Schools S52 budget share. In exceptional cases schools can apply to the Executive Director of CYPS for funding from School Specific Contingency.

# 11.13 School Meals

The Authority's produced a school meals policy briefing paper that sets out the responsibilities for governing bodies with regard to discharging their duties in relation to school meals where those have been delegated along with funding.

#### 11.14 Suspension of Delegation – under Schedule 15 of the SSFA

Delegation may be suspended where it appears to the Authority that the governing body of a school with a delegated budget:

- 1) have been guilty of a substantial or persistent failure to comply with any delegation requirement or restriction, **or**
- 2) are not managing the school's budget share in a satisfactory manner

#### The Authority will

- give in normal circumstance not less than one month's notice of suspension as required
- in urgent cases specify a notice period of less than one month and will in that event state the reasons why the Authority considers a shorter period appropriate.

#### The notice will

- a) be in writing
- b) specify the grounds for suspension
- c) be sent to the school's governing body and headteacher
- d) inform the governing body of its right to appeal to the Secretary of State and of the limit for appeal

# A copy of the notice will be sent to the Secretary of State

The Authority may use its powers under Sections 14 - 17 of SSFA 1998 to suspend delegation where a school has been found to have serious weaknesses or to require special measures, or where a school has failed to respond satisfactorily to a formal warning under Section 15.

#### SECTION 12: GM AND GM SPECIAL SCHOOLS

#### 12.1 Balances of schools which were formerly GM and GM special schools

Such schools continue to have the right to spend any surplus balances which they bring with them from the period during which the FAS funded them. Where a deficit balance exists at the end of FAS funding, that is carried forward; and that any schedule for eliminating the deficit agreed with the FAS (or the Authority in the case of deficits incurred when the school was previously maintained by the Authority, and carried over into the change of status under the GM Finance Regulations) will continue to be adhered to.

#### SECTION 13: RESPONSIBILITY FOR REPAIRS AND MAINTENANCE

13.1 The attached Annex A sets out the categories of work which governing bodies must finance from their budget shares.

13.2 The Authority has delegated responsibility for repairs and maintenance to schools. Only capital expenditure is retained by the Authority<sup>10</sup>. The current de *minimis* limit for capital expenditure is £10,000 for vehicles and equipment, £20,000 for land and buildings. Schools are responsible for setting their own *de minimis* for capital expenditure.

13.3 For voluntary aided schools, the liability of the Authority for repairs and maintenance (albeit met by delegation of funds through the budget share) is the same as for other maintained schools, and no separate list of responsibilities is necessary for such schools. However, eligibility for capital grant from the Secretary of State for capital works at voluntary aided schools depends on the *de minimis* limit applied by DCSF to categorise such work, not the *de minimis* limit used by the Authority.

13.4 The Authority can retain monies centrally for repairs and maintenance of kitchen and kitchen equipment in schools, which have not had school meals delegated.

<sup>&</sup>lt;sup>10</sup> For these purposes, expenditure may be treated as capital only if it fits the definition of capital used by the local authority for financial accounting purposes in line with the CIPFA Code of Practice on local authority accounting. The actual interpretation of the Code is a matter for the local authority.

### **SECTION 14 COMMUNITY FACILITIES**

### 14.1 Introduction

14.1.1 Schools, which choose to exercise the power conferred by s.27 (1) of the Education Act 2002 to provide community facilities will be subject to a range of controls. First, regulations made under s.28 (2), if made, can specify activities, which may not be undertaken at all under the main enabling power. Secondly, the school is obliged to consult its local authority and have regard to advice from the authority. Thirdly, the Secretary of State issues guidance to governing bodies about a range of issues connected with exercise of the power, and a school must have regard to that.

However, under s.28(1), the main limitations and restrictions on the power will be:

a. those contained in schools' own instruments of government, if any; and

 b. in the maintaining local authority's scheme for financing schools made under section 48 of the School Standards and Framework Act 1998.
 Paragraph 2 of Schedule 3 to the Education Act 2002 extends the coverage of schemes to the powers of governing bodies to provide community facilities.

Schools are therefore subject to prohibitions, restrictions and limitations in the scheme for financing schools.

This section of the scheme does not extend to joint-use agreements; transfer of control agreements, or agreements between the Authority and schools to secure the provision of adult and community learning.

- 14.1.2 The budget share of a school may not be used to fund community facilities either start-up costs or ongoing expenditure or to meet deficits arising from such activities.
- 14.1.3 Mismanagement of community facilities funds can be grounds for suspension of the right to a delegated budget.

## 14.2 Consultation with the Local Authority

Section 28(4) of the Education Act 2002 requires that before exercising the community facilities power, governing bodies must consult the local education authority, and have regard to advice given to them by their local authority. A written proposal should be submitted to the authority and the authority will respond and provide advice within six weeks of receipt of the proposal. Governing Bodies must inform the local authority of the action they have taken following this advice. The local authority may not levy a charge to schools for such advice.

## 14.3 Funding Agreement

The provision of community facilities in many schools may be dependent on the conclusion of a funding agreement with a third party which will either be supplying

funding or supplying funding and taking part on the provision. A very wide range of bodies and organisations are potentially involved. The Authority requires that any such proposed agreement should be submitted to the Authority for its comments, which will be provided within six weeks of receipt. If the third party requires local authority consent to the agreement for it to proceed, such a requirement and the method by which local authority consent is to be signified is a matter for that third party.

## 14.4 Other prohibitions, restrictions and limitations

Although the Authority has no right of veto either to funding agreements with third parties, or for other proposed uses of the community facilities power, it requires that in a specific instance of use of the community facilities power by a governing body, the governing body concerned shall make arrangements to protect the financial interests of the Authority by either carrying out the activity concerned through the vehicle of a limited company formed for the purpose, or by obtaining indemnity insurance for risks associated with the project in question, as specified by the Authority.

## 14.5 Supply of Financial Information

- 14.5.1 Schools which exercise the community facilities power (eg Extended Schools) are required to provide the Authority every six months with a summary statement, in a form determined by the Authority, showing the income and expenditure for the school arising from the facilities in question for the previous six months and on an estimated basis, for the next six months.
- 14.5.2 The Authority, on giving notice to the school that it believes there to be cause for concern as to the school's management of the financial consequences of the exercise of the community facilities power, may require such financial statements to be supplied every three months and, if the Authority sees fit, require the submission of a recovery plan for the activity in question.

## 14.6 Audit

- 14.6.1 The school must grant access to the school's records connected with exercise of the community facilities power, in order to facilitate internal and external audit of relevant income and expenditure.
- 14.6.2 In concluding funding agreements with other persons pursuant to the exercise of the community facilities power, schools must ensure that such agreements contain adequate provision for access by the Authority to the records and other property of those persons held on the school premises, or held elsewhere insofar as they relate to the activity in question, in order for the Authority to satisfy itself as to the propriety of expenditure on the facilities in question.

### 14.7 Treatment of income

- 14.7.1 Schools may retain all net income derived from community facilities except where otherwise agreed with a funding provider, whether that be the local authority or some other person.
- 14.7.2 Such retained net income may be carried over from one financial year to the next as a separate community facilities surplus, or, subject to the agreement of

the Authority at the end of each financial year, all or part of it may be transferred to the budget share balance.

14.7.3 If the school is a community or community special school, and the Authority ceases to maintain the school, any accumulated retained income obtained from exercise of the community facilities power reverts to the Authority unless otherwise agreed with a funding provider.

### 14.8 Health and Safety Matters

- 14.8.1 Any health and safety provisions of the main scheme are extended to the community facilities power.
- 14.8.2 Responsibility is placed on the governing body for the costs of securing Criminal Records Bureau clearance for all adults involved in community activities taking place during the school day. Governing bodies are free to pass on such costs to a funding partner as part of an agreement with that partner.

#### 14.9 Insurance

- 14.9.1 It is the responsibility of the governing body to ensure adequate arrangements are made for insurance against risks arising from the exercise of the community facilities power, taking professional advice as necessary and seeking the Authority's advice before finalising any insurance arrangement. Such insurance must not be funded from the school budget share.
- 14.9.2 The Authority reserves the right to undertake its own assessment of the insurance arrangements made by a school in respect of community facilities, and if it judges those arrangements to be inadequate, to make arrangements itself and charge the resultant cost to the school. Such costs could not be charged to the school's budget share.

### 14.10 Tax

- 14.10.1 Schools must seek the advice of the Authority and the local VAT office on any issues relating to the possible imposition of Value Added Tax on expenditure in connection with community facilities, including the use of the local authority VAT reclaim facility.
- 14.10.2 If any member of staff employed by the school or the Authority in connection with community facilities at the school is paid from funds held in a school's own bank account (whether a separate account is used for community facilities or not – see section 11), the school is likely to be held liable for payment of income tax and National Insurance, in line with Inland Revenue rules.
- 14.10.3 Schools must follow Authority's advice in relation to the Construction Industry Scheme where this is relevant to the exercise of the community facilities power.

### 14.11 Banking

- 14.11.1 The Authority requires that the school either maintains separate bank accounts for budget share and community facilities, or has one account but with adequate internal accounting controls to maintain separation of funds.
- 14.11.2 The use of particular banks, the signing of cheques, the titles of bank accounts, the contents of bank account mandates, and similar matters all mirror those in earlier parts of this scheme, except that a provision requiring that a mandate show the Authority as owner of the funds in the account should exempt the community facilities funds from that if they are in the same account as the budget share.
- 14.11.3 Schools are reminded that they may not borrow money without the written consent of the Secretary of State.

### **RESPONSIBILITY FOR REPAIRS AND MAINTENANCE**

# CAPITAL /REVENUE SPLIT - ILLUSTRATIVE EXAMPLES IN LINE WITH CIPFA CODE OF PRACTICE

#### ELEMENT CAPITAL: AS CIPFA CODE OF REPAIRS & MAINTENANCE PRACTICE Roofs

Roofs		
<u>Flat</u>	Structure. New (not replacement) structure. Structure. Replacement of all or substantial part of an existing structure to prevent imminent or correct actual major failure of the structure	Repair/replacement of small parts of an existing structure Replace small areas of rotten or defective timber, make good minor areas of spalling concrete where reinforcing bars exposed
	Screed / insulation in a new building/extension Screed / insulation. Replacement/repair of substantially all. Improve effectiveness of insulation	Repair/replacement of screed/ insulation where defective. Work to improve insulation standards, during work to repair/ replace small areas of roof.
	Finish on new build. Replacement of all/substantially all on existing roof	Replacement of roof finish on existing building, to under capital value limit. Re-coating chippings to improve life expectancy
	Edge Trim/ Fascia on new build	Repairs/ replacement. (uPVC) Repainting.
	Edge Trim/ Fascia, Replacement of all/substantially all on existing roof	Repairs/ replacement. (uPVC) Repainting.
	Drainage on new build	Clearing out gutters and downpipes. Replacement/repair/ repainting of/ individual gutters/pipes
	Other e.g. Flashings, Rooflights on new build Replacement of all/substantially	Repair/ Replacement/ cleaning of individual items
<u>Pitched</u>	all on existing roof Structure. New (not replacement) structure Structure. Replacement of all or substantial part of an existing structure to prevent imminent or correct actual major failure of the structure	Repair/replacement of small parts of an existing structure Replace/ repair small areas of rotten/ defective joists, rafters, purlins etc. Not complete trusses
	Insulation in a new building/extension	Repair/replacement/ increasing thickness of insulation in an existing roof
	Insulation. Replacement /repair of substantially all. Improve insulation to current standards	
	Roof finish in a new	Replace missing/ damaged

	building/extension, replacement of all/substantially all on existing roof	
	Bargeboards/ Fascias in a new building/extension, replacement of all/substantially all on existing	Repairs/ replacement/ Repainting
	roof Drainage in a new building/extension	Clearing out gutters and downpipes. Replacement/repairs of individual pipes/gutters
	Drainage. Replacement of all/substantially all on existing roof	
	Other e.g. Flashings, Roof windows in a new building/extension, replacement of all/substantially all on existing roof	Repair/ Replacement /cleaning
<u>Other</u>	Provide new covered link etc. between existing buildings Rebuild or substantially repair structure of existing covered link	Minor repairs, maintenance to existing covered link
	Add porch etc. to existing building	Minor repairs, maintenance to existing
	Rebuild or substantially repair structure of existing porch	
Floors Ground Floor	Structure and dpc in new building	Repair/replacement of small parts of an existing structure
	Structure and dpc - Replacement of all or substantial part of an existing structure to prevent imminent or correct actual major failure of the structure	Ŭ
	Screed and finish in new build, replacement of all/substantially all on existing floor - e.g. replacement of most carpets/ tiles in a room	Replacement and repair of screed and finishes/ Replacement of mats/ matwells. Maintenance e.g. revarnishing wooden floors.
<u>Upper Floor</u>	Structure - as ground floor Screed and Finish - as ground floor	As ground floor Repairs of finishes/ Replacement - as ground floor
Ceilings Top/ only storey	Suspension	Repair/ replacement incl. From water damage, & necessary decoration
	Membrane	
	Fixed	Repair/ replacement inc. from water damage
Lower storeys	Access panels Suspension	Repair/ replacement Repair/ replacement
	Membrane Fixed	Repair/ replacement
		150

<u>All</u>	Specialist removal/ replacement of damaged/ disturbed Asbestos based materials, planned or emergency	Inspection/ air testing Applying sealant coats to asbestos surfaces for protection
External walls <u>Masonry/</u> cladding	Structure Underpinning/ propping for new build External Finish on new build	Repairs Preventive measures e.g. tree removal Repair/replacement of small parts of an existing structure. e.g. repointing/ recladding a proportion of a wall
	External Finish on existing build where needed to prevent imminent or correct actual major failure of the structure. e.g. repointing/recladding work affecting most of a building /replacement build	where failure has occurred.
<u>Windows and</u> <u>Doors</u>	Framing - new build	Repair/ replacement of individual frames. Repainting frames
	Framing - structural replacement programme Glazing - new build Glazing Upgrading existing glazing	Repair/ replacement of individual windows. Repainting frames Replacing broken glass
	Ironmongery Improved security Jointing including mastic joints	Repair/ replacement, upgrading locks etc.
	Internal and external decorations to new build	Internal and external decoration to include cleaning down and preparation.
<u>Masonry</u> chimneys	Structure	
<u>_</u>	Jointing including expansion and mortar joints/ pointing/ DPC	Repair/ re-pointing
Internal walls		
<u>Solid</u>	Complete including various internal finishes, linings and decorations	Repairs and redecoration to internal plaster/ linings tiles, pin boards etc.
Partitions	Refurbishment and alterations Complete structure including linings, framing, glazing, decoration etc.	Minor alterations Repairs and redecoration.
<u>Doors &amp;</u> Screens	Refurbishment and alterations Framing/ Screens/ Doors to new buildings including glazing, ironmongery, jointing and internal	Minor alterations Internal maintenance and redecoration. Repair/ replacement of defective doors and screens
All	decorations Glazing to meet statutory Health & Safety requirements	Replacement of broken glass
Sanitary	a saloty requirements	

# Sanitary

Services		
<u>Lavatories</u>	In new buildings provision of all toilet fittings, waste plumbing and internal drainage. Large scale toilet refurbishment Provision of disabled facilities, and specialist facilities related to pupils with statements	Repair/ replacement of damaged sanitary ware, fittings, waste plumbing etc. Small areas of refurbishment Repair/ replacement of damaged fittings, waste plumbing etc.
<u>Kitchens</u>	Kitchens in new buildings, complete with fittings, equipment, waste plumbing and internal drainage. Internal finishes and decorations. General refurbishment Large and costly items of equipment	Maintain kitchen to requirements of LA Cleaning out drainage systems Redecoration Repairs Repairs/ replacement parts
Mechanical		
services <u>Heating/ hot</u> water	Complete heating and hot water systems to new projects, including fuel, storage, controls, distribution, flues etc.	General maintenance of all boiler house plant including replacement of defective parts. Regular cleaning. Energy saving projects
	Safe removal of old/ damaged asbestos boiler and pipework	Monitoring systems
	insulation, where risk to Health & Safety.	Health & safety issues
	Planned replacement of old boiler/ controls systems past the end of their useful life	Replacement of defective parts
	Emergency replacement of boiler plant/ systems	
Cold water	Provision of cold water services, storage tanks, distribution, boosters, hose reels etc. in major projects	Maintenance and repair/ replacement of defective parts such as servicing pipes. Annual servicing of cold water tanks.
<u>Gas</u>	Distribution on new and major refurbishment's, terminal units	Repairs, maintenance and gas safety All servicing
Ventilation	Mechanical ventilation/ air conditioning to major projects	Provision of local ventilation. Repair/ replacement of defective systems and units
<u>Other</u>	Swimming pool plant and its complete installation, including heat recovery systems	Repair/ replacement of parts to plant, pumps and controls. Water treatment equipment and all distribution pipework. Simple heat recovery systems. Solar heating plant and equipment.
Electrical		
services		Testing/ replacement of distribution
<u>General</u>	Main switchgear and distribution in major projects.	Testing/ replacement of distribution boards. The repair and maintenance of all switchgear and

<u>Power</u> Lighting	Replacement of obsolete and dangerous wiring systems, including distribution boards Control gear, distribution, fixed equipment, protection etc. Provision of luminaires and emergency	<ul> <li>interconnecting cables including that</li> <li>in temporary buildings.</li> <li>All testing, earthing and bonding to</li> <li>meet Health &amp; Safety. All servicing.</li> <li>All testing, repair and replacement</li> <li>of small items of equipment</li> <li>Replacement of luminaires, all</li> <li>testing, adjustments and</li> </ul>
<u>Other</u>	Lightning protection in new build Alarm systems, CCTV, lifts/ hoists etc., New installation of communication systems, radio/ TV, call, telephone, data transmission, IT etc. and provision in new build.	improvements to emergency Repair/ replacement Repair and maintenance Repair/ replacement/ maintenance, including all door access systems
External Works Pavings	Provision of new roads, car parks, paths, court, terraces, play pitches, steps and handrails, as part of major project, including	Maintenance and repair Car park and playground markings.
<u>Miscellaneous</u>	disabled access Provision of walls, fencing, gates and ancillary buildings as part of major project	Maintenance and repair of all perimeter/ boundary/ retaining walls, fencing and gates.
<u>Drainage</u>	Drains, soakaways, inspection chambers and sewage plant as part of new projects	Maintenance and repair of drains, gullies, grease traps and manholes between buildings and main sewers. Cleaning of the above and unblocking as necessary.
<u>Open air pools</u>	Structure, Hygiene/ safety in new build	Hygiene, cleaning, maintenance and repairs, including replacement parts. Simple energy saving systems.
Services distribution	Heating mains gas mains water mains electricity mains, renewal of any above.	Annual servicing

### PRINCIPLES OF BEST VALUE

This annex sets out in very brief form the basic principles of best value. The council expects Governing Bodies to use these principles:

1. This statement is intended to assist schools in considering the relevance of best value principles to the expenditure of funds from their delegated budget share. When submitting annual budget plans, schools are required to say how best value principles are being followed.

2. Best value is a statutory duty to deliver services to clear standards, covering both cost and quality, the most effective, economic and efficient means available. Legislation is to place a duty on local authorities to secure best value in respect of the way in which they exercise their functions. The new duty is not intended to apply to those functions which are exercised by the governing bodies of authority maintained schools. However, schools will be encouraged to adopt the best value performance management framework.

3. In relation to schools and expenditure from delegated budgets, the main features of best value can be summarised as a need for the governing body of a school to ensure:

a. the existence of a programme of performance review which will aim for continual improvement. Existing mechanisms such as school development plans and post-OFSTED inspection plans can be developed to satisfy the requirements for review. The reviews should include:

challenging how and why a service is provided (including consideration of alternative providers);

comparison of performance against other schools taking into account the views of parents and pupils;

mechanisms to consult stakeholders, especially parents and pupils;

embracing competition as a means of securing efficient and effective services;

b. the development of a framework of performance indicators and targets which will provide a clear practical expression of a school's performance, taking national requirements into account;

c. that the following are included in school development plans -

a summary of objectives and strategy for the future;

forward targets on an annual and longer term basis;

description of the means by which performance targets will be achieved;

a report on current performance

d. that internal and external audit takes place ensuring that performance information is scrutinised. Authority oversight of school finances provides external review.

4. The independent inspection and intervention elements of the best value framework will be the responsibility of other bodies and therefore not relevant to demonstration by a governing body of adherence to best value principles.

5. Comparisons and benchmarking are techniques that can assist in moving towards best value. It is recognised that each school is different. This should not prevent schools looking at the way in which their peers deliver services, deploy their resources and staff. Governors, Headteachers and staff have a duty to recognise and learn/share good practice and help drive out bad practice and waste.

6. Further guidance relating to Value for Money and Best Value can be found at <u>http://www.dfes.gov.uk/valueformoney/index.cfm?action=BestValue.Default</u>. Schools can also benchmark against other similar schools at <u>https://sfb.teachernet.gov.uk/login.aspx</u>.

# PAYMENT TO SCHOOLS PURCHASING / NOT PURCHASING THE COUNCIL'S PAYROLL SERVICE

There will be two different arrangements depending on whether the school has purchased the Council's payroll service or not.

### 1. For schools not purchasing the Council's Payroll Service

During the financial year the schedule of payments of school budget shares will be made in equal installments for each calendar month payable to each school on or before 13<sup>th</sup> of each month.

### 2. For Schools purchasing the Council's Payroll Service

During the current financial year the schedule of payments of school budget shares will be made in equal installments for each calendar month payable less amounts outstanding in respect of payroll costs.

# APPLICATIONS OF SCHEMES FOR FINANCING SCHOOLS TO THE COMMUNITY FACILITIES POWER

Schools, which choose to exercise the power conferred by s.27 (1) of the Education Act 2002 to provide community facilities will be subject to a range of controls. First, regulations made under s.28 (2), if made, can specify activities, which may not be undertaken at all under the main enabling power. Secondly, the school is obliged to consult its local authority and have regard to advice from the authority. Thirdly, the Secretary of State issues guidance to governing bodies about a range of issues connected with exercise of the power, and a school must have regard to that.

However, under s.28(1), the main limitations and restrictions on the power will be those contained in the maintaining local authority's scheme for financing schools made under section 48 of the School Standards and Framework Act 1998. Paragraph 2 of Schedule 3 to the Education Act 2002 extends the coverage of schemes to the powers of governing bodies to provide community facilities.

Schools are therefore subject to prohibitions, restrictions and limitations in the scheme for financing schools.

This section of the scheme does not extend to joint-use agreements; transfer of control agreements, or agreements between the Authority and schools to secure the provision of adult and community learning.

### LIST OF SCHOOLS WHICH THE AUTHORITY WILL BE MAINTAINING

DCSF	
No.	SCHOOL

DCSF No.	SCHOOL

PRIMARY	( SCHOOLS
2808	Allen Edwards Primary School
3307	Archbishop Sumner CE Primary School
2022	Ashmole Primary School
2897	Bonneville Primary School
3324	Christ Church Brixton C E School
3329	Christ Church Streatham C E School
2115	Clapham Manor School
5202	Corpus Christi Catholic Primary School
2783	Crown Lane Primary School
5207	Durand Primary School
2794	Elm Wood Primary School
2785	Fenstanton Primary School
2836	Glenbrook Primary School
2265	Granton Primary School
2292	Heathbrook Primary School
2295	Henry Cavendish Primary School
2901	Henry Fawcett Primary School
2868	Herbert Morrison Primary School
2898	Hillmead Primary School
2900	Hitherfield Primary School
3621	Holy Trinity C E Primary School
5205	Immanuel & St Andrew Primary School
2331	Jessop Primary School
2332	Johanna Primary School
3000	Jubilee Primary School
5209	Julians Primary School
2903	King's Avenue Primary School
2359	Kingswood Primary School
2371	Lark Hall Primary School
2905	Loughborough Primary School
3375	Macauley C E Primary School
3642	Orchard Primary School
2459	Paxton Primary School
2504	Richard Atkins Primary School
2899	Rosendale Primary School
5204	St Andrew's Catholic Primary School
3403	St Andrew's C E Primary School
5201	St Anne's Catholic Primary School
5203	St Bede's Catholic Infant School
5200	St Bernadette's Catholic Junior School
3641	St Helen's Catholic School
3457	St John The Divine C E Primary School
0.400	St John's (Angell Town) C E Primary
3466	School

3493	St Leonard's C E Primary School
3499	St Luke's C E Primary School
3502	St Mark's C E Primary School
	St Mary's Roman Catholic Primary
5208	School
3589	St Saviours C E Primary School
3596	St Stephen's C E Primary School
2902	Stockwell Primary School
2895	Streatham Wells Primary School
2575	Sudbourne Primary School
2578	Sunnyhill Primary School
2591	Telferscot Primary School
5206	The Reay Primary School
2617	Vauxhall Primary School
2626	Walnut Tree Walk Primary School
2657	Woodmansterne Primary School
2664	Wyvil Primary School

## NURSERY SCHOOLS

1043	Effra Nursery	
1049	Ethelred Nursery	
1058	Holmewood Nursery	
1055	Maytree Nursery	
1027	Triangle Nursery	

#### SECONDARY SCHOOLS 5403 Archbishop Tennison's CE 5402 Bishop Thomas Grant RC 4509 Charles Edward Brooke 5402 Dunraven 5400 La Retraite RC 4321 Lilian Baylis 5405 London Nautical 4223 Norwood 5404 St Martin-the-fields CE 4322 Stockwell Park 4731 The Elmgreen School

SPECIAL SCHOOLS		
7115	Elm Court	
7001	Lansdowne	
7194	The Livity	
7195	The Michael Tippett	
5950	Turney	